# Lyka Labs Limited

Corporate Office: Ground floor, Spencer Building, 30, Forjett Street, Grant Road (West), Mumbai - 400 036
• Phone: 6611 2200/290 Website: www.lykalabs.com • Email: enquiry@lykalabs.com

Healthcare Through Innovation

18th January 2024

BSE Limited Phiroze Jeejeebhoy Towers, Dalal Street, Mumbai- 400 001.

National Stock Exchange of India Limited Exchange Plaza, 5th Floor, Plot No. C/1, G. Block, Bandra Kurla Complex, Bandra (East), Mumbai - 400 051.

Script Code: 500259

Script Code: LYKALABS

Dear Sir/Madam,

Sub.: Notice of the meeting of the secured creditors to be held as per the Order of the Hon'ble National Company Law Tribunal.

In continuation to our earlier communication on 16th January 2024, we attached herewith, Notice of the meeting of the secured creditors of the Company to be held as per the Order of the Hon'ble National Company Law Tribunal, to be held on Tuesday, 20th February 2024, at 3 p.m. through Video Conferencing (VC)/Other Video Visual Means (OAVM).

The Notice of the meeting shall also be hosted on the website of the Company at www.alykalabs.com.

Kindly take note of the same.

Thanking You,

Yours faithfully,

For Lyka Labs Limited

Kishore P. Shah

Company Secretary & Compliance Officer

Encl.: A/a.



#### LYKA LABS LIMITED

[CIN: L24230GJ1976PLC008738]

Registered Office: 4801 / B & 4802 / A, GIDC Industrial Estate, Ankleshwar, Gujarat, 393 002.

Corporate Office: Ground Floor, Spencer Building, 30, Forjett Street, Grant Road (West), Mumbai-400 036.

Website: <a href="https://www.lykalabs.com">www.lykalabs.com</a>; Email: companysecretary@lykalabs.com

#### MEETING OF THE SECURED CREDITORS OF LYKA LABS LIMITED

(Convened pursuant to the order dated 8th day of January, 2024 passed by the Hon'ble National Company Law Tribunal, Bench at Ahmedabad)

#### **MEETING**

Day	Tuesday
Date	20th February 2024
Time	3:00 pm (IST)
Mode	Through Video Conferencing (VC) or Other Audio Visual Means (OAVM) in
	terms of the order dated 8th January, 2024 passed by the Hon'ble National
	Company Law Tribunal, Ahmedabad Bench.

# REMOTE E-VOTING PRIOR TO THE MEETING ("remote e-voting"):

Cut-off date for determining the	Friday, 30th June 2023
secured creditors entitled to	
vote	
Commencement of remote e-	9:00 am (IST), Friday, 16th February, 2024
voting period	
End of remote e-voting period	5:00 pm (IST), Monday, 19th February, 2024

# E-VOTING DURING THE MEETING ("e-voting"):

E-voting during the meeting would be available for those secured creditors who had not voted through remote e-voting. The e-voting would commence post the discussion pertaining to the business mentioned in the Notice is concluded and this facility would be available for 30 minutes thereafter.

# **INDEX**

Sr. No.	Contents	Page No.
1.	Notice for convening Meeting of Secured Creditors of Lyka Labs Limited, under the directions of the Hon'ble National Company Law Tribunal, Ahmedabad Bench (the "NCLT")	4 - 9
2.	Explanatory Statement under Sections 230, 232 read with Section 102 and other applicable provisions of the Companies Act, 2013 and Rule 6 of the Companies (Compromises, Arrangements and Amalgamations) Rules, 2016	10 - 27
3.	Annexure 1: Copy of Scheme of Amalgamation of Lyka Exports Limited (the "Transferor Company") with Lyka Labs Limited (the "Transferee Company") and their respective shareholders and creditors under the provisions of Sections 230 to 232 of the Companies Act, 2013 and other applicable provisions thereof and applicable rules thereunder.	28 – 52
4.	Annexure 2: Copy of the report of the Committee of Independent Directors of the Transferee Company, recommending the Scheme to the Board of the said Company.	53 - 55
5.	Annexure 3: Copy of the report of the Audit Committee of the Transferee Company recommending the Scheme to the Board of the said Company.	56 - 59
6.	Annexure 4: Copy of the Board Report of the Transferor Company, <i>inter-alia</i> , explaining the effect of the Scheme on each class of shareholders, KMPs, promoters and non-promoter shareholders, and employees.	60 - 63
7.	Annexure 5: Copy of the Board Report of the Transferee Company, <i>inter-alia</i> , explaining the effect of the Scheme on each class of shareholders, KMPs, promoters and non-promoter shareholders, and employees.	64 - 67
8.	Annexure 6: Copies of the Observation Letters of BSE Limited (the "BSE") and National Stock Exchange of India Limited (the "NSE"), dated August 02, 2023, granting their no objection to the Transferee Company for filing of the Scheme before the NCLT	68 - 73
9.	Annexure 7: Nil Complaint Report filed by the Transferee Company with the BSE and the NSE	74
10.	Annexure 8:  Details of ongoing adjudication & recovery proceedings, prosecution initiated and all other enforcement action taken, if any, against the Transferor Company, its Promoters and its Directors.	75

11.	Annexure 9:  Details of ongoing adjudication & recovery proceedings, prosecution initiated and all other enforcement action taken, if any, against the Transferee Company, its Promoters and its Directors.	76 - 81
12.	Annexure 10: Copy of Valuation Report on Share Entitlement Ratio obtained from Mr. Bhavesh M. Rathod, Registered Valuer - SFA having registration no. IBBI/RV/06/2019/10708.	82 - 134
13.	Annexure 11:  Copy of Fairness Opinion on Valuation Report obtained on Share Entitlement Ratio issued by Kunvarji Finstock Private Limited, SEBI registered Merchant Banking Registration Number - INM000012564	135 -149
14.	Annexure 12: Certificate on adequacy and accuracy of disclosure of information in Abridged Prospectus of Lyka Exports Limited and Abridged Prospectus as provided in Part E of Schedule VI of the SEBI (Issue of Capital and Disclosure Requirements) Regulations, 2018 including applicable information pertaining to Lyka Exports Limited	150 - 152
15.	Annexure 13: Pre-amalgamation shareholding pattern of the Transferor Company as on 30th September 2023	153 - 155
16.	Annexure 14: Pre-amalgamation and Post-amalgamation shareholding pattern of the Transferee Company as on 30th September 2023	153 - 155
17.	Annexure 15: Copy of the Audited financial statements of Lyka Labs Limited (the Transferee Company) as on 31st March 2023	154 - 276
18.	Annexure 16: Copy of the Audited financial statements of Lyka Export Limited (the Transferor Company) as on 31st March 2023	277 - 304
19.	Annexure 17: Copy of the Unaudited financial statements of Lyka Labs Limited (the Transferee Company) as on 30th June 2023	305- 321
20.	Annexure 18: Copy of the Unaudited financial statements of Lyka Export Limited (the Transferor Company) as on 30th June 2023	322 -334
21.	Annexure 19: Post Merger Balance Sheet of Lyka Labs Limited (the Transferee Company) as on 31st December 2022 based on unaudited financials	335

#### FORM NO. CAA 2

[Pursuant to Section 230 (3) of the Companies Act, 2013 and Rule 6 and 7 of the Companies (Compromises, Arrangements and Amalgamation) Rules, 2016]

# BEFORE THE HON'BLE NATIONAL COMPANY LAW TRIBUNAL AHMEDABAD BENCH

COMPANY APPLICATION NO. CA (CAA) NO.57/AHM/2023

IN THE MATTER OF THE COMPANIES ACT, 2013

**AND** 

IN THE MATTER OF SECTIONS 230 TO 232 AND OTHER APPLICABLE PROVISIONS OF THE COMPANIES ACT, 2013

**AND** 

# IN THE MATTER OF SCHEME OF AMALGAMATION OF LYKA EXPORTS LIMITED WITH LYKA LABS LIMITED AND THEIR RESPECTIVE SHAREHOLDERS AND CREDITORS

#### LYKA LABS LIMITED,

CIN: L24230GJ1976PLC008738

A company incorporated within the meaning of Section 2(20) of the Companies Act, 2013, having its Registered Office at 4801/B & 4802/A

G.I.D.C Industrial Estate, Ankleshwar, Gujarat 393 002.

...... Applicant 2/ Transferee Company

# NOTICE CONVENING MEETING OF THE SECURED CREDITORS OF LYKA LABS LIMITED

(being convened pursuant to the order dated 8th day of January, 2024 passed by the Hon'ble National Company Law Tribunal, Bench at Ahmedabad)

To,

The Secured Creditor(s) of Lyka Labs Limited ("Transferee Company" or "Applicant Company No. 2")

**NOTICE** is hereby given that the Hon'ble National Company Law Tribunal, Ahmedabad Bench, (the "**NCLT**"), by an order dated 8th January 2024, (the "**NCLT Order**"), has directed convening of a meeting of the secured creditors of Lyka Labs Limited (the "**Company**" / "**Transferee Company**") for the purpose of considering, and if thought fit, approving the Scheme of

Amalgamation between Lyka Exports Limited (the "Transferor Company") and the Transferee Company and their respective shareholders and creditors (hereinafter referred to as the "Scheme") pursuant to Sections 230 to 232 of the Companies Act, 2013 (the "Act") read with the Companies (Compromises, Arrangements and Amalgamation) Rules, 2016 (the "CAA Rules") and other applicable provisions of the Act and the CAA Rules.

In pursuance of the said NCLT Order and as directed therein, further notice is hereby given that a meeting of secured creditors of the Transferee Company will be held on Tuesday, 20th February, 2024 at 3:00 pm (IST) through video conferencing ("VC") or Other Audio Visual Means ("OAVM") (hereinafter referred to as the "Meeting"), and the secured creditors are hereby requested to attend the Meeting to transact the following business:

# To consider and if thought fit, approve with or without modification(s), to pass, the following resolution for approval of the Scheme by requisite majority:

"RESOLVED THAT pursuant to the provisions of Sections 230 to 232 and other applicable provisions, if any, of the Companies Act, 2013 (the "Act") read with Companies (Compromises, Arrangements and Amalgamations) Rules, 2016, the Securities and Exchange Board of India (Listing Obligations and Disclosure Requirements) Regulations, 2015, (the "SEBI Listing Regulations"), SEBI Master Circular No. SEBI/HO/CFD/POD-2/P/CIR/2023/93 dated June 20, 2023 (the "SEBI Master Circular") as amended from time to time, the Memorandum and Articles of Association of the Company, any other applicable provisions of any other law for the time being in force, the approval / no adverse remark in the Observation Letters issued by BSE Limited and National Stock Exchange of India Limited, both letters dated August 02, 2023, and subject to approval of National Company Law Tribunal, Ahmedabad Bench, (the "NCLT"), and subject to such conditions and modifications as may be prescribed or imposed by the NCLT or by any regulatory or other authorities, which may be agreed to by the Board of Directors of the Company (hereinafter referred to as the "Board", which term shall be deemed to mean and include one or more committee(s) constituted/to be constituted by the Board or any person(s) which the Board may nominate to exercise its powers including the powers conferred by this resolution), and subject to such approvals, consents, permissions and sanctions, as may be applicable and required, the Scheme of Amalgamation (the "Scheme") providing for amalgamation of Lyka Exports Limited (the "Transferor Company") into and with Lyka Labs Limited (the "Company" or "Transferee Company"), draft of which was circulated along with the Notice, be and is hereby approved.

RESOLVED FURTHER THAT the Board be and is hereby authorized to do all such acts, deeds, matters and things, as it may, in its absolute discretion, deem requisite, desirable, appropriate or necessary to give effect to the above resolution and effectively implement the Scheme and to take decision regarding accepting such modifications, amendments, limitations and/or conditions, if any, which may be required and/ or imposed by the NCLT while approving the Scheme or by any regulatory or other authorities; to do all acts as may be required for the purpose of resolving any questions or doubts or difficulties that may arise or meaning or interpretation of the Scheme or implementation thereof or in any matter whatsoever connected therewith, including passing of such accounting entries and/or making such adjustments in the books of accounts as may be considered necessary or any matter(s) as may be considered ancillary and/or incidental in giving effect to the Scheme."

The NCLT has appointed Dr. Deepti Mukesh to be the Chairperson for the Meeting and Ms.Hirva Dave, Advocate to be the Scrutinizer for the Meeting.

The Scheme shall be considered as approved by the secured creditors of Transferee Company if the resolution mentioned in the Notice has been approved by majority of persons representing three-fourth in value of the secured creditors by remote e-voting and by e-voting, taken together, in terms of the provisions of Sections 230 - 232 of the Act. Further, the Scheme once approved by the secured creditors as aforesaid, will be subject to the subsequent approval of the NCLT.

A copy each of the Notice including Scheme and other relevant documents under Section 230 of the Act can be obtained free of charge from the Registered Office of the Transferee Company at 4801/B & 4802/A G.I.D.C Industrial Estate, Ankleshwar, Gujarat-393 002 or can be downloaded from the Company's website under the link <a href="https://www.lykalabs.com">www.lykalabs.com</a>.

The Scrutiniser will, immediately after the conclusion of e-voting at the Meeting, first count the votes cast at the Meeting, thereafter unblock votes cast through remote e-voting in presence of two witnesses not in employment of the Company, a Scrutiniser's Report (of total votes cast in favour or against, invalid votes, if any) and submit the said report to the Chairperson of the Meeting. The Scrutinizer's decision on the validity of the votes cast shall be final.

The result of e-voting along with the Scrutiniser's Report, will be displayed on the website of the Transferee Company at <a href="www.lykalabs.com">www.lykalabs.com</a>; websites of the BSE at <a href="www.bseindia.com">www.bseindia.com</a> and the NSE at <a href="www.nseindia.com">www.nseindia.com</a>; and on the website of e-voting agency, National Securities Depositary Limited (the "NSDL") at <a href="www.evoting.nsdl.com">www.evoting.nsdl.com</a>. The result shall be reported to the NCLT by the Chairperson within 3 (Three) days of conclusion of Meeting, as per Rule 14 of the CAA Rules and as directed in the NCLT Order.

The copy of the Scheme along with the statement under Sections 230, 232 read with Section 102 and other applicable provisions of the Act read with Rule 6 of the CAA Rules, and the documents as stated in the index (collectively referred as "Annexures") are enclosed herewith. In terms of the NCLT Order, the Notice of this Meeting together with Annexures is being sent via email to those secured creditors of the Transferee Company whose names appear as on cut-off date i.e. Friday, 30th June 2023, and whose e-mail addresses are registered with the Transferee Company as on the said date. For the secured creditors who have not registered their e-mail address with the Transferee Company, the Notice of this Meeting, together with Annexures can be downloaded from the website of the Transferee Company. A copy of this Notice and the Annexures will also be hosted on the website of the Transferee Company at <a href="www.lykalabs.com">www.lykalabs.com</a>; websites of the BSE at <a href="www.lykalabs.com">www.lykalabs.com</a>; websites of the e-voting agency viz. the NSDL at <a href="www.nseindia.com">www.nseindia.com</a> and also on the website of the e-voting agency viz. the NSDL at <a href="www.nseindia.com">www.nseindia.com</a>.

For **Lyka Labs Limited**Sd/-**Kishore P. Shah**Company Secretary & Compliance Officer

Mumbai; 16th January 2024

#### **NOTES:**

- 1. In accordance with the NCLT Order and pursuant to the General Circular No. 14/2020 dated April 8, 2020, General Circular No. 17/2020 dated April 13, 2020, General Circular No. 22/2020 dated June 15, 2020, General Circular No. 33/2020 dated September 28, 2020, General Circular No. 39/2020 dated December 31, 2020, General Circular No. 10/2021 dated June 23, 2021, General Circular No. 3/2022 dated May 05, 2022, General Circular No. 11/2022 dated December 28, 2022 and General Circular No. 09/2023 dated September 25, 2023 issued by the Ministry of Corporate Affairs, Government of India (collectively referred to as the 'MCA Circulars'), the Transferee Company is allowed to hold the Meeting through VC / OAVM, without the physical presence of secured creditors at a common venue. Hence, in compliance with the directions contained in the NCLT Order, applicable provisions of the Act and the CAA Rules made thereunder, read with the MCA Circulars, the Meeting is being held through VC / OAVM. The deemed venue for the Meeting shall be the Registered Office of the Transferee Company.
- 2. Considering that the Meeting is being held through VC / OAVM as per the NCLT Order, and in compliance with the MCA Circulars, without the requirement of physical presence of the secured creditors, the facility of appointment of proxies will not be available for the said Meeting.
  - The secured creditors can join the Meeting in the VC/OAVM mode between 15 minutes before and 15 minutes after the scheduled time of the commencement of the Meeting by following the procedure mentioned in the Notice
- 3. Participation of the secured creditors through VC / OAVM will be reckoned for the purpose of requisite quorum for the Meeting, as per the NCLT Order. Further, in terms of the NCLT Order, the quorum for the Meeting shall be 1 secured creditor. As per the NCLT order, in case the quorum is not present at the meeting, then the meeting shall be adjourned by half an hour, and thereafter the person(s) present and voting shall be deemed to constitute the quorum.
- 4. The Company is providing facility of remote e-Voting to its secured creditors(s) in respect of the business to be transacted at the Meeting. For this purpose, the Company has entered into an agreement with the NSDL for facilitating voting through electronic means, as the authorized agency. The facility of casting votes by a secured creditors using remote e-Voting system as well as venue e-Voting on the date of the Meeting will be provided by NSDL.
- 5. The NCLT through order dated 8th January, 2024 has appointed Ms. Hirva Dave, Advocate as a scrutinizer (the 'Scrutinizer') to scrutinize the voting and e-Voting process in a fair and transparent manner.

The Scrutiniser will immediately after the conclusion of e-Voting at the Meeting, first count the votes cast at the Meeting, thereafter unblock votes cast through remote e-Voting in presence of two witnesses not in employment of the Company, a Scrutiniser's Report (of total votes cast in favour or against, invalid votes, if any) and submit the said report to the Chairperson of the Meeting. The Scrutiniser will also submit a separate report with regard to the result of the remote e-Voting and e-Voting during the Meeting in respect of the Secured Creditors. The Scrutinizer's decision on the validity of the votes cast shall be final.

The result of voting declared along with scrutiniser's report will be available on the website of the Company at <a href="www.lykalabs.com">www.lykalabs.com</a> and on the NSDL website at <a href="www.evoting.nsdl.com">www.evoting.nsdl.com</a> and the same shall also be simultaneously communicated to the BSE and the NSE with in 2 working days from the conclusion of meeting.

- 6. The secured creditor(s) who would like to express their views/ask questions during the meeting may register themselves as a speaker by sending their request in advance at least 10 days prior to meeting mentioning their name, folio number, email id, mobile number at <a href="mailto:companysecretary@lykalabs.com">companysecretary@lykalabs.com</a>. The secured creditors who do not wish to speak during the Meeting but have queries may send their queries in advance 10 days prior to meeting mentioning their name, folio number, email id, mobile number at <a href="mailto:companysecretary@lykalabs.com">companysecretary@lykalabs.com</a>. These queries will be replied by the Company suitably by email.
- 7. An Explanatory Statement to be annexed to the Notice in pursuance of Section 102 of the Act ant the Rules made thereunder, setting out the material facts in respect of the businesses set out in the Notice, is annexed hereto and forms part of this Notice.
- 8. The Notice of Meeting will be published through advertisement in newspapers of "Financial Express" in English language and in "Janadesh" in Gujarati language.

# INSTRUCTIONS TO THE SECURED CREDITORS FOR REMOTE E-VOTING ARE AS UNDER:

The secured creditors shall have the facility and option of voting on the resolution for approval of the Scheme by casting their votes (a) through e-Voting system available at the Meeting to be held through VC / OAVM or (b) by remote e-Voting during the period as stated below:

Remote e-Voting period					
Commencement of remote e-Voting 9:00 am (IST), Friday, 16th February, 2024					
period					
End of remote e-Voting period	5:00 pm (IST), Monday, 19th February, 2024				

If any secured creditors opts for remote e-Voting, he/she will nevertheless be entitled to attend and participate in discussion at the Meeting, but not to vote again during the Meeting through VC / OAVM. Once the vote on a resolution is cast by the creditors through remote e-Voting, then, such creditors shall not be allowed to change his/her vote so cast subsequently or cast the vote again at the Meeting. The voting rights of secured creditors shall be in proportion to their debt due by the Company as on the cut-off date on Friday, 30th June 2023.

#### **Instructions for secured creditors:**

- 1. Visit the e-Voting website of NSDL. Open web browser by typing the following URL: <a href="https://www.evoting.nsdl.com/">https://www.evoting.nsdl.com/</a> either on a Personal Computer or on a mobile.
- 2. Once the home page of e-Voting system is launched, click on the icon "Login" which is available under 'Shareholder / Member' section.
- 3. A new screen will open. You will have to enter your User ID, your Password and a Verification Code as shown on the screen.
- 4. Your Login id and password details casting your vote electronically and for attending the Meeting of Creditors through VC/ OAVM are attached in the pdf file enclosed herewith. Please note that the password to open the pdf file is the unique id mentioned above or the first time the system will ask to reset your password
- 5. After entering your password, tick on Agree to "Terms and Conditions" by selecting on the check box.
- 6. Now, you will have to click on "Login" button.

- 7. After you click on the "Login" button, Home page of e-Voting will open.
- 8. You will be able to see the EVEN no. of the company.
- 9. Click on "EVEN" of company to cast your vote.
- 10. Now you are ready for e-Voting as the Voting page opens.
- 11. Cast your vote by selecting appropriate options i.e. assent or dissent, and click on "Submit" and also "Confirm" when prompted.
- 12. Upon confirmation, the message "Vote cast successfully" will be displayed.
- 13. You can also take the printout of the votes cast by you by clicking on the print option on the confirmation page.
- 14. Once you confirm your vote on the resolution, you will not be allowed to modify your vote
- 15. If you face any problems/experience any difficulty or If you forgot your password please feel free to contact at 022 4886 7000 and 022 2499 7000 or contact on email id <a href="mailto:evoting@nsdl.co.in.">evoting@nsdl.co.in.</a>

# The instructions for Secured Creditors for e-voting on the day of the Secured Creditors Meeting are as under:

- 1) The procedure for e-Voting on the day of the Secured Creditor Meeting is same as the instructions mentioned above for remote e-voting.
- 2) Only those Creditors, who will be present in the Secured Creditors meeting through VC/ OAVM facility and have not casted their vote on the Resolution through remote e-Voting and are otherwise not barred from doing so, shall be eligible to vote through e-Voting system in the Secured Creditors Meeting.

# Instructions for Secured Creditors for attending the Secured Creditors Meeting through VC/OAVM are as under:

Secured Creditors will be provided with a facility to attend the Secured Creditors Meeting through VC/OAVM through the NSDL e-Voting system. Secured Creditors may access the same at <a href="https://www.evoting.nsdl.com">https://www.evoting.nsdl.com</a> under shareholder / member login by using the remote e-voting credentials. The link for VC/OAVM will be available in shareholder / member login where the EVEN of Company will be displayed.

# BEFORE THE HON'BLE NATIONAL COMPANY LAW TRIBUNAL AHMEDABAD BENCH

#### COMPANY APPLICATION NO. CA (CAA) NO.57/AHM/2023

IN THE MATTER OF THE COMPANIES ACT, 2013

AND

IN THE MATTER OF SECTIONS 230 TO 232 AND OTHER APPLICABLE PROVISIONS OF THE COMPANIES ACT, 2013

**AND** 

IN THE MATTER OF SCHEME OF AMALGAMATION OF LYKA EXPORTS LIMITED
WITH LYKA LABS LIMITED AND THEIR
RESPECTIVE SHAREHOLDERS AND CREDITORS

#### LYKA LABS LIMITED,

CIN: L24230GJ1976PLC008738

A company incorporated within the meaning of Section 2(20) under the Companies Act, 2013, having its Registered Office at 4801/B & 4802/A

G.I.D.C Industrial Estate, Ankleshwar, Gujarat 393 002.

...... Applicant 2/ Transferee Company

EXPLANATORY STATEMENT UNDER SECTIONS 230, 232 READ WITH SECTION 102 AND OTHER APPLICABLE PROVISIONS OF THE COMPANIES ACT, 2013 (THE "ACT") AND RULE 6 OF THE COMPANIES (COMPROMISES, ARRANGEMENTS AND AMALGAMATIONS) RULES, 2016 (THE "CAA RULES")

1. Pursuant to the order dated 8th January, 2024 passed by the Hon'ble National Company Law Tribunal, Ahmedabad Bench (hereinafter referred to as the "NCLT"), in Company Application CA (CAA) NO.57/AHM/2023 (hereinafter referred to as the "NCLT Order"), a meeting of the secured creditors of Lyka Labs Limited (the "Company" / "Transferee Company") is being convened through Video Conference ("VC") or other audio visual means ("OAVM"), on Tuesday, 20th February, 2024 at 3:00 p.m. (IST), for the purpose of considering, and if thought fit, approving the Scheme of Amalgamation between Lyka Exports Limited ("Transferor Company") and the Transferee Company and their respective shareholders and creditors ("Scheme") under Sections 230 to 232 and other applicable provisions of the Companies Act, 2013 ("Companies Act"), read with the Companies (Compromises, Arrangements And Amalgamations) Rules, 2016.

A copy of the Scheme is attached herewith and marked as **Annexure 1**.

Capitalised terms not defined herein and used in the Notice and this annexed Explanatory Statement shall have the same meaning as ascribed to them in the Scheme.

# 2. Background of the Transferor Company and Transferee Company

# 2.1. Description of the Transferor Company:

- i. Lyka Exports Limited, Transferor Company (having CIN: U51100GJ1992PLC023975 and PAN: AAACL0638A) is an unlisted public limited company incorporated within the meaning of Section 2(20) under the Companies Act, 2013.
- ii. The Registered Office of the Transferor Company is presently situated at Plot No C/4/10/B/2nd Floor Adarsh Industrial Complex, Opp: S B I Ankleshwar, Bharuch 393 002.
- iii. The relevant email address for the Transferor Company is <a href="mailto:companysecretary@lykalabs.com">companysecretary@lykalabs.com</a>.
- iv. The main object of the Transferor Company are set out in the Memorandum of Association. The same are reproduced as under:
  - 1. To carry on business as buyers, sellers, imports, exports, distributors, stockists, and dealers of all kinds of fabrics, textiles, including decorative and machine-made readymade garments, carpets, durries, mats, rugs, namdas, blankets, shawls, tweeds, linens, flannels beds spreads, quites, scarfs, belts, tapestry and all other articles of silk, cotton, woollen and worsted materials and all sorts of apparels, dressing materials, mixed blended products, nylon, polyester, fibre yarn, hosiery and mixed fabrics, natural silk fabrics and garments and Engineering goods machine tools, hand tools, small tools, metals, alloys, iron pipe fittings, nuts and bolts, bicycles and accessories, automobile parts, steel and stainless and iron products, ores and scraps, metallurgical residues, hides, skins, leather goods, furs, bristles, tobacco (raw and manufactured) hemp, seeds, oils, and cakes, vanaspati, textile, fibre and waste coir and jute and products thereof, wood and timber, bones crushed and uncrushed industrial diamonds, coal and charcoal blue, gums and resins, ivory shellac, manures, pulp or wood, rags, rubber, tanning substances, wax, quartz, crystal, chemicals and chemical preparations, plastic and linoleum articles, glass ware, handicrafts, handloom, toys, liquid gold, precious tones, ornaments jewelleries, pearls, drugs and medicines, soaps, paints, instruments, apparatus and appliances, machinery and mill work and parts thereof, paper and stationery, sport goods, druggets, in dressing materials, cosmetics, wigs, belting, cinematograph films exposed, gramophone records, rubber plastic goods, staron, umbrellas, crown corks, battier, surgical and musical instruments, marble hardware items, traditional calendars, all kinds of books and manuscripts electric and electronic products of all kinds, sanitary-ware and fittings, woollen textiles, natural fibre products, cellulose and cellulosic products/ mixed blended products, fish and fish products, fodder bran, fruits, nuts, cashewnuts, kernels, grains, pulses, flour, confectionery, provisions, alcohol beverages, perfumed spirits, spices and tea, coffee, sugar and molasses, vegetable and vegetable products, processed foods and packed food products.

v. The authorised, issued, subscribed and paid-up share capital of the Transferor Company, as on date of meeting of Board of Directors held for approval of the Scheme i.e., on August 05, 2022, was as under:

Particulars	Amount (in Rs.)
Authorized Share Capital:	
90,00,000 Equity Shares of Rs.10/- each	9,00,00,000
Total	9,00,00,000
Issued, Subscribed and Paid-up Share Capital:	
73,95,424 Equity Shares of Rs.10/- each	7,39,54,240
Total	7,39,54,240

After approval of the proposed Scheme by the Board of Directors and until the issuance of notice of this meeting, there has been no change in the Authorized, Issued, Subscribed and Paid-up Equity Share Capital of the Transferor Company.

# vi. Details of the promoters / promoters group:

As on the date of issuance of the Notice of this Meeting, the following are the promoters / promoters group of Transferor Company:

Sr.	Name	Address	
No.			
Pron	noters		
1.	Kunal Narendra Gandhi	3-C Ridge Apts, Ridge Road, Malabar Hill, Mumbai-400006.	
2.	Nehal Narendra Gandhi	3-C Ridge Apts, Ridge Road, Malabar Hill, Mumbai-400006.	
3.	L <b>ate</b> Narendra Ishwarlal Gandhi	3-C Ridge Apts, Ridge Road, Malabar Hill, Mumbai-400006.	
Pron	Promoter Group		
4.	Enai Trading & Investment Pvt Ltd	6, Ground Floor, Plot-79, Himalaya House, Ramabai Ambedkar Marg, Crawford Market, Fort, Mumbai-400001.	
5.	Lyka Labs Limited	4801 / B & 4802 / A, GIDC Industrial Estate, Ankleshwar-393002, Gujarat.	

#### vii. **Details of the directors:**

As on the date of issuance of the Notice of this Meeting, the following are the directors of Transferor Company:

Sr.	Name	DIN	Designation	Address		
No.			and Category			
1.	Yogesh	06396150	Chairman	A 403, Madl	nav Kunj,	M.G Road,
	Babulal			Kandivali	West,	Mumbai-
	Shah			400067.		

	2.	Narendra	09719860	Director	503, Hari Om Co-op Hsg Soc	
		Chimanlal			Ltd, Sleater Road, New	
		Rathod			Chikhalwadi, Mumbai-400007.	
Ī	3.	Dhara	07530998	Director	32, Jansukh Apartment,	
		Pratik Shah			Kasturba Road, Kandivali West,	
					Mumbai-400067.	

viii. Details of shareholding of directors and key managerial personnel (or their relatives) of Transferor Company as held in Transferor Company and Transferee Company as on date of this notice:

Sr.	Name	Designation and	<b>Equity shares</b>	<b>Equity</b> shares
No.		Category	held in	held in
			Transferor	Transferee
			Company	Company
1.	Mr. Yogesh Babulal	Chairman	160	1,050
	Shah			
2.	Ms. Dhara Pratik	Independent	-	1
	Shah	Director		
3.	Mr. Narendra	Director	-	400
	Chimanlal Rathod			
4.	Ms. Geeta Yogesh	Relatives	100	100
	Shah			
5.	Mr. Hetal Narendra	Relatives	-	1,313
	Rathod			

ix. Details of change of name, registered office and objects of the Transferor Company in the last five years: Not Applicable

# 2.2. Description of the Transferee Company:

- x. Lyka Labs Limited, Transferee Company (having CIN: L24230GJ1976PLC008738 and PAN: AAACL0820G) is a listed public limited company within the meaning of Section 2(20) under the Company Act, 1956. The Transferee Company's equity shares are listed on the BSE and the NSE.
- xi. The Registered Office of the Transferee Company is presently situated at 4801/B & 4802/A, G.I.D.C. Industrial Estate, Ankleshwar 393 002.
- xii. The relevant email address for the Transferee Company is <a href="mailto:companysecretary@lykalabs.com">companysecretary@lykalabs.com</a> .
- xiii. The main object of the Transferee Company are set out in the Memorandum of Association. The same are reproduced as under:
  - 1. To purchase associate with or otherwise acquire the running business as a whole with all the assets including all attendant rights and benefits thereof used and exploited by and in the name of Messers. Lyka Laboratories also known as "LYKA LABS" as a going concern together with the benefit of Tenancy Rights of the said firm's business premises,

- goodwill, plant, machinery, stock-in-trade, trademarks, trade names, patents designs, import and export quotas, entitlements and licences, and allocations of any nature whatsoever in connection with the said business.
- 2. To carry on the business of wholesale and retail pharmaceutical chemists and druggists and of the dispensing of medicines.
- 3. To carry on the business of manufacturing, wholesale and retail chemists and manufacturers and refiners of and dealers (whether by wholesale or retail) in all kinds of drugs, chemicals, acids, salts, alkalis, antibiotics, pharmaceutical, medicinal and chemical preparations.
- 4. To carry on all or any of the business of manufacturers, buyers, sellers, and distributing agents of and dealers in all kinds of patent, pharmaceutical, medicinal and medicated preparations, patent medicines, drugs and pharmaceutical, medicinal, preparation, chemists, druggists and chemical manufacturers.
- 5. To import, export and sell patent medicines, pharmaceutical products, chemicals, surgical and medical instruments, apparatus and appliances.
- 6. To purchase and sell as agents, patent medicines, pharmaceutical products, chemicals, surgical and medical instruments, apparatus and appliances.
  - 6A. To carry on business as buyers, sellers, importers, exporters, distributors, stockists and dealers of all kinds of articles, things and goods, fabrics, textiles, including decorative and machine made readymade garments, carpets, mats, rugs, blankets, shawls, tweeds, linens, flannels, bedspreads, quilts, scarf's, belts and all other articles of silk, cotton, woollen and worsted materials and all sorts of apparels, dressing materials, mixed blended products, nylon, polyester, fabric yarn, hosiery and mixed fabrics, natural silk fabrics and garments and engineering goods, building materials cement machine tools, hand tools, small tools, metals, alloys, iron pipe fittings, nuts and bolts, bicycle and accessories, automobile parts, steel and stainless and iron products ores and scrape metallurgical residues, hides, skins, leather goods, furs, bristles, tobacco (raw and manufactured), hemp, seeds, oil and cakes, vanaspati, and waste coir and jute and products thereof, wood and timber, bones crushed and uncrushed industrial diamonds, coal and charcoal, flue gums and resins, ivory, shellac, manures, pulp or woods, rage, rubber, tanning substances, wax, quarts, crystal, plastic and linoleum articles, glassware, handicrafts, handloom, toys, precious stones, ornaments, jewelleries, pearls, soaps paints, instruments, apparatus and appliances, machine and mill work and parts thereof, paper and stationery, sports goods, cosmetics, wigs, belting, cinematograph films exposed, gramophone records, rubber, plastic goods, starch, umbrellas, cork, batteries, musical instruments, marble, hardware items, traditional calendars, all kinds of books, and manuscripts, electric and electronic cellulosic products, mixed blended products, fish and fish products, fodder bran, fruits, nuts, cashew nuts, kernels, grains, pulses, flour, confectionery, provisions, alcohol, beverages, perfumes, spirits, spices, tea, coffee, sugar and molasses, vegetables and vegetable products, processed foods and packed food products.

xiv. The authorised, issued, subscribed and paid-up share capital of the Transferee Company, as on date of meeting of Board of Directors held for approval of the Scheme i.e., on August 08, 2022, was as under:

Particulars	Amount (in Rs.)
Authorized Share Capital:	
4,80,00,000 Equity Shares of Rs.10/- each	48,00,00,000
2,00,000 Redeemable Preference Shares of Rs.100/- each	2,00,00,000
Total	50,00,00,000

Issued, Subscribed and Paid-up Share Capital:	
2,86,90,000 Equity Shares of Rs.10/- each	28,69,00,000
1,08,570 Redeemable Preference Shares of Rs.100/- each	1,08,57,000
Total	29,77,57,000

After approval of the proposed Scheme by the Board of Directors and until the issuance of notice of this meeting, there has been no change in the authorized capital of the Transferee Company.

However, after approval of the proposed Scheme by the Board of Directors, the Transferee Company has allotted 44,00,000 Equity Shares of face value of Rs.10/each fully paid. Consequently, the paid-up equity share capital of the Transferee Company has increased from Rs.28,69,00,000/- to Rs.33,09,00,000/-

Accordingly, the Issued, Subscribed and Paid-up Share Capital of the Company as on June 30, 2023 is as under:

Particulars	Amount (in Rs.)
Authorized Share Capital:	
4,80,00,000 Equity Shares of Rs.10/- each	48,00,00,000
2,00,000 Redeemable Preference Shares of Rs.100/- each	2,00,00,000
Total	50,00,00,000
Issued, Subscribed and Paid-up Share Capital:	
3,30,90,000 Equity Shares of Rs.10/- each	33,09,00,000
1,08,570 Redeemable Preference Shares of Rs.100/- each	1,08,57,000
Total	34,17,57,000

# xv. Details of the promoters / promoters group:

As on the date of issuance of the Notice of this Meeting, the following are the promoters/ promoters group of Transferee Company:

Sr.	Name	Address	
No.			
Pron	noter		
1	Kunal Narendra Gandhi	3-C Ridge Apts, Ridge Road Malabar Hill,	
		Mumbai-400006, Maharashtra, India	
2	Nehal Narendra Gandhi	3-C Ridge Apts, Ridge Road Malabar Hill,	
		Mumbai-400006, Maharashtra, India	
3	Bhawna Godha	1701/02, Oberoi Sky Heights, Lokhandwala	
		Complex, Andheri West, Mumbai-400053,	
		Maharashtra, India	
4	Neetu Godha	1701/02, Oberoi Sky Heights, Lokhandwala	
		Complex, Andheri West, Mumbai-400053,	
		Maharashtra, India	
5	Usha Premchand Godha	1701/02, Oberoi Sky Heights, Lokhandwala	
		Complex, Andheri West, Mumbai-400053,	
		Maharashtra, India	

6	Premchand Godha	1701/02, Oberoi Sky Heights, Lokhandwala		
		Complex, Andheri West, Mumbai-400053,		
		Maharashtra, India		
7	Pranay Godha	1701/02, Oberoi Sky Heights, Lokhandwala		
		Complex, Andheri West, Mumbai-400053,		
		Maharashtra, India		
Pron	noter Group			
8	Lyka Generics Limited	6, Ground Floor, Plot-79, Himalaya House,		
		Ramabai Ambedkar Marg, Crawford		
		Market, Fort, Mumbai-400001,		
		Maharashtra, India		
9	Ipca Laboratories Limited	48, Kandivli Industrial Estate, Kandivli(w),		
		Mumbai-400067, Maharashtra, India.		
10	Enai Trading & Investment	6, Ground Floor, Plot-79, Himalaya House,		
	Private Limited	Ramabai Ambedkar Marg, Crawford		
		Market, Fort, Mumbai-400001,		
		Maharashtra, India.		

# xvi. **Details of the directors:**

As on the date of issuance of the Notice of this Meeting, the following are the directors of Transferee Company:

Sr.	Name	DIN	Designation	Address
No.			and Category	
1.	Babulal Jain	00016573	Chairman,	B-601, Water Ford, C. D.
			Independent	Barfiwala Road (Juhu Lane),
			Director	Andheri West, Mumbai-
				400058, Maharashtra, India
2.	Prashant	00012759	Director	1701/02, Oberoi Sky
	Premchand			Heights, Lokhandwala
	Godha			Complex, Andheri West,
				Mumbai-400053.
3.	Kunal	01516156	Managing	3-C Ridge Apts, Ridge Road
	Narendra		Director &	Malabar Hill, Mumbai-
	Gandhi		CEO	400006.
4.	Yogesh	06396150	Executive	A 403, Madhav Kunj, M.G
	Babulal Shah		Director &	Road, Kandivali West,
			CFO	Mumbai-400067.
5.	Shashil Philip	09667654	Director	Flat No. 402, Mangal Kripa
	Mendonsa			Society, Unnat Nagar-2,
				Goregaon West,
				Mumbai-400 104.
6.	Dhara Pratik	07530998	Independent	32, Jansukh Apartment,
	Shah		Director	Kasturba Road, Kandivali
				West, Mumbai 400067.

xvii. Details of shareholding of directors and key managerial personnel (or their relatives) of Transferee Company as held in Transferor Company and Transferee Company as on date of this notice:

Sr.	Name	Designation and	<b>Equity shares</b>	<b>Equity</b> shares
No.		Category	held in	held in
			Transferor	Transferee
			Company	Company
1.	Mr. Kunal Narendra	Managing	4,81,140	24,25,000
	Gandhi	Director & CEO		
2.	Ms. Dhara Pratik	Director	-	1
	Shah			
3.	Mr. Yogesh Babulal	Executive	160	1,050
	Shah	Director & CFO		
4.	Ms. Nehal N Gandhi	Relatives	4,45,900	23,30,000
5.	Late Narendra I.	Relative	8,640	-
	Gandhi			
6.	Ms. Alisha Kunal	Relative	-	20,000
	Gandhi			
7.	Ms. Geeta Yogesh	Relative	100	100
	Shah			
8.	Mr. Premchand	Relative	-	10,900
	Godha			
9.	Ms. Usha Premchand	Relative	-	10,686
	Godha			
10.	Mr. Pranay Godha	Relative	-	3,00,000
11.	Ms. Bhawna Godha	Relative	-	6,000
12.	Ms. Neetu Godha	Relative	-	10,000

xviii. Details of change of name, registered office and objects of the Transferee Company in the last five years: Not Applicable

# 3. Salient features of the Scheme:

The members of the Company are requested to read the entire text of the Scheme (as annexed hereto) to get fully acquainted with the provision thereof. The salient features of the Scheme are, *inter alia*, as under:

i. The Scheme seeks to amalgamate Transferor Company into and with Transferee Company and dissolution without winding up of the Transferor Company pursuant thereto, in terms of the provisions of Sections 230 to Section 232 of the Act and other applicable provisions of the Act. Upon the Scheme becoming effective, and with effect from the Appointed Date (as defined in the Scheme), the Transferor Company will get amalgamated into and with the Transferee Company and all its assets, liabilities, contracts, employees, licenses, records, approvals etc. being integral parts of the Transferor Company shall stand transferred to and vest in or shall be deemed to have been transferred to and vested in the Transferee Company, as a going concern, without any further act, instrument or deed, together with all its properties, assets, liabilities,

- rights, benefits and interest therein, subject to the provisions of the Scheme, in accordance with Sections 230 to Section 232 of the Act, the Income-Tax Act, 1961 and the Applicable Laws (as defined in the Scheme) if any, in accordance with the provisions contained herein.
- ii. Upon the Scheme coming into effect, the authorized share capital of the Transferor Company shall be added to that of the Transferee Company and in the Memorandum of Association and Articles of Association it shall be automatically stand enhanced without any further act, instrument or deed on the part of the Transferee Company. The Memorandum of Association and Articles of Association of the Transferee Company (relating to the authorized share capital) shall, without any further act, instrument or deed, be and stand altered, modified and amended, and the consent of the shareholders to the Scheme shall be deemed to be sufficient for the purposes of effecting this amendment, and no further resolution(s) under Sections 13, 14, 61 and 64 of the Act or any other applicable provisions therein, would be required to be separately passed. For this purpose, the filing fees and stamp duty already paid by the Transferor Company on the authorized share capital shall be utilized and applied to the increased share capital of the Transferee Company, and shall be deemed to have been so paid by the Transferee Company on such combined authorized share capital.
- iii. The Transferee Company, subject to the approval of the SEBI, shall issue and allot as per swap ratio based on the valuation report approved by the Merchant Banker to all the equity shareholders of the Transferor Company (other than the Transferee) whose names are registered in the Register of Members of the Transferor Company on the Record Date (as defined in the Scheme) or his/her/its legal heirs, executors or administrators or, as the case may be, successors, equity shares of Rs.10 each, credited as fully paid up of the Transferee Company in the ratio of 23 equity shares of the face value of Rs.10 each of the Transferee Company for every 100 equity shares of the face value of Rs.10 each credited as fully paid-up held on the Record Date by such equity shareholders or their respective legal heirs, executors or administrators or, as the case may be, successors in the Transferor Company with rights attached thereto as mentioned in this Scheme.
- iv. The Transferor Company is a subsidiary of the Transferee Company with 72.8% of its shareholding held by the Transferee Company.
- v. The investment held by the Transferee Company in the share capital of Transferor Company shall stand cancelled on and from the Appointed Date. On the coming into effect of this Scheme, the Transferor Company shall stand dissolved without winding-up, and the Board of Directors and any committees thereof of the Transferor Company shall without any further act, instrument or deed be and stand dissolved.
- vi. Amongst other accounting treatment, the Scheme contemplates that the difference between the value of respective investments carried in the books of the Transferee Company and the "Net Book Value" of the assets of the respective Transferor Company, shall be treated as goodwill or capital reserve as the case may be, in the books of the Transferee Company, and dealt with in accordance with Ind AS 103 Business Combinations.

#### 4. Rationale and benefits of the Scheme:

The Transferee Company is holding stake directly in the Transferor Company and as the Transferor Company and Transferee Company's business activities are similar and complement each other, and to achieve *inter-alia* economies of scale and efficiency, the amalgamation of the Transferor Company is being undertaken. The amalgamation of the Transferor Company with the Transferee Company would *inter alia* have the following benefits:

- (a) Greater integration and greater financial strength and flexibility for the amalgamated entity, which would result in maximising overall shareholder value, and will improve the competitive position of the combined entity.
- (b) Greater efficiency in cash management of the amalgamated entity, and unfettered access to cash flow generated by the combined business which can be deployed more efficiently to fund organic and inorganic growth opportunities, to maximize shareholder value.
- (c) Improved organizational capability and leadership, arising from the pooling of human capital who have the diverse skills, talent and vast experience to compete successfully in an increasingly competitive industry.
- (d) Greater access by the amalgamated company to different market segments in the conduct of its business.
- (e) Cost savings are expected to flow from more focused operational efforts, rationalization, standardisation and simplification of business processes, and the elimination of duplication, and rationalization of administrative expenses.
- (f) Achieving economies of scale.

In view of the aforesaid, the Board of Directors of the Transferor Company and the Transferee Company have considered and proposed the amalgamation of the entire undertaking and business of the Transferor Company with the Transferee Company in order to benefit the stakeholders of both the companies. Accordingly, the Board of Directors of the Transferor Company and the Transferee Company have formulated this Scheme of Amalgamation for the transfer and vesting of the entire undertaking and business of the Transferor Company with and into the Transferee Company pursuant to the provisions of Section 230 to Section 232 and other relevant provisions of the Act.

# 5. Relationship amongst the companies who are parties to the Scheme:

The Transferor Company is a subsidiary of the Transferee Company with 72.8% of its shareholding held by the Transferee Company.

#### 6. Details of approvals and intimations in relation to the Scheme:

i. Pursuant to the SEBI Circulars read with Regulation 37 of the SEBI Listing Regulations, the Transferee Company had filed necessary applications before the BSE and the NSE seeking their no-objection to the Scheme. The Transferee Company has received the observation letter from the BSE and the NSE, both letters dated August 02, 2023 (the 'Observation Letters') conveying their no-objection to the Scheme. Copy of the aforesaid Observation Letters are enclosed herewith.

- ii. The Scheme along with related documents was hosted on the website of the Transferee Company, the BSE and the NSE and was open for complaints / comments. The Transferee Company did not receive any complaint / comment and accordingly a Nil Complaint report was filed with the BSE and the NSE. Further, as on the date of filing the Company Scheme Application, the Transferee Company has not received any complaints.
- iii. The Scheme is conditional and subject to necessary sanctions and approvals as set out in the Scheme.
- iv. The Board of Directors of the Transferor Company at their meeting held on August 05, 2022 approved the Scheme of Amalgamation. Details of Directors of the Transferor Company who were present at the meeting and voted in favour/ against/ did not vote or participate in the resolution of the meeting of the Board of Directors of Transferor Company are as below:

Sr. No.	Name of Directors	Voted in favour/ against / did not vote or
		participate on such resolution
1.	Kunal Narendra Gandhi	Voted in favour
2.	Piyush Girishchandra Hindia	Voted in favour
3.	Dhara Pratik Shah	Voted in favour

v. The Board of Directors of the Transferee Company at their meeting held on August 08, 2022 approved the Scheme of Amalgamation. Details of the Directors of Transferee Company who were present at the meeting and voted in favour/ against/ did not vote or participate in the resolution of the meeting of the Board of Directors of Transferee Company are as below:

Sr. No.	Name of Directors	Voted in favour/ against / did not vote or
		participate on such resolution
1.	Babu Lal Jain	Voted in favour
2.	Prashant Premchand Godha	Voted in favour
3.	Kunal Narendra Gandhi	Voted in favour
4.	Yogesh Babulal Shah	Voted in favour
5.	Shashil Philip Mendonsa	Voted in favour
6.	Dhara Pratik Shah	Voted in favour
7.	Sandeep Padmakant Parikh	Voted in favour

### 7. Appointed date and effective date:

i. **Appointed Date**, as referred in the Scheme, means April 01, 2022, or such other date as may be approved by the NCLT.

- ii. **Effective Date**, as referred in the Scheme, means the last of the dates on which the certified or authenticated copies of the orders of the National Company Law Tribunal sanctioning the Scheme are filed with the respective Registrar of Company by the Transferor Company and by the Transferee Company.
- iii. The Scheme shall be operative from the Effective Date, and effective from the Appointed Date, any references in this Scheme to the date of "coming into effect of this Scheme" or "effectiveness of this Scheme" or "Scheme taking effect" shall mean the Effective Date.

### 8. Effect of the Scheme on various stakeholders:

8.1. The effect of the Scheme on various stakeholders of the Transferor Company is summarised below:

Sr.	Category	Effect of the Scheme
No.		
1.	Shareholders	There is no adverse effect of the Scheme on the Shareholders of the Transferor Company. Pursuant to this Scheme, as part of the consideration for amalgamation, the Transferee Company will issue and allot 23 (Twenty Three) equity shares of the Transferee Company of the face value of Rs.10 (Rupees Ten Only) each fully paid up for every 100 (Hundred) equity shares of the Transferor Company of the face value of Rs.10/- (Rupees Ten Only) each fully paid up to the registered equity shareholders of the Transferor Company.  The Equity Shares which will be issued and allotted by the Transferee Company in terms of this Scheme shall rank <i>pari-passu</i> in all respects with the existing equity shares of the the Transferee Company, including in respect of dividends, if any, that may be declared by the the Transferee Company, on or after
2.	Promoters / Promoters Group	the Effective Date.  There is no adverse effect of the Scheme on the Promoter / Promoters Group Shareholders of the Transferor Company as the Promoters of the Transferor Company and the Transferee Company are same.
3.	Non-Promoter Shareholders	There is no adverse effect of the Scheme on the Non-Promoter Shareholders of the Transferor Company.
4.	Key Managerial Personnel (KMP) (other than Directors)	There is no adverse effect of the Scheme on the KMP's of the Transferor Company.
5.	Directors	There is no adverse effect of the Scheme on the Directors of the Transferor Company.

6.	Creditors	There is no adverse effect of the Scheme on the
		Creditors of the Transferor Company.
7.	Employees of the	There is no adverse effect of the Scheme on the
	Company	Employees of the Transferor Company.

8.2. The effect of the Scheme on various stakeholders of the Transferee Company is summarised below:

Sr.	Category	Effect of the Scheme
No.		
1.	Shareholders	There is no adverse effect of the Scheme on the Shareholders of the Transferor Company. Pursuant to this Scheme, as part of the consideration for amalgamation, the Transferee Company will issue and allot 23 (Twenty Three) equity shares of the Transferee Company of the face value of Rs.10 (Rupees Ten Only) each fully paid up for every 100 (Hundred) equity shares of the Transferor Company of the face value of Rs.10/- (Rupees Ten Only) each fully paid up to the registered equity shareholders of the Transferor Company.  The Equity Shares which will be issued and allotted by the Transferee Company in terms of this Scheme shall rank <i>pari-passu</i> in all respects with the existing equity shares of the the Transferee Company, including in respect of dividends, if any, that may be declared by the the Transferee Company, on or after the Effective Date.
2.	Promoters	There is no adverse effect of the Scheme on the Promoter Shareholders of the Transferee Company as the Promoters of the Transferor Company and the Transferee Company are same.
3.	Non-Promoter Shareholders	There is no adverse effect of the Scheme on the Non-Promoter Shareholders of the Transferee Company.
4.	Key Managerial Personnel (KMP) (other than Directors)	There is no adverse effect of the Scheme on the KMP's of the Transferee Company.
5.	Directors	There is no adverse effect of the Scheme on the Directors of the Transferee Company.
6.	Creditors	There is no adverse effect of the Scheme on the Creditors of the Transferee Company.
7.	Employees of the Company	There is no adverse effect of the Scheme on the Employees of the Transferee Company.

8.3. Synergies of Business of the Companies involved in the Scheme:

The background and information of the Transferor Company and the Transferee Company is, *inter-alia*, as under:

- a) The Transferee Company is engaged in the business of manufacturing and marketing of pharmaceutical products.
- b) The Transferor Company is in the field of marketing and distribution of Generic Pharmaceutical Formulations pan India & across various segments.
- c) Both the companies are majorly into same line of business. Upon amalgamation, the benefits and synergies as mentioned in Para 2 (I) above shall be derived.
- 8.4. Impact of the Scheme on the Shareholders of the Company:
  - a) In consideration for the amalgamation of the Transferor Company with the Transferee Company, the shareholders of the Transferor Company as on the Record Date (as defined in the Scheme) shall receive equity shares of the Transferee Company.
  - b) The share entitlement ratio determined by the Registered Valuers is fair to the shareholders of the Company.
  - c) Further, there will be no change in the economic interest of the shareholders of the Company, before and after Scheme.
  - d) After the effectiveness of the Scheme and subject to receipt of regulatory and other approvals, the equity shares of the Transferee Company issued as consideration pursuant to the Scheme, shall be listed on BSE and the NSE.
- 8.5. Cost Benefit Analysis of the Scheme:
  - Although the Scheme would lead to incurring of some costs towards its implementation, however, the benefits of the Scheme over a longer period would far outweigh such costs for the stakeholders of the Company.
- 8.6. Impact of the scheme on the revenue generating capacity of the Transferee Company: The management of the Transferor Company has clarified that its revenue model is monthly fixed amount with escalation clause year on year basis or fixed percentage of sales made by distributor whichever is higher. The management of the Transferor Company expects the growth in sales of distributor in future, which would increase the revenue every year. According to the scheme's clauses, all the profits or income accruing or arising to the Transferor Company for all purposes, be treated and be deemed to be and accrue as the profits or income or as the case may be of the Transferee Company and therefore it is expected to enhance the revenue-generating capacity of the Transferee Company.

8.7. Value of Assets of the Transferor Company that are being transferred to the Transferee Company as on June 30, 2023:

Sr. No.	Particulars	Amount (in Lakhs)
1.	Property, Plant & Equipment	121.27
2.	Intangible Assets	121.62
3.	Investment	3.99
4.	Other Financial Assets	0.45
5.	Non-Current Tax Assets	7.15
6.	Trade Receivables	16.20
7.	Cash and Cash Equivalents	28.94
8.	Loans	295.23
9.	Other Current Assets	1.85
10.	Current tax Assets	20.74
	Total	617.44

8.8. Value of Liabilities of the Transferor Company that are being transferred to the Transferee Company as on June 30, 2023:

Sr. No.	Particulars	Amount (in Lakhs)
1.	Non-Current Borrowings	8.10
2.	Other Financial Liabilities	21.00
3.	Non-Current Provisions	6.36
4.	Deferred Tax Liabilities	27.23
5.	Current Borrowings	51.55
6.	Other Financial Liabilities	32.23
7.	Other Current Liabilities	3.05
8.	Current Provisions	1.26
	Total	150.78

# 9. Interest of Directors, Key Managerial Personnels (KMPs), their relatives:

None of the Directors, KMPs (as defined under the Act and the Rules framed thereunder) of the Transferor Company and Transferee Company and their respective relatives (as defined under the Act and the Rules framed thereunder) have any interest (financial or otherwise) in the Scheme except to the extent of their directorship, shareholding, if any, in the Transferor Company and/or the Transferee Company (as applicable).

### 10. Shareholding pattern (pre and post amalgamation) and expected capital structure:

# 10.1. **Shareholding pattern of the Transferor Company (pre-amalgamation)**Pre-amalgamation shareholding pattern of the Transferor Company as on September 30, 2023 is being enclosed as **Annexure 13**.

# 10.2. Shareholding pattern of the Transferor Company (post-amalgamation)

Upon the Scheme becoming effective, the Transferor Company would stand dissolved. Therefore, the post-amalgamation capital structure has not been provided for Transferor Company.

# 10.3. Expected capital structure of the Transferor Company (post-amalgamation)

Upon the Scheme becoming effective, the Transferor Company would stand dissolved. Therefore, the post-amalgamation capital structure has not been provided for Transferor Company.

# 10.4. Shareholding pattern of the Transferee Company (pre-amalgamation) and (post-amalgamation)

Pre-amalgamation as on September 30, 2023 and Post-amalgamation shareholding pattern of the Transferee Company is being enclosed as **Annexure 14** 

# 10.5. Expected capital structure of the Transferee Company (post-amalgamation)

Particulars	Amount (in Rs.)
Authorized Share Capital:	
5,70,00,000 Equity Shares of Rs.10/- each	57,00,00,000
2,00,000 Redeemable Preference Shares of Rs.100/- each	2,00,00,000
Total	59,00,00,000
Issued, Subscribed and Paid-up Share Capital:	
3,35,52,711 Equity Shares of Rs.10/- each	33,55,27,110
1,08,570 Redeemable Preference Shares of Rs.100/- each	1,08,57,000
Total	34,63,84,110

### 11. Valuation and accounting treatment:

- i. Copy of Valuation Report on Share Entitlement Ratio obtained from Mr. Bhavesh M. Rathod, Registered Valuer SFA having registration no. IBBI/RV/06/2019/10708 is enclosed as **Annexure 10**.
- ii. Copy of Fairness Opinion on Valuation Report obtained on Share Entitlement Ratio issued by Kunvarji Finstock Private Limited, SEBI registered Merchant Banking Registration Number INM000012564 is enclosed as **Annexure 11**.
- iii. The respective Statutory Auditors of each of the companies have issued certificates to the effect that the accounting treatment as prescribed in the Scheme is in conformity with the Accounting Standards prescribed under Section 133 of the Act.
- iv. The aforesaid valuation report(s), fairness opinion(s) and certificate of the Statutory Auditors of the respective companies with respect to Section 133 of the Act are available for inspection at the respective registered office of the Transferor Company and Transferee Company, as per the inspection details referred in this Explanatory Statement.


#### 12. Amount due to secured creditors and unsecured creditors:

- 12.1. As per the books of accounts of Transferor Company:
  - a) As on June 30, 2023, there are 1 secured creditor in the Transferor Company, having an outstanding balance of Rs.59,64,577/-.
  - b) As on June 30, 2023, there are 8 unsecured creditors in the Transferor Company, having an outstanding balance of Rs.4,87,459/-.
- 12.2. As per the books of accounts of Transferee Company:
  - a) As on June 30, 2023, there are 1 secured creditor in the Transferee Company, having an outstanding balance of Rs.1,64,21,604/-.
  - b) As on June 30, 2023, there are 154 unsecured creditors in the Transferee Company, having an outstanding balance of Rs.53,70,10,243/-.

# 13. Documents available for inspection:

- 13.1. The following documents along with the documents as referred in this Notice will be available for inspection by the secured creditors of the Company electronically (without any fee) on the website of the Company at <a href="www.lykalabs.com">www.lykalabs.com</a> and at its Registered Office at 4801/B & 4802/A G.I.D.C Industrial Estate, Ankleshwar-393002, Gujarat, India between 10:00 A.M. to 05:00 P.M. on any working day from the date of circulation of this Notice up to the date of the Meeting and anytime during the Meeting:
  - Latest audited financial statements of the Transferor Company for the financial year ended on March 31, 2023 as certified by the Statutory Auditors of the Transferor Company along with, the annual report of the Transferor Company for the said financial year.
  - ii. Latest (standalone and consolidated) audited financial statements of the Transferee Company for the financial year ended on March 31, 2023 as certified by the Statutory Auditors of the Transferee Company along with, the annual report of the Transferee Company for the said financial year.
  - iii. Copy of the order of the NCLT dated 8th January, 2024, in pursuance of which the Meeting is scheduled to be convened.
  - iv. Copy of Scheme of Amalgamation.
  - v. Copy of Memorandum of Association and Articles of Association of the Transferor Company and the Transferee Company.
  - vi. Copy of Register of Shareholding of Directors and Key Managerial Personnel of the Transferor Company and the Transferee Company.
  - vii. Copy of Valuation Report on Share Entitlement Ratio obtained from Mr. Bhavesh M. Rathod, Registered Valuer SFA having registration no. IBBI/RV/06/2019/10708.
  - viii. Copy of Fairness Opinion on Valuation Report obtained on Share Entitlement Ratio issued by Kunvarji Finstock Private Limited, SEBI registered Merchant Banking Registration Number - INM000012564

- ix. Copies of Certificate dated December 28, 2022 issued by M/s. D. Kothary & Co., Chartered Accountants, statutory auditors of the Transferor Company and the Certificate dated December 28, 2022 issued by M/s. D. Kothary & Co., Chartered Accountants, statutory auditors of the Transferee Company, stating that the accounting treatment proposed in the Scheme by is in compliance with and in conformity with the Accounting Standards prescribed under Section 133 of the Act.
- x. Copies of reports of Board of Directors of the Transferor Company and the Transferee Company under Section 232(2)(c) of the Act, *inter-alia*, explaining the effect of the Scheme on each class of shareholders, KMPs, promoters and non-promoter shareholders, and employees.
- xi. Copies of reports of the Committee of Independent Directors of the Transferor Company and Transferee Company recommending the Scheme to the Board.
- xii. Copies of reports of the Audit Committee(s) of Transferor Company and Transferee Company recommending the Scheme to the Board.
- xiii. Certificate on adequacy and accuracy of disclosure of information in Abridged Prospectus of Lyka Exports Limited and Abridged Prospectus as provided in Part E of Schedule VI of the SEBI (Issue of Capital and Disclosure Requirements) Regulations, 2018 including applicable information pertaining to Lyka Exports Limited.
- xiv. Copies of no adverse observations/ Objection Letters dated August 02, 2023 issued by the BSE Limited and National Stock Exchange of India Limited to the Transferee Company for filing of the Scheme before the NCLT.
- xv. Copies of "NIL" complaint reports filed by the Transferee Company with the BSE Limited and the National Stock Exchange of India Limited.
- xvi. Details of ongoing adjudication & recovery proceedings, prosecution initiated and all other enforcement action taken, if any, against the Transferor Company and Transferee Company, their respective promoters and directors.
- 13.2. The secured creditors shall be entitled to obtain the extracts from or making or obtaining copies of the documents listed in item numbers (i) to (iv) and (xii) above.
- 13.3. The secured creditors seeking any information with regard to the Scheme or any other matter related to the Scheme, are requested to write to the Company at least seven days before the date of the Meeting through e-mail on <a href="mailto:companysecretary@lykalabs.com">companysecretary@lykalabs.com</a> and the same will be replied to by the Company, suitably. Copies of the Scheme and the explanatory statement can be obtained free of charge within 1 (one) working day on a requisition being so made for the same by any person entitled to attend the Meeting at the Registered Office of the Company.



#### REVISED SCHEME OF AMALGAMATION

#### UNDER SECTIONS 230 TO 232 OF THE COMPANY ACT, 2013 OF

#### LYKA EXPORTS LIMITED (THE "TRANSFEROR COMPANY") AND

#### LYKA LABS LIMITED (THE "TRANSFEREE COMPANY") AND

#### THEIR RESPECTIVE SHAREHOLDERS

#### GENERAL.

#### A. Description of Company and Background

L. Lyka Exports Limited, Transferor Company (CIN: U51100GJ1992PLC023975) is a unlisted public limited company incorporated under the Company Act, 1956 having its registered office at Plot No C/4/10/B/2nd Floor Adarsh Industrial Complex Opp: S B I Ankleshwaer Bharuch-393002 (hereinafter referred to as the "Transferor Company").

The Transferor Company is in the field of marketing and distribution of Generic Pharmaceutical Formulations pan India & across various segments. The Transferor Company is a subsidiary of Transferor Company with 72.8% of its shareholding held by Transferor Company

- II. Lyka Labs Limited Transferre Company (CIN: 1.24230G/1976PLC008738) is a listed public limited company incorporated under the Company Act, 1956 having its registered office at 4801/B & 4802/A, G.I.D.C. Industrial Estate, Ankleshwar-393002 (horizonfor referred to as the "Transferre Company"). The Transferre Company is ongaged in the business of manufacturing and marketing of pharmocourtical products. The Transferre Company's equity shares are listed on BSE Limited and National Stock Exchange of India Limited.
- This Scheme of Amalgamation provides for the amalgamation of the Transferor Company with the Transferor Company pursuant to Sections 230 to 232 of the Companies Act, 2013 and other applicable provisions therein.





### B. Rationale for the Scheme

The Transferee Company is holding stake directly in the Transferor Company and as the Transferor Company and Transferee Company's business activities are similar and complement each other, and to achieve inter-alia economies of scale and efficiency, the amalgamation of the Transferor Company is being undertaken. The amalgamation of the Transferor Company with the Transferee Company would interalia have the following benefits:

- (a) Greater integration and greater financial strength and flexibility for the amalgamated entity, which would result in maximising overall shareholder value, and will improve the competitive position of the combined entity.
- (b) Greater efficiency in cash management of the amalgamated entity, and unfettered access to cash flow generated by the combined business which can be deployed more efficiently to fund organic and inorganic growth opportunities, to maximize shareholder value.
- (c) Improved organizational capability and leadership, arising from the pooling of human capital who have the diverse skills, talent and vast experience to compete successfully in an increasingly competitive industry.
- (d) Greater access by the amalgamated company to different market segments in the conduct of its business.
- (e) Cost savings are expected to flow from more focused operational efforts, rationalization, standardisation and simplification of business processes, and the elimination of duplication, and rationalization of administrative expenses.
- (f) Achieving economies of scale.

In view of the aforesaid, the Board of Directors of the Transferor Company and the Transferee Company have considered and proposed the amalgamation of the entire undertaking and business of the Transferor Company with the Transferee Company in order to benefit the stakeholders of both the companies. Accordingly, the Board of Directors of the Transferor Company and the Transferee Company have formulated this Scheme of Amalgamation for the transfer and vesting of the entire undertaking and business of the Transferor Company with and into the Transferee Company pursuant to the provisions of Section 230 to Section 232 and other relevant provisions of the Act.





#### C. Parts of the Scheme:

This Scheme of Amalgamation is divided into the following parts:

- (i) Part I deals with definitions of the terms used in this Scheme of Amalgamation and sets out the share capital of the Transferor Company and the Transferee Company;
- (ii) Part II deals with the transfer and vesting of the Undertaking (as hereinafter defined) of the Transferor Company to and in the Transferee Company;
- (iii) Part III deals with the issue of new equity shares by the Transferee Company to the eligible shareholders of the Transferor Companies, as applicable;
- (iv) Part IV deals with the accounting treatment for the amalgamation in the books of the Transferee Company and dividends;
- (v) Part V deals with the dissolution of the Transferor Company and the general terms and conditions applicable to this Scheme of Amalgamation and other matters consequential and integrally connected thereto.
- D. The amalgamation of the Transferor Company with the Transferee Company, pursuant to and in accordance with this Scheme, shall take place with effect from the Appointed Date and shall be in accordance with the relevant provisions of the Income Tax Act, 1961 including but not limited to Section 2(1B) therein. If any terms or provisions of this Scheme is/are inconsistent with the provisions of Section 2(1B) of the Income Tax Act, 1961, the provisions of Section 2 (1B) of the Income Tax Act, 1961 shall prevail and the Scheme shall stand modified to the extent necessary to comply with Section 2(1B) of the Income-Tax Act, 1961; such modification to not affect other parts of the Scheme.

# PART I DEFINITIONS AND SHARE CAPITAL

### 1. DEFINITIONS

In this Scheme, unless repugnant to the meaning or context thereof, the following expressions shall have the following meaning:

- "Act" means the Company Act. 2013. the rules and regulations made thereunder and will include any statutory re-enactment or amendment(s) thereto, from time to time;
- 1.2. "Appointed Date' means the opening hours of business hours on 1"April 2022;









- 1.3 "Board of Directors" or 'Board" means the board of directors of the Transferor Company or the Transferoe Company, as the case may be, and shall include a duly constituted committee thereof
- 1.4 "Effective Date" means the last of the dates on which the certified or authenticated copies of the orders of the National Company Law Tribunal sanctioning the Scheme are filed with the respective Registrar of Company by the Transferor Company and by the Transferee Company. Any references in this Scheme to the date of "coming into effect of this Scheme" or "effectiveness of this Scheme" or "Scheme taking effect" shall mean the Effective Date;
  - 1.5 "Governmental Authority" means any applicable central, state or local government, legislative body, regulatory or administrative authority, agency or commission or any court, tribunal, board, bureau or instrumentality thereof or arbitration or arbitral body having jurisdiction over the territory of India including but not limited to Securities and Exchange of India, Stock Exchanges, Registrar of Companies, competition Commission of India, National Company Law Tribunal (to be constituted under Company Act, 2013), and the NCLT;
  - 1.6 "NCLT" means the National Company Law Tribunal, Ahmedabad Bench having jurisdiction in relation to the Transferor and Transferee Company may admit;
  - 1.7 "Record Date" means the date to be fixed by the Board of Directors of the Transferor Company after mutual agreement on the same between the Transferee Company and the Transferor Company, for the purpose of determining the shareholders of the Transferor Company to whom the New Equity Shares will be allotted pursuant to this Scheme;
  - 1.8 "Registrar of Companies" means the Registrar of Companies, Ahmedabad.
  - 1.9 "Scheme" means this Scheme of amalgamation between the Transferor Company and the Transferee Company and their respective shareholders as submitted to the NCLT together with any modification(s) approved or directed by the NCLT Ahmedabad Bench;
  - 1.10 "Stock Exchanges" means Bombay Stock Exchange Limited and National Stock Exchange of India Limited where the shares of Transferee Company are listed;
  - 1.11 "Transferor Company" means Lyka Exports Limited (CIN: U51100GJ1992PLC023975), a company incorporated under the Company Act, 1956 having its registered office at Plot No C/4/10/B/2nd Floor Adarsh Industrial Complex Opp: S B 1 Ankleshwaer Bharuch-393002;
  - 1.12 "Transferee Company" means Lyka Labs Limited (CIN: L24230GJ1976PLC008738) a company incorporated under the Company Act, 1956 having its registered office at 4801/B & 4802/A, G.I.D.C. Industrial Estate, Ankleshwar-393002;





- 1.13 "Undertaking" means the whole of the undertaking and entire business of the Transferor Company as a going concern, including (without limitation):
- I. All the assets and properties (whether movable or immovable, tangible or intangible, real or personal, corporeal or incorporeal, present, future or contingent) of the Transferor Company, including but not limited to, plant and machinery, equipment, buildings and structures, offices, residential and other premises, sundry debtors, furniture, fixtures, office equipment, appliances, accessories, depots, deposits, all stocks, assets, investments of all kinds (including shares, scrips, stocks, bonds, debenture stocks, units), and interests in its subsidiaries, cash balances or deposits with banks, loans, advances, disbursements, contingent rights or benefits, book debts, receivables, actionable claims, earnest moneys, advances or deposits paid by the Transferor Company, financial assets, leases (including lease rights), hire purchase contracts and assets, lending contracts, rights and benefits under any agreement, benefit of any security arrangements or under any guarantees, reversions, powers, municipal permissions, tenancies in relation to the office and/or residential properties for the employees or other persons, guest houses, godowns, warehouses, licenses, fixed and other assets, trade and service names and marks, patents, copyrights, and other intellectual property rights of any nature whatsoever, know how, good will, rights to use and avail of telephones, telexes, facsimile, email, internet, leased line connections and installations, utilities, electricity and other services, reserves, provisions, funds, benefits of assets or properties or other interest held in trust, registrations, contracts, engagements, arrangements of all kind, privileges and all other rights including, title, interests, other benefits (including tax benefits), easements, privileges, liberties, mortgages, hypothecations, pledges or other security interests created in favour of the Transferor Company and advantages of whatsoever nature and wheresoever situated in India or abroad, belonging to or in the ownership, power or possession and in the control of or vested in or granted in favour of or enjoyed by the Transferor Company or in connection with or relating to the Transferor Company and all other interests of whatsoever nature belonging to or in the ownership, power, possession or the control of or vested in or granted in favour of or held for the benefit of or enjoyed by the Transferor Company, whether in India or abroad;
- II. All liabilities including, without being limited to, secured and unsecured debts (whether in Indian rupees or foreign currency), sundry creditors, liabilities (including contingent liabilities), duties and obligations of the Transferor Company, of every kind, nature and description whatsoever and howsoever arising, raised or incurred or utilised;
- III. All agreements, rights, contracts, entitlements, pennits, licenses, approvals, authorizations, concessions, consents, quota rights, engagements, arrangements, authorities, allotments, security arrangements (to the extent provided herein), benefits of any guarantees, reversions, powers and all other approvals of every kind, nature and description whatsoever relating to the business activities and operations of the Transferor Company;





- IV. All records, files, papers, computer programs, manuals, data, catalogues, sales material, lists of customers and suppliers, other customer information and all other records and documents relating to the business activities and operations of the Transferor Company;
- V. All permanent employees engaged by the Transferor Company as on the Effective Date.
- VI. All quotas, rights, entitlements, export/import incentives and benefits including advance licenses, bids, tenders (at any stage as it may be), letters of intent, expressions of interest, development rights (whatever vested or potential and whether under agreements or otherwise), subsidies, tenancies in relation to office, benefit of any deposits privileges, all other rights, receivables, powers and facilities of every kind, nature and description whatsoever, rights to use and avail of telephones, telexes, facsimile connections and installations, utilities, electricity and other services, provisions and benefits of all agreements, contracts and arrangements, including technological licensing agreements, and all other interests in connection with or relating thereto;
- VII. All brand names, trademarks, trade names, patents and domain names, the intellectual property in relation to ANDAs (Abbreviated New Drug Application), Certificate of Pharmaceutical Products (CoPPs), registrations; applications and authorizations of pharmaceutical products with governmental authorities in any jurisdiction (in so far as such pharmaceutical products pertain to the Undertaking), filings, dossiers copyrights, industrial designs, trade secrets, know-how; data, formulations, technology, methodology, manufacturing procedures and techniques, test procedures, product registrations, applications and authorizations and other intellectual property and all other interests exclusively relating to the goods or services being dealt with by the Transferor Company;
- VIII. All intellectual property rights created, developed or invented by employees concentrated on the research, development or marketing of products (including process development or enhancement) in connection with the Transferor Company;
- IX. All benefits and privileges under letters of permission and letters, of approvals in respect of Special Economic Zones and Export Oriented Units and the benefits related thereto, all tax credits, including CENVAT credits, refunds; reimbursements, claims, exemptions, benefits under service tax laws, value added tax, purchase tax, sales tax or any other duty or tax or cess or imposts under central or state law including sales tax deferrals, advance taxes, tax deducted at source, right to carry forward and set-off unabsorbed losses, if any and depreciation, deductions and benefits under the Income-tax Act, 1961, as well as any recognition of the In-house Research and Development unit with the Department of Scientific & Industrial Research or any Government Authority;

1.14 All capitalized terms not defined but used in this Scheme shall, unless repugnant or contrary to the context or meaning thereof, have the same meaning ascribed to them under the Act, the Securities Contracts (Regulation) Act, 1956, the Depositories Act, 1996 and other applicable laws, rules, regulations and byelaws, as the case may be, or any statutory amendment(s) or re-enactment thereof, for the time being in force.

### 2. SHARE CAPITAL

# 2.1. Transferor Company:

The Authorised, Issued, Subscribed and Paid-up share capital of the Transferor Company as on March 31, 2022 was as under:

Particulars	Rs.
Authorised Share Capital:	
90,00,000 Equity Shares of Rs. 10/- each	9,00,00,000
Issued, Subscribed and Paid up Share Capital:	
73,95,424 equity shares of Rs. 10/- each	7,39,54,240

Subsequent to the above balance sheet date there is no change in the Capital Structure of Transferor Company. The Transferor Company is a subsidiary of Transferee Company with 72.8% of its shareholding held by Transferee Company.

# 2.2. Transferee Company:

The Authorised, Issued, subscribed and paid-up share capital of the Transferee Company as on March 31, 2022 was as under:

Particulars	(Rs.)
Authorised Share Capital:	
4,80,00,000 Equity Shares of Rs. 10/- each.	48,00,00,000
2,00,000 Reedemable Preference Shares of Rs. 100/- each	2,00,00,000
Issued, Subscribed and Paid-up Share Capital:	
2,86,90,000 Equity Shares of Rs. 10/- each	28,69,00,000

Subsequent to the above balance sheet date there is no change in the Capital Structure of Transferee Company.

The equity shares of Transferee Company are, at present, listed on the National Stock Exchange of India Limited and the BSE Limited.





#### 3. DATE OF TAKING EFFECT AND OPERATIVE DATE

The Scheme set out herein in its present form or with any modifications approved or imposed or directed by NCLT shall be effective from the Appointed Date but shall be operative from the Effective Date.

#### PARTIL

#### TRANSFER AND VESTING OF UNDERTAKING

#### 4. TRANSFER OF UNDERTAKING

- 4.1 Upon the coming into effect of this Scheme and with effect from the Appointed Date, the Undertaking, pursuant to the sanction of this Scheme by the NCLT under and in accordance with the provisions of Sections 230 to 232 of the Act, shall stand transferred to and be vested in or be deemed to have been transferred to and vested in the Transferree Company, as a going concern without any further act, instrument, deed, matter or thing to be made, done or executed so as to become, as and from the Appointed Date, the Undertaking of the Transferree Company by virtue of and in the manner provided in this Scheme.
- 4.2 Subject to the provisions of this Scheme as specified hereinafter and with effect from the Appointed Date, the entire Undertaking(s) of the Transferor Company, including all the debts, liabilities, losses, duties and obligations, including those arising on account of taxation laws and other allied laws of the Transferor Company of every description and also including, without limitation, all the movable and immovable properties and assets, tangible or Intangible assets (whether or not recorded in the books of account of the Transferor Company) of the Transferor Company comprising, amongst others, all freehold land, leasehold land, building, plants, motor vehicles, manufacturing facilities, laboratories receivables, actionable claims, furniture and fixtures, computers, office equipment, electrical installations, generators, containers, telephones, telex, facsimile and other communication facilities and business licenses, licenses under Factories Act, manufacturing licenses, permits, deposits, authorisations, approvals, recognitions and registrations granted by the Department of Scientific & Industrial Research to the in-house research and development units established, insurance cover of every description, lease, tenancy rights, permissions, incentives, if any, and all other rights, patents, know-how, trademark, service mark, trade secret, brands, registrations, licenses including Export Oriented Unit licences, Special Economic Zones registrations, marketing authorisations and other intellectual property rights, proprietary rights, title, interest, contracts, no objection certificates, deeds, bonds, consents, approvals and rights and powers of every kind, nature and description whatsoever, privileges, liberties, easements,





advantages and benefits, approvals, filings, dossiers, copyrights, industrial designs, trade secrets, know-how, data, formulations, technology, methodology, manufacturing procedures and techniques, test procedures, brand names, trade names and domain names, and all other interests in connection with or relating to and product registrations, applications and authorisations for product registrations, and all other interests exclusively relating to the goods or services, GMP Certificates, ANDAs approved by the U.S. Food and Drug Administration, shall, under the provisions of Sections 230 to 232 of the Act, and pursuant to the orders of the NCLT, Ahmedabad Bench sanctioning this Scheme and without further act, instrument or deed, but subject to the charges affecting the same as on the Effective Date, be transferred and/or deemed to be transferred to and vested in the Transferee Company, so as to become the properties, assets, rights, business and Undertaking(s) of the Transferee Company.

#### 4.3 Transfer of Assets:

- 4.3.1 Without prejudice to the generality of Clause 4.1 above, upon the coming into effect of this Scheme and with effect from the Appointed Date:
- 4.3.1.1 All the assets and properties comprised in the Undertaking of whatsoever nature and wheresoever situated, shall, under the provisions of Sections 230 to 232 and all other applicable provisions, if any, of the Act, without any further act or deed, be and stand transferred to and vested in the Transferee Company or be deemed to be transferred to and vested in the Transferee Company as a going concern so as to become the assets and properties of the Transferee Company.
- 4.3.1.2 Without prejudice to the provisions of Clause 4.3.1.1 above, in respect of such of the assets and properties of the Undertaking as are movable in nature or incorporeal property or are otherwise capable of transfer by manual delivery or by endorsement and/or delivery, the same shall be so transferred by the Transferor Company and shall, upon such transfer, become the assets and properties of the Transferee Company as an integral part of the Undertaking, without requiring any separate deed or instrument or conveyance for the same.
- 4.3.1.3 In respect of movables other than those dealt with in Clause 4.3.1.2 above including sundry debts, receivables, bills, credits, loans and advances of the Undertaking, if any, whether recoverable in cash or in kind or for value to be received, bank balances, investments, earnest money and deposits with any Governmental Authority or with any company or other person, the same shall on and from the Appointed Date stand transferred to and vested in the Transferree Company.
- 4.3.1.4 All interests of the Transferor Company in their respective subsidiaries as on the Appointed Date will become the interests and subsidiaries of the Transferee Company.





- 4.3.1.5 All the licenses, permits, quotas, approvals, permissions, registrations, incentives, tax deferrals and benefits, subsidies, concessions, grants, rights, claims, leases, tenancy rights, liberties, special status and other benefits or privileges enjoyed or conferred upon or held or availed of by the Transferor Company and all rights and benefits that have accrued or which may accrue to the Transferor Company, whether before or after the Appointed Date, shall, under the provisions of Sections 230 to 232 and all other applicable provisions, if any, of the Act, without any further act, instrument or deed, cost or charge be and stand transferred to and vest in or be deemed to be transferred to and vested in and be available to the Transferee Company so as to become as and from the Appointed Date licenses, permits, quotas, approvals, permissions, registrations, incentives, tax deferrals and benefits, subsidies, concessions, grants, rights, claims, leases, tenancy rights, liberties, special status and other benefits or privileges of the Transferee Company and shall remain valid, effective and enforceable on the same terms and conditions.
- 4.3.2 The Transferor Company shall, if so required, also give notice in such form as it may deem fit and proper to the debtors, that pursuant to the sanction of this Scheme by NCLT. Ahmedabad Bench under and in accordance with Sections 230 to 232 and all other applicable provisions, if any, of the Act, the said debtors should pay to the Transferee Company the debt, loan or advance or make the same on account of the Transferor Company and the right of the Transferor Company to recover or realize the same stands extinguished.
- All assets and properties of the Transferor Company as on the Appointed Date, whether or not included in the books of the respective Transferor Company, and all assets and properties which are acquired by the Transferor Company on or after the Appointed Date but prior to the Effective Date, shall be deemed to be and shall become the assets and properties of the Transferee Company, and shall under the provisions of Sections 230 to 232 and all other applicable provisions, if any, of the Act, without any further act, instrument or deed, be and stand transferred to and vested in and be deemed to have been transferred to and vested in the Transferee Company upon the coming into effect of this Scheme. Provided however that no onerous assets shall have been acquired by the Transferee Company after the Appointed Date without the consent of the Transferee Company as provided for in this Scheme.

# 4.4 Transfer of Liabilities:

4.4.1 Upon the coming into effect of this Scheme and with effect from the Appointed Date all liabilities relating to and comprised in the Undertaking including all secured and unsecured debts (whether in Indian rupees or foreign currency), sundry creditors, liabilities (including contingent liabilities), duties and obligations and undertakings of the Transferor Company of every kind, nature and description whatsoever and howsoever arising, raised or incurred or





utilised for its business activities and operations (herein referred to as the "Liabilities"), shall, pursuant to the sanction of this Scheme by the NCLT under and in accordance with the provisions of Sections 230 to 232 and other applicable provisions, if any, of the Act, without any further act, instrument, deed, matter or thing, be transferred to and vested in or be deemed to have been transferred to and vested in the Transferee Company, along with any charge, encumbrance, lien or security thereon, and the same shall be assumed by the Transferee Company to the extent they are outstanding as on the Effective Date so as to become as and from the Appointed Date the liabilities of the Transferee Company on the same terms and conditions as were applicable to the Transferor Company, and the Transferee Company shall meet, discharge and satisfy the same and further it shall not be necessary to obtain the consent of any third party or other person who is a party to any contract or arrangement by virtue of which such Liabilities have arisen in order to give effect to the provisions of this Clause.

- 4.4.2 All debts, liabilities, duties and obligations of the Undertaking as on the Appointed Date, whether or not provided in the books of the respective Transferor Company, and all debts and loans raised, and duties, liabilities and obligations incurred or which arise or accrue to the Undertaking on or after the Appointed Date till the Effective Date, shall be deemed to be and shall become the debts, loans raised, duties, liabilities and obligations incurred by the Transferee Company by virtue of this Scheme.
- 4.4.3 Where any such debts, loans raised, liabilities, duties and obligations of the Undertaking as on the Appointed Date have been discharged or satisfied by the Transferor Company after the Appointed Date and prior to the Effective Date, such discharge or satisfaction shall be deemed to be for and on account of the Transferee Company.
- 4.4.4 Loans, advances and other obligations (including any guarantees, letters of credit, letters of comfort or any other instrument or arrangement which may give rise to a contingent liability in whatever form), if any, due or which may at any time in future become due between the Undertaking and the Transferee Company shall, ipso facto, stand discharged and come to an end and there shall be no liability in that behalf on any party and appropriate effect shall be given in the books of accounts and records of the Transferee Company.

#### 4.5 Encumbrances

4.5.1 The transfer and vesting of the assets comprised in the Undertaking to and in the Transferee Company under Clauses 4.1 to 4.3 of this Scheme shall be subject to the mortgages and charges, if any, affecting the same, as and to the extent hereinafter provided.





- 4.5.2 All the existing securities, mortgages, charges, encumbrances or liens (the "Encumbrances"), if any, as on the Appointed Date and created by the Transferor Company after the Appointed Date, over the assets comprised in the Undertaking or any part thereof transferred to the Transferee Company by virtue of this Scheme and in so far as such Encumbrances secure or relate to liabilities of the Transferor Company, the same shall, after the Effective Date, continue to relate and attach to such assets or any part thereof to which they are related or attached prior to the Effective Date and as are transferred to the Transferee Company, and such Encumbrances shall not relate or attach to any of the other assets of the Transferee Company, provided however that no Encumbrances shall have been created by the Transferor Company over its assets after the Appointed Date without the consent of the Transferee Company as provided for in this Scheme.
- 4.5.3 The existing Encumbrances over the assets and properties of the Transferee Company or any part thereof which relate to the liabilities and obligations of the Transferee Company prior to the Effective Date shall continue to relate only to such assets and properties and shall not extend or attach to any of the assets and properties of the Undertaking transferred to and vested in the Transferee Company by virtue of this Scheme.
- 4.5.4 Any reference in any security documents or arrangements (to which the Transferor Company are a party) to the Transferor Company and its assets and properties, shall be construed as a reference to the Transferee Company and the assets and properties of the Transferor Company transferred to the Transferee Company by virtue of this Scheme. Without prejudice to the foregoing provisions, the Transferor Company and the Transferee Company may execute any instruments or documents or do all the acts and deeds as may be considered appropriate, including the filing of necessary particulars and/or modification(s) of charge(s), with the Registrar of Company to give formal effect to the above provisions, if required.
- 4.5.5 Upon the coming into effect of this Scheme, the Transferee Company alone shall be liable to perform all obligations in respect of the Liabilities, which have been transferred to it in terms of the Scheme.
- 4.5.6 It is expressly provided that, no other term or condition of the Liabilities transferred to the Transferee Company is modified by virtue of this Scheme except to the extent that such amendment is required statutorily or by necessary implication.
- 4.5.7 The provisions of this Clause 4.5 shall operate in accordance with the terms of the Scheme, notwithstanding anything to the contrary contained in any instrument, deed or writing or the terms of sanction or issue or any security document; all of which instruments, deeds or writings shall be deemed to stand modified and/or superseded by the foregoing provisions.



#### 4.6 Inter - se Transactions:

Without prejudice to the provisions of Clauses 4.1 to 4.5, with effect from the Appointed Date, all inter-party transactions between the Transferor Company and the Transferee Company shall be considered as intra-party transactions for all purposes.

#### CONTRACTS, DEEDS, ETC.

- 5.1 Upon the coming into effect of this Scheme and subject to the provisions of this Scheme, all contracts, deeds, bonds, agreements, schemes, arrangements, assurances and other instruments of whatsoever nature to which the Transferor Company are a party or to the benefit of which the Transferor Company may be eligible, and which are subsisting or have effect immediately before the Effective Date, shall continue in full force and effect by, for or against or in favour of, as the case may be, the Transferee Company and may be enforced as fully and effectually as if, instead of the Transferor Company the Transferee Company had been a party or beneficiary or obligee or obligor thereto or thereunder.
- 5.2 Without prejudice to the other provisions of this Scheme and notwithstanding the fact that vesting of the Undertaking occurs by virtue of this Scheme itself, the Transferee Company may, at any time after the coming into effect of this Scheme in accordance with the provisions hereof, if so required under any law or otherwise, take such actions and execute such deeds (including deeds of adherence), confirmations or other writings or arrangements with any party to any contract or arrangement to which the Transferor Company are a party or any writings as may be necessary in order to give formal effect to the provisions of this Scheme. The Transferee Company shall, under the provisions of this Scheme, be deemed to be authorised to execute any such writings on behalf of the Transferor Company and to carry out or perform all such formalities or compliances referred to above on the part of the Transferor Company.
  - 5.3 For the avoidance of doubt and without prejudice to the generality of the foregoing, it is clarified that upon the coming into effect of this Scheme, all consents, permissions, licenses, certificates, clearances, authorities, powers of attorney given by, issued to or executed in favour of the Transferor Company shall without any further act or deed, stand transferred to the Transferee Company, as if the same were originally given by, issued to or executed in favour of the Transferee Company, and the Transferee Company shall be bound by the terms thereof, the obligations and duties thereunder, and the rights and benefits under the same shall be available to the Transferee Company. The Transferee Company shall receive relevant approvals from the concerned Governmental Authorities as may be necessary in this behalf.

#### 6. LEGAL PROCEEDINGS

6.1 On and from the Appointed Date, all suits, actions, claims and legal





proceedings by or against the Transferor Company pending and/or arising on or before the Effective Date shall be continued and / or enforced as desired by the Transferee Company and on and from the Effective Date, shall be continued and / or enforced by or against the Transferee Company as effectually and in the same manner and to the same extent as if the same had been originally instituted and/or pending and/or arising by or against the Transferee Company. On and from the Effective Date, the Transferee Company shall have the right to initiate, defend, compromise or otherwise deal with any legal proceedings relating to the Undertaking, in the same manner and to the same extent as would or might have been initiated by the Transferor Company as the case may be, had the Scheme not be made; If any suit, appeal or other proceedings relating to the Undertaking, of whatever nature by or against the Transferor Company be pending, the same shall not abate or be discontinued or in any way be prejudicially affected by reason of the amalgamation of the Undertaking or by anything contained in this Scheme but the proceedings may be continued, prosecuted and enforced by or against the Transferee Company in the same manner and to the same extent as it would or might have been continued, prosecuted and enforced by or against the Transferor Company as if this Scheme had not been made.

#### CONDUCT OF BUSINESS

- 7.1 With effect from the Appointed Date and up to and including the Effective Date:
- 7.1.1 The Transferor Company shall carry on and shall be deemed to have carried on all its business and activities as hitherto and shall hold and stand possessed of and shall be deemed to have held and stood possessed of the Undertaking on account of, and for the benefit of and in trust for, the Transferee Company.
- 7.1.2 All the profits or income accruing or arising to the Transferor Company, and all expenditure or losses arising or incurred (including all taxes, if any, paid or accruing in respect of any profits and income) by the Transferor Company shall, for all purposes, be treated and be deemed to be and accrue as the profits or income or as the case may be, expenditure or losses (including taxes) of the Transferee Company.
- 7.1.3 Any of the rights, powers, authorities and privileges attached or related or pertaining to and exercised by or available to the Transferor Company shall be deemed to have been exercised by the Transferor Company for and on behalf of and as agent for the Transferee Company. Similarly, any of the obligations, duties and commitments attached, related or pertaining to the Undertaking that have been undertaken or discharged by the Transferor Company shall be deemed to have been undertaken or discharged for and on behalf of and as agent for the Transferee Company.
  - 7.2 With effect from the first of the date of filing of this Scheme with the NCLT and up to and including the Effective Date:



- 7.2.1 The Transferor Company shall preserve and carry on their business and activities with reasonable diligence and business prudence and shall not undertake any additional financial commitments of any nature whatsoever, borrow any amounts nor incur any other liabilities or expenditure, issue any additional guarantees, indemnities, letters of comfort or commitments either for itself or on behalf of its group Company or any third party or sell, transfer, alienate, charge, mortgage or encumber or deal with the Undertaking or any part thereof save and except in each case in the following circumstances:
- 7.2.1.1 if the same is in its ordinary course of business as carried on by it as on the date of filing this Scheme with NCLT; or
- 7.2.1.2 if the same is permitted by this Scheme; or
- 7.2.1.3 if consent of the Board of Directors of the Transferee Company has been obtained.
- 7.2.2 The Transferor Company shall not take, enter into, perform or undertake, as applicable (i) any material decision in relation to its business and operations other than decisions already taken prior to approval of the Scheme by the respective Board of Directors (ii) any agreement or transaction; and (iii) any new business, or discontinue any existing business or change the capacity of facilities.:(iv) such other matters as the Transferee Company may notify from time to time save and except in each case in the following circumstances:
- 7.2.2.1 if the same is in its ordinary course of business as carried on by it as on the date of filing this Scheme with NCLT) or
- 7.2.2.2 if the same is permitted by this Scheme; or
- 7.2.2.3 if consent of the Board of Directors of the Transferee Company has been obtained.

# 7.3 Treatment of Taxes

- 7.3.1 Any tax liabilities under the Income-tax Act, 1961, Wealth Tax Act, 1957, Customs Act, 1962, Central Excise Act, 1944, Maharashtra Value Added Tax Act, 2002, Central Sales Tax Act, 1956, any other state Sales Tax / Value Added Tax laws, service tax, luxury tax, stamp laws or other applicable laws/ regulations (hereinafter in this Clause referred to as "Tax Laws") dealing with taxes/ duties/ levies allocable or related to the business of the Transferor Company to the extent not provided for or covered by tax provision in the accounts made as on the date immediately preceding the Appointed Date shall be transferred to Transferee Company.
- 7.3.2 All taxes (including income tax, wealth tax, sales tax, excise duty, customs duty, service tax, luxury tax, VAT, etc.) paid or payable by





the Transferor Company in respect of the operations and/or the profits of the business on and from the Appointed Date, shall be on account of the Transferee Company and, insofar as it relates to the tax payment (including without limitation income tax, wealth tax, sales tax, excise duty, customs duty, service tax, luxury tax, VAT, etc.), whether by way of deduction at source, advance tax or otherwise howsoever, by the Transferor Company in respect of the profits or activities or operation of the business on and from the Appointed Date, the same shall be deemed to be the corresponding item paid by the Transferee Company, and shall, in all proceedings, be dealt with accordingly.

- 7.3.3 Any refund under the Tax Laws due to Transferor Company consequent to the assessments made on Transferor Company and for which no credit is taken in the accounts as on the date immediately preceding the Appointed Date shall also belong to and be received by the Transferce Company.
- 7.3.4 Without prejudice to the generality of the above, all benefits including under the income tax, sales tax, excise duty, customs duty, service tax, luxury tax, VAT, etc., to which the Transferor Company are entitled to in terms of the applicable Tax Laws of the Union and State Governments, shall be available to and vest in the Transferee Company.

#### 8. STAFF WORKMEN AND EMPLOYEES

- 8.1 Upon the coming into effect of this Scheme:
- 8.1.1 All the permanent employees of the Transferor Company who are in its employment as on the Effective Date shall become the permanent employees of the Transferee Company with effect from the Effective Date without any break or interruption in service and on terms and conditions as to employment and remuneration not less favourable than those on which they are engaged or employed by the Transferor Company. It is clarified that the employees of the Transferor Company who become employees of the Transferee Company by virtue of this Scheme, shall not be entitled to the employment policies and shall not be entitled to avail of any schemes and benefits that may be applicable and available to any of the employees of the Transferee Company (including the benefits of or under any employee stock option schemes applicable to or covering all or any of the employees of the Transferee Company), unless otherwise determined by the Board of Directors of the Transferee Company. The Transferee Company undertakes to continue to abide by any agreement/ settlement, if any, validly entered into by the Transferor Company with any union/employee of the Transferor Company (as may be recognized by the Transferor Company). After the Effective Date, the Transferee Company shall be entitled to vary the terms and conditions as to employment and remuneration of the employees of the Transferor Company on the same basis as it may do for the employees of the Transferee Company.



8.1.2 The existing provident fund, gratuity fund and pension and/or superannuation fund or trusts or retirement funds or benefits created by the Transferor Company or any other special funds created or existing for the benefit of the concerned permanent employees of the Transferor Company (collectively referred to as the "Funds") and the investments made out of such Funds shall, at an appropriate stage, be transferred to the Transferee Company to be held for the benefit of the concerned employees. The Funds shall, subject to the necessary approvals and permission and at the discretion of the Transferee Company, either be continued as separate funds of the Transferee Company for the benefit of the employees of the Transferor Company or be transferred to and merged with other similar funds of the Transferee Company. In the event that the Transferee Company does not have its own fund with respect to any such Funds, the Transferee Company may, subject to necessary approvals and permissions, continue to maintain the existing funds separately and contribute thereto, until such time as the Transferee Company creates its own funds at which time the Funds and the investments and contributions pertaining to the employees of the Transferor Company shall be transferred to such funds of the Transferee Company.

# 9. SAVING OF CONCLUDED TRANSACTIONS

Subject to the terms of this Scheme, the transfer and vesting of the Undertaking of the Transferor Company under Clause 4 of this Scheme shall not affect any transactions or proceedings already concluded by the Transferor Company on or before the Appointed Date or concluded after the Appointed Date till the Effective Date, to the end and intent that the Transferoe Company accepts and adopts all acts, deeds and things made, done and executed by the Transferor Company as acts, deeds and things made, done and executed by or on behalf of the Transferoe Company.

#### PART III

# 10. CANCELLATION OF EQUITY SHARES OF THE TRANSFEROR COMPANY HELD BY THE TRANSFEREE COMPANY

The investment held by the Transferee Company in the share capital of Transferor Company shall stand cancelled on and from the Appointed Date

# ISSUE OF NEW EQUITY SHARES BY TRANSFEREE COMPANY

- 10.1 The provisions of this Part III shall operate notwithstanding anything to the contrary in any other instrument, deed or writing.
- 10.2 The Transferee Company, subject to the approval of SEBI, shall issue and allot as per swap ratio based on the valuation report approved by the merchant banker to all the equity shareholders of the Transferor Company (other than the Transferoe) whose names are registered in the Register of Members of the Transferor Company on the Record Date or his/her/its legal heirs, executors or





administrators or, as the case may be, successors, a total of 4,62,711.24 equity shares of Rs.10 each, credited as fully paid up of the Transferee Company in the ratio of 23 equity shares of the face value of Rs.10 each of the Transferee Company for every 100 equity shares of the face value of Rs.10 each credited as fully paid-up held on the Record Date by such equity shareholders or their respective legal heirs, executors or administrators or, as the case may be, successors in the Transferor Company with rights attached thereto as mentioned in this Scheme.

- 10.3 Fractional entitlements, if any, shall be consolidated. If such consolidated fractional entitlement exceed 1 (one) share, it shall be allotted in lieu thereof, to a trustee, authorized by the Board of Directors of the Transferee Company in this behalf, who shall hold in trust such New Equity Shares to the extent of consolidated fractional entitlement, on behalf of the shareholders of Transferor Company, with the express understanding that such trustee shall sell such New Equity Shares of the Transferee Company so allotted on the Stock Exchanges, at such time or times and at such price or prices and to such person, as such trustee deems fit, but within a period of 90 (ninety) days from the date of allotment of such New Equity Shares, and shall distribute the net sale proceeds, subject to Tax deductions and other expenses as applicable, to such shareholders of Transferor Company in proportion to their respective fractional entitlements.
- 10.4 Where new equity shares of the Transferee Company are to be allotted to heirs, executors or administrators or, as the case may be, to successors of deceased equity shareholders of the Transferor Company, the concerned heirs, executors, administrators or successors shall be obliged to produce evidence of title satisfactory to the Board of Directors of the Transferee Company.
- 10.5 The ratio in which equity shares of the Transferee Company are to be issued and allotted to the equity shareholders of the Transferor Company (except the Shares held by Transferee) are herein referred to as the "Share Exchange Ratio". In the event that the Transferee Company restructures its equity share capital by way of share split/ consolidation/issue of bonus shares during the pendency of the Scheme, the Share Exchange Ratio shall be adjusted accordingly to take into account the effect of such corporate actions.
- 10.6 The equity shares of the Transferee Company are listed and admitted to trading on the Stock Exchanges. The Transferee Company shall enter into such arrangements and give such confirmations and/or undertakings as may be necessary in accordance with applicable laws and regulations for complying with the formalities of the Stock Exchanges with respect to the issue of ordinary (equity) shares under this Scheme. On such formalities being fulfilled, the Stock Exchanges shall list and/or admit such equity shares issued pursuant to this Scheme, for the purpose of trading. The ordinary (equity) shares allotted pursuant to Clause 10.1.2 shall remain frozen in the depositories system till listing /trading permission is given by the Stock Exchanges and shall be subject to such lock-in as may be prescribed by the Stock Exchanges and/or other Governmental Authorities.
- 10.7 Subject to Applicable Laws, the new equity shares that are to be issued in terms of this Scheme shall be issued in dematerialised form. The register of members maintained by the Transferee Company and/or, other relevant records, whether in physical or electronic form, maintained by the Transferee Company, the relevant depository and registrar and transfer agent in terms of Applicable Laws.



shall (as deemed necessary by the Board of the Transferee Company) be updated to reflect the issue of the new equity shares in terms of this Scheme. The shareholders of the Transferor Company who hold equity shares in physical form should provide the requisite details relating to his/her/its account with a depository participant or other confirmations as may be required, to the Transferee Company, prior to the Record Date to enable it to issue the new equity shares.

- 10.8 However, if no such details have been provided to the Transferee Company by the equity shareholders holding equity shares of the Transferor Company in physical form on or before the Record Date, the Transferee Company shall deal with the relevant equity shares in such manner as may be permissible under the Applicable Law, including by way of issuing the corresponding equity shares in dematerialised form to the Trustee who shall hold these equity shares in trust for the benefit of such shareholder. The equity shares of the Transferee Company held by the Trustee of Transferee Company for the benefit of the shareholder shall be transferred to the respective shareholder once such shareholder provides details of his/her/its demat account to the Trustee of Transferee Company, along with such other documents as may be required by the Trustee of Transferee Company. The respective shareholders shall have all the rights of the shareholders of the Transferee Company, including the right to receive dividend, voting rights and other corporate benefits, pending the transfer of equity shares from the Trustee of Transferee Company.
- 10.9 The new equity shares to be issued by the Transferee Company pursuant to Clause 10.2 of Part III above in respect of such equity shares of the Transferor Company, the allotment or transfer of which is held in abeyance under Applicable Law shall, pending allotment or settlement of dispute by order of the appropriate court or otherwise, also be kept in abeyance in like manner by the Transferee Company.
- 10.10 Increase in authorized share capital of Transferee Company

Upon the Scheme coming into effect, the authorized share capital of the Transferor Company shall be added to that of the Transferee Company and in the Memorandum of Association and Articles of Association it shall be automatically stand enhanced without any further act, instrument or deed on the part of the Transferee Company. The Memorandum of Association and Articles of Association of the Transferee Company (relating to the authorized share capital) shall, without any further act, instrument or deed, be and stand altered, modified and amended, and the consent of the shareholders to the Scheme shall be deemed to be sufficient for the purposes of effecting this amendment, and no further resolution(s) under sections 13, 14, 61, 64 of the Act or any other applicable provisions therein, would be required to be separately passed. For this purpose, the filing fees and stamp duty already paid by the Transferor Company on the authorized share capital shall be utilized and applied to the increased share capital of the Transferee Company, and shall be deemed to have been so paid by the Transferee Company on such combined authorized share capital

10.11 The capital clause being Clause V of the Memorandum of Association of the Transferee Company shall on the Effective Date stand substituted to read as follows, assuming that the Scheme of Merger of Lyka Exports Ltd a subsidiary of the Transferee is approved by that date:





"The Authorized equity Share Capital of the Transferee Company is Rs. 48000000 equity shares of Rs. 10 each and 20000 Redeemable Preference shares of Rs.100 each with such rights, privileges and conditions as to security, redemption, conversion into equity shares, rate of dividend, right of accumulation of dividend etc., attaching thereto as are provided by the Articles of Association of the Company. The Company shall have power to increase or reduce, consolidate or sub-divide the Share Capital of the Company for the time being and from time to time divide the shares of the new Capital into several classes and denomination and to issue any shares of the original or further Share Capital of the Company for the time being with such preferential, qualified or special rights, privileges or conditions attached thereto respectively including rights to dividend in distribution of assets of the Company from time to time in accordance with the Articles of Association of the Company and subject to the provisions of the Company Act, 2013, for the time being in force."

# PART IV

#### ACCOUNTING TREATMENT AND DIVIDENDS

#### 11. ACCOUNTING TREATMENT

- 11.1 Upon the coming into effect of this Scheme and with effect from the Appointed Date, for the purpose of accounting for and dealing with the value of the assets and liabilities in the books of the Transferee Company, all assets and liabilities recorded in the books of the Transferor Company and transferred to and vested in the Transferee Company pursuant to this scheme shall be recorded by the Transferee Company at their carrying value as appearing in the books of the Transferor Company.
- 11.2 The identity of statutory reserves of the Transferor Companies, if any, shall be preserved and they shall appear in the financial statements of the Transferee Company in the same form and manner in which they appeared in the financial statements of the Transferor Company prior to this Scheme becoming effective.
- 11.3 The balance in the Profit & Loss Account and the Free Reserves Account of the Transferor Company shall be carried as the balances in the accounts of the Transferee Company.
- 11.4 In case of any difference in accounting policy between the Transferor Company and the Transferee Company, the impact of the same till the Appointed Date will be quantified and adjusted in accordance with Ind AS 8 Accounting Policies, Changes in Accounting Estimates and Errors, in the books of the Transferee Company to ensure that the financial statements of the Transferee Company reflect the financial position on the basis of consistent accounting policy.
- 11.5 The difference between the value of respective investments carried in the books of the Transferee Company and the "Net Book Value" of the assets of the respective Transferor Company, shall be treated as goodwill or capital reserve as the case may be, in the books of the Transferee Company, and dealt with in accordance with Ind AS 103 Business Combinations.



- 11.6 Subject to provisions of this Scheme, the Transferee Company shall abide by Ind AS 103 Business Combinations.
- 11.7 Inter Company balances and transactions, if any, between the Transferor Company and the Transferee Company, shall be cancelled;

#### 12. DECLARATION OF DIVIDEND

- 12.1 During the period between the Appointed Date and up to and including the Effective Date, the Transferor Company shall not declare any dividend without the prior written consent of the Board of Directors of the Transferee Company.
- 12.2 For the avoidance of doubt, it is hereby declared that nothing in the Scheme shall prevent the Transferee Company from declaring and paying dividends, whether interim or final, to its equity shareholders as on the Record Date for the purpose of dividend and the shareholders of the Transferor Company shall not be entitled to dividend, if any, declared by the Transferee Company prior to the Effective Date.

# 13. POWER TO GIVE EFFECT TO THIS PART

- 13.1. The Transferee Company shall enter into and/ or issue and/ or execute deeds, writings or confirmations or enter into any tripartite arrangements, confirmations or novations, to which the Transferor Company will, if necessary, also be party in order to give formal effect to the provisions of this Scheme, if so required. Further, the Transferee Company shall be deemed to be authorised to execute any such deeds, writings or confirmations on behalf of the Transferor Company and to implement or carry out ail formalities required on the part of the Transferor Company to give effect to the provisions of this Scheme.
- 13.2. Upon coming into effect of the Scheme, the Transferee Company and/or the Transferor Company shall, with reasonable dispatch apply for transition of all licenses and statutory registrations of the Transferee Company including but not limited to product registrations (including applications and authorizations for product registrations), ANDAs, manufacturing licenses, product permissions, certificates, CoPPs, market authorizations, filings, dossiers (including experience and pre- qualification submissions), industrial licences, municipal permissions, approvals, consent, permits, quotas, registration with Food and Drug Administrations of various states, incentives and subsidies. The period between the Effective Date and the last date on which the transfer of all such aforementioned licenses and statutory registrations have occurred is hereinafter referred to as "Transitory Period".





During the Transition Period the Transferee Company, may procure or use or manufacture or sale, all materials and products under the respective country registrations including the packing material, art work, label goods, cartons, stickers, wrappers, labels, containers, point of sale material, sign board, samples, closures, publicity materials in the name and form/format of the Transferor Company under any license and/or statutory registration, if any, while conducting the business of the Undertaking, with a view to avoid any disruption of business, to ensure continuity of operations and uninterrupted supply of the registered medicines for export purposes.

#### PART V

#### DISSOLUTION OF TRANSFEROR COMPANY AND GENERAL TERMS AND CONDITIONS

#### 14. DISSOLUTION OF TRANSFEROR COMPANY

On the coming into effect of this Scheme, the Transferor Company shall stand dissolved without winding-up, and the Board of Directors and any committees thereof of the Transferor Company shall without any further act, instrument or deed be and stand dissolved.

# 15. VALIDITY OF EXISTING RESOLUTIONS, ETC.

Upon the coming into effect of this Scheme the resolutions, if any, of the Transferor Company, which are valid and subsisting on the Effective Date, shall continue to be valid and subsisting and be considered as resolutions of the Transferee Company and if any such resolutions have any monetary limits approved under the provisions of the Act, or any other applicable statutory provisions, then the said limits shall be added to the limits, if any, under like resolutions passed by the Transferee Company and shall constitute the aggregate of the said limits in the Transferee Company.

# 16. MODIFICATION OF SCHEME

16.1 Subject to approval of Jurisdictional NCLT, the Transferor Company and the Transferee Company by their respective Board of Directors or any director/executives or any committee authorised in that behalf (hereinafter referred to as the "Delegate") may assent to, or make, from time to time, any modification(s) or addition(s) to this Scheme which Jurisdictional NCLT or any authorities under law may deem fit to approve of or may impose and which the Board of Directors of the Transferor Company and the Transferee Company may in their discretion accept, or such modification(s) or addition(s) as the Board of Directors of the Transferor Company and the Transferee Company or as the case may be, their respective Delegate may deem fit, or required for the purpose of resolving any doubts or difficulties that may arise in carrying out this Scheme. The Transferor Company and the Transferee Company by their respective Boards of Directors or Delegates are authorised to do and execute all acts, deeds, matters and things necessary for bringing this Scheme into effect, or review the position relating to the





satisfaction of the conditions of this Scheme and if necessary, waive any of such conditions (to the extent permissible under law) for bringing this Scheme into effect, and/or give such consents as may be required in terms of this Scheme. In the event that any conditions are imposed by NCLT or any Governmental Authorities, which the Board of Directors of the Transferor Company or the Transferee Company find unacceptable for any reason, then the Transferor Company and the Transferee Company shall be at liberty to withdraw the Scheme.

16.2 For the purpose of giving effect to this Scheme or to any modification(s) thereof or addition(s) thereto, the Delegates (acting jointly) of the Transferor Company and Transferee Company may give and are authorised to determine and give all such directions as are necessary for settling or removing any question of doubt or difficulty that may arise under this Scheme or in regard to the meaning or interpretation of any provision of this Scheme or implementation thereof or in any matter whatsoever connected therewith (including any question or difficulty arising in connection with any deceased or insolvent shareholders or depositors, if any of the Transferor Company) or to review the position relating to the satisfaction of various conditions of this Scheme and if necessary, to waive any such conditions (to the extent permissible in law) and such determination or directions or waiver, as the case may be, shall be binding on all parties, in the same manner as if the same were specifically incorporated in this Scheme. For the avoidance of doubt it is clarified that where this Scheme requires the approval of the Board of Directors of the Transferor Company or the Transferee Company to be obtained for any matter, the same may be given through their Delegates.

#### 17. FILING OF APPLICATIONS

The Transferor Company and the Transferee Company shall use their best efforts to make and file all applications and petitions under Sections 230 to 232 and other applicable provisions of the Act, before the respective NCLT having jurisdiction for sanction of this Scheme under the provisions of law, and shall apply for such approvals as may be required under law.

#### 18. APPROVALS

The Transferee Company shall be entitled, pending the sanction of the Scheme, to apply to any Governmental Authority, if required, under any law for such consents and approvals which the Transferee Company may require to own the Undertaking and to carry on the business of the Transferor Company.

## 19. SCHEME CONDITIONAL UPON SANCTIONS, ETC.

- 19.1 This Scheme is conditional upon and subject to:
- 19.1.1 Approval of the Scheme by SEBI, the Stock Exchanges and the requisite majority of the respective classes of members and/or creditors of the Transferor Company and of the Transferee Company as required under the





Act and the requisite orders of the Jurisdictional NCLT being obtained; and

- 19.1.2 The certified copies of the orders of the Jurisdictional NCLT sanctioning this Scheme being filed with the Registrar of Companies, Ahmedabad.
- 19.1.3 The Scheme being approved by a shareholders' resolution of the Transferee Company passed by way of postal ballot/e-voting in terms of Para I(A)(10)(a) of the SEBI Master Circular No. SEBI /HO /CFD / DIL1 /CIR /P /2021/0000000665 dated November 23, 2021 and other SEBI guidelines, as may be amended from time to time, wherein presently the Scheme shall be acted upon only if the votes cast by the public shareholders in favor of the proposal are more than the number of votes cast by the public shareholders against it.

#### 20. COSTS, CHARGES, EXPENSES AND STAMP DUTY

All costs, charges and expenses (including any taxes and duties) incurred or payable by the Transferor Company and Transferee Company in relation to or in connection with this Scheme and incidental to the completion of the amalgamation of the Transferor Company with the Transferee Company in pursuance of this Scheme, including stamp duty on the orders of NCLT, if any and to the extent applicable and payable, shall be borne and paid by the Transferee Company.





# Lyka Labs Limited

Corporate Office: Ground floor, Spericer Building, 30, Fonett Street, Grant Road (West), Mumbai - 400,036 Phone: 6611 2200/290 Website: www.lykalabs.com - Email: enquiry@lykalabs.com



REPORT FOR ADOPTING THE ADDENDUM OF THE VALUATION REPORT IN THE MEETING OF INDEPENDENT DIRECTORS OF LYKA LABS LIMITED AT ITS MEETING HELD ON THURSDAY, 23RD MARCH 2023

#### Members present:

Mr. Babulal Jain, Chairman of the Committee Mrs. Dhara Shah, Member Mr. Sandeep Parikh, Member

- 1. A draft of the Scheme of Amalgamation ("Scheme" or the "draft Scheme of Amalgamation") under Section 232 read with Section 230 and other applicable provisions of the Companies Act, 2013 ("Act") and the Rules and Regulations made thereunder between Lyka Exports Limited ("Transferor Company") and Lyka Labs Limited ("Transferee Company") has been filed Bombay Stock Exchange Limited ("BSE") and National Stock Exchange of India Limited ("NSE").
- 2. The Equity shares of the Company are listed on BSE and NSE. The Company has filed the Scheme along with the necessary information / documents with the BSE and NSE under Regulation 37 of the SEBI (Listing Obligations and Disclosure Requirements) Regulations, 2015.
- 3. The report of the Committee of Independent Directors is made for adopting the addendum of the Valuation report issued as per the requirements of NSE and in order to Circular comply with requirements of the Master SEBI/HO/CFD/DII.1/CIR/P/2021/0000000665 dated November 23, 2021 ("SEBI Circular") issued by the Securities and Exchange Board of India ("SEBI") (including any amendment(s) or modifications(s) thereto) after considering the following:
  - Addendum to Valuation Report on recommendation of fair equity share entitlement ratio dated 28th January, 2023 submitted by Mr. Bhavesh Rathod, Chartered Accountant (IBBI Registration No IBBI/RV/06/2019/10708), Independent Registered Valuer, for recommendation of the share exchange ratio ('Addendum to Valuation Report');

# 4. The Scheme inter-alia provides for the following:

Amalgamation of Lyka Exports Limited with and into Lyka Labs Limited, and consequent issue of 23 Equity Shares of Lyka Labs Limited for every 100 Equity Shares of Lyka Exports Limited.





#### Rationale for the proposed Scheme is as under:

The Transferee Company is holding stake directly in the Transferor Company and as the Transferor Company and Transferee Company's business activities are similar and complement each other, and to achieve inter-alia economies of scale and efficiency, the amalgamation of the Transferor Company is being undertaken. The amalgamation of the Transferor Company with the Transferee Company would inter alia have the following benefits:

- (a) Greater integration and greater financial strength and flexibility for the amalgamated entity, which would result in maximising overall shareholder value, and will improve the competitive position of the combined entity.
- (b) Greater efficiency in cash management of the amalgamated entity, and unfettered access to cash flow generated by the combined business which can be deployed more efficiently to fund organic and inorganic growth opportunities, to maximize shareholder value.
- (c) Improved organizational capability and leadership, arising from the pooling of human capital who have the diverse skills, talent and vast experience to compete successfully in an increasingly competitive industry.
- (d) Greater access by the amalgamated company to different market segments in the conduct of its business.
- (e) Cost savings are expected to flow from more focused operational efforts, rationalization, standardisation and simplification of business processes, and the elimination of duplication, and rationalization of administrative expenses.
- (f) Achieving economies of scale.

In view of the aforesaid, the Board of Directors of the Transferor Company and the Transferee Company have considered and proposed the amalgamation of the entire undertaking and business of the Transferor Company with the Transferee Company in order to benefit the stakeholders of both the companies. Accordingly, the Board of Directors of the Transferor Company and the Transferee Company have formulated this Scheme of Amalgamation for the transfer and vesting of the entire undertaking and business of the Transferor Company with and into the Transferee Company pursuant to the provisions of Section 230 to Section 232 and other relevant provisions of the Act.

2/3...

## 6. Consideration / Share Exchange Ratio:

In respect of share exchange ratio, the Committee of Independent Directors noted, deliberated and confirmed that after considering and adopting the Addendum to Valuation Report, there is no change or impact on the fair equity share entitlement ratio as recommended in the Addendum to Valuation Report and it is fair to the shareholders. Upon scheme becoming effective, shares would be issued as under:

For every 100 Equity shares of Transferor Company, 23 Equity shares of Transferee Company will be issued.

- Upon the Scheme becoming effective, the equity shares issued by the Transferee Company to the shareholders of the Transferor Company shall be listed on BSE and NSE (subject to trading permission granted by the stock exchanges).
- The Scheme would be subject to the sanction and approval of the National Company Law Tribunal, the SEBI, BSE, NSE, Shareholders and other appropriate authorities.

#### 9. Recommendation of the Committee:

Based on the foregoing this Committee is of the informed opinion that the proposed Scheme is not detrimental to the interests of the shareholders of the Company or the Company itself. In light of the foregoing, the Committee of Independent Directors, after due deliberations and due consideration of Addendum to Valuation Report on recommendation of fair equity share entitlement ratio recommends the Draft Scheme for favourable consideration by the Board of Directors of the Company, the BSE, NSE and the SEBI

-Babulal Jain DIN: 00016573

Chairman of the Committee

Place: Mumbai

Date: 30th March 2023

3/3

# Lyka Labs Limited

Corporate Office: Ground floor, Spencer Building, 30, Forjett Street, Grant Road (West), Mumba: -400 036 

- Phone: 6611 22007290 Website: www.lykalabs.com - Email: enquiry@lykalabs.com



# REPORT OF THE AUDIT COMMITTEE OF LYKA LABS LIMITED AT ITS MEETING HELD ON TUESDAY, MAY 23 2023

Date of the Audit Committee meeting: 23rd May, 2023

Venue : 125 - Charkop Road, Charkop Industrial Estate,

Kandivali West, Mumbai - 400 067.

Members Present : Mr. Sandip Parikh, Chairman

Mr. Baulal Jain, Member Mr. Kunal Gandhi, Member Ms. Dhara Shah, Member

# 1. Background:

- Lyka Exports Limited, Transferor Company (CIN: U51100GJ1992PLC023975) is a unlisted public limited company incorporated under the Companies Act, 1956 having its registered office at Plot No C/4/10/B/2nd Floor, Adarsh Industrial Complex Opp: 5 B I Ankleshwaer Bharuch-393002, Gujarat (the 'Transferor Company''). The Transferor Company is in the field of marketing and distribution of Generic Pharmaceutical Formulations pan India & across various segments. The Transferor Company is a subsidiary of Transferee Company with 72.8% of its shareholding held by the Transferee Company.
- II. Lyka Labs Limited, Transferee Company (CIN: L24230GJ1976PLC008738) is a listed public limited company incorporated under the Companies Act, 1956 having its registered office at 4801/B & 4802/A, G.I.D.C. Industrial Estate, Ankleshwar-393002 (the "Transferee Company"). The Transferee Company is engaged in the business of manufacturing and marketing of pharmaceutical products.
- III. The Transferor Company is a subsidiary of the Transferee Company. The Transferee Company's equity shares are listed on BSE Limited ('BSE') and National Stock Exchange of India Limited ('NSE').
- IV. This Scheme of Amalgamation provides for the amalgamation of the Transferor Company with the Transferoe Company pursuant to Sections 230 to 232 and other relevant provisions of the Companies Act, 2013 and other applicable provisions of the Companies Act, 1956.
- V. This report of the Audit Committee is made for adopting the addendum of the Valuation report issued as per the requirements of NSE and in order to comply with the requirements of the Securities and Exchange Board of India ("SEBI") (Listing Obligations and Disclosure Requirements) Regulations, 2015 ("Listing Regulations") and Clause 2 (c) of Para A of Part I of the SEBI Master Circular No. SEBI/HO/CFD/DILI/CIR/P/2021/0000000665 dated 23<sup>rd</sup> November 2021 ("SEBI Master Circular") and as amended from time to time.

) 1



VI. The following document was presented by the Company Secretary before the Audit Committee:

Addendum to Valuation Report on recommendation of fair equity share entitlement ratio dated 28th January, 2023 submitted by Mr. Bhavesh Rathod, Chartered Accountant (IBBI Registration No IBBI/RV/06/2019/10708), Independent Registered Valuer, for recommendation of the share exchange ratio ('Addendum to Valuation Report');

- The Audit Committee has perused the provisions in the Scheme and have noted as under:
- Need for the Amalgamation and Rationale of the Scheme:

The Transferee Company is holding stake directly in the Transferor Company and as the Transferor Company and Transferee Company's business activities are similar and complement each other, and to achieve inter-alia economies of scale and efficiency, the amalgamation of the Transferor Company is being undertaken. The amalgamation of the Transferor Company with the Transferee Company would inter alia have the following benefits:

- a) Greater integration and greater financial strength and flexibility for the amalgamated entity, which would result in maximising overall shareholder value, and will improve the competitive position of the combined entity.
- b) Greater efficiency in cash management of the amalgamated entity, and unfettered access to cash flow generated by the combined business which can be deployed more efficiently to fund organic and inorganic growth opportunities, to maximize shareholder value.
- c) Improved organizational capability and leadership, arising from the pooling of human capital who have the diverse skills, talent and vast experience to compete successfully in an increasingly competitive industry.
- d) Greater access by the amalgamated company to different market segments in the conduct of its business.
- e) Cost savings are expected to flow from more focused operational efforts, rationalization, standardisation and simplification of business processes, and the elimination of duplication, and rationalization of administrative expenses.
- f) Achieving economies of scale.





# II. Synergies of Business of the Companies involved in the Scheme:

The background and information of the Transferor Company and the Transferee Company is, inter-alia, as under:

- a) The Transferee Company is engaged in the business of manufacturing and marketing of pharmaceutical products.
- b) The Transferor Company is in the field of marketing and distribution of Generic Pharmaceutical Formulations pan India & across various segments.
- c) Both the companies are majorly into same line of business. Upon amalgamation, the benefits and synergies as mentioned in Para 2 (I) above shall be derived.

#### III. Impact of the Scheme on the Shareholders of the Company:

- a) In consideration for the amalgamation of the Transferor Company with the Transferee Company, the shareholders of the Transferor Company as on the Record Date (as defined in the Scheme) shall receive equity shares of the Transferee Company.
- b) After considering and adopting the Addendum to Valuation Report, the share entitlement ratio determined by the Registered Valuers is fair to the shareholders of the Company.
- c) Further, there will be no change in the economic interest of the shareholders of the Company, before and after Scheme.
- d) After the effectiveness of the Scheme and subject to receipt of regulatory and other approvals, the equity shares of the Transferee Company issued as consideration pursuant to the Scheme, shall be listed on BSE and the NSE.

#### IV. Cost Benefit Analysis of the Scheme:

Although the Scheme would lead to incurring of some costs towards its implementation, however, the benefits of the Scheme over a longer period would far outweigh such costs for the stakeholders of the Company.

#### 3. Consideration / Share Exchange Ratio:

In respect of share exchange ratio, the Audit Committee noted, deliberated and confirmed that after considering and adopting the Addendum to Valuation Report, there is no change or impact on the fair equity share entitlement ratio as recommended in the Addendum to Valuation Report and it is fair to the shareholders. Upon scheme becoming effective, shares would be issued as under:

For every 100 Equity shares of Transferor Company, 23 Equity shares of Transferee Company will be issued.





## 4. Recommendations of the Audit Committee:

The Audit Committee, after due deliberations and detailed discussions, and inter alia taking into consideration the presentations made, Addendum to Valuation Report on recommendation of fair equity share entitlement ratio, have noted the rationale, benefits and the impact of the Scheme on shareholders and other concerned. Based on the foregoing, the Audit Committee is of the view that the Scheme is in the interest of the Company and all the stakeholders, and hereby recommends the Scheme to the Board of Directors of the Company for its consideration and approval.

By Order of the Audit Committee

For and on behalf of Lyka Labs Limited

Sandeep P. Parikh DIN: 00022365

Chairman of the Audit Committee

Mumbai; 23rd May 2023.

REPORT ADOPTED BY THE BOARD OF DIRECTORS OF LYKA EXPORTS LIMITED AT ITS MEETING HELD ON AUGUST 05, 2022 AT SPENCER BUILDING, GROUND FLOOR, 30, FORJETT STREET, GRANT ROAD (WEST), MUMBAI - 400 036 EXPLAINING EFFECT OF THE SCHEME OF AMALGAMATION ("SCHEME") OF LYKA EXPORTS LIMITED ("LEL"/ "TRANSFEROR COMPANY" / "THE COMPANY") WITH LYKA LABS LIMITED ("LLL"/ "TRANSFEREE COMPANY") AND THEIR RESPECTIVE SHAREHOLDERS ON SHAREHOLDERS, KEY MANAGERIAL PERSONNEL, PROMOTER AND NON-PROMOTER SHAREHOLDERS, LAYING OUT IN PARTICULAR THE SHARE EXCHANGE RATIO, IF ANY

The proposed Scheme of Amalgamation ("Scheme") of Lyka Exports Limited ("LEL"/
"Transferor Company" / "The Company") with Lyka Labs Limited ("LLL" / "Transferee
Company") and their respective Shareholders was approved by the Board of Directors of
the Company vide resolution passed at its Meeting held on August 05, 2022.

The provisions of Section 232(2)(c) of the Companies Act, 2013, requires the Directors to adopt a report explaining the effect of the Scheme on Shareholders, Key Managerial Personnel ("KMP"), Promoter and Non-Promoter Shareholders, laying out in particular the share exchange ratio, specifying any special valuation difficulties. The said report is required to be circulated to the Shareholders along with the notice convening the Meeting.

Having regard to the aforesaid provision, the following documents were placed before the Board of Directors of the Company:

- i. Draft Scheme of Amalgamation.
- Valuation Report dated August 06, 2022, issued by Mr. Bhavesh M. Rathod, (Registered Valuer- Securities or Financial Assets) IBBI Registration No. IBBI/RV/06/2019/10708 ("Registered Valuer") in relation to the shares to be issued by the Transferee Company to the Shareholders of the Transferor Company pursuant to the Scheme;
- Fairness Opinion Report dated August 06, 2022 issued by Kunvarji Finstock Private Limited, a SEBI Registered Merchant Banker on the said Valuation Report;
- iv. Certificate issued by M/s. D. Kothary & Co., Chartered Accountants, the Statutory Auditors of the Company, pursuant Part-I paragraph A.5 as per Annexure I of the SEBI Circular, confirming that the accounting treatment contained in the Scheme is in compliance with all the applicable accounting standard specified by the Central Government under section 133 of Companies Act, 2013 and other Generally accepted Accounting Principles;

#### Rationale of the Scheme:

The Transferee Company is holding stake directly in the Transferor Company and as the Transferor Company and Transferee Company's business activities are similar and complement each other, and to achieve inter-alia economies of scale and efficiency, the amalgamation of the Transferor Company is being undertaken. The amalgamation of the Transferor Company with the Transferee Company would inter alia have the following benefits:

- (a) Greater integration and greater financial strength and flexibility for the amalgamated entity, which would result in maximising overall shareholder value, and will improve the competitive position of the combined entity.
- (b) Greater efficiency in cash management of the amalgamated entity, and unfettered access to cash flow generated by the combined business which can be deployed more efficiently to fund organic and inorganic growth opportunities, to maximize shareholder value.
- (c) Improved organizational capability and leadership, arising from the pooling of human capital who have the diverse skills, talent and vast experience to compete successfully in an increasingly competitive industry.
- (d) Greater access by the amalgamated company to different market segments in the conduct of its business.
- (e) Cost savings are expected to flow from more focused operational efforts, rationalization, standardisation and simplification of business processes, and the elimination of duplication, and rationalization of administrative expenses.
- (f) Achieving economies of scale.

In view of the aforesaid, the Board of Directors of the Transferor Company and the Transferee Company have considered and proposed the amalgamation of the entire undertaking and business of the Transferor Company with the Transferee Company in order to benefit the stakeholders of both the companies. Accordingly, the Board of Directors of the Transferor Company and the Transferee Company have formulated this Scheme of Amalgamation for the transfer and vesting of the entire undertaking and business of the Transferor Company with and into the Transferee Company pursuant to the provisions of Section 230 to Section 232 and other relevant provisions of the Act.

#### Valuation

As per the Valuation Report dated August 06, 2022 issued by Mr. Bhavesh M. Rathod, (Registered Valuer- Securities or Financial Assets) has determined the Share Exchange Ratio as 23 (Twenty Three) equity shares of the LLL of the face value of Rs.10 (Rupees Ten Only) each fully paid up for every 100 (Hundred) equity shares of the LEL of the face

value of Rs.10/- (Rupees Ten Only) each fully paid to the registered fully paid-up equity shareholders of the LEL.

Upon sanction of the said Scheme by the NCLT and upon the Scheme becoming effective, without any further act or deed on the part of LLL, LLL will, in consideration of transfer and vesting of LEL into LLL in terms of this Scheme, issue and allot in aggregate 4,62,709 (Four Lakhs Sixty Two Thousand Seven Hundred and Nine) Equity Shares of Rs.10/each (the "New Shares") to the registered fully paid-up equity shareholders of LEL in the ratio of 23 (Twenty Three) equity shares of the LLL of the face value of Rs.10 (Rupees Ten Only) each fully paid up for every 100 (Hundred) equity shares of the LEL of the face value of Rs.10/- (Rupees Ten Only) each fully paid to the registered fully paid-up equity shareholders of the LEL ("New Shares Entitlement Ratio").

Effect of the Scheme on Equity Shareholders (promoter shareholders and non-promoter shareholders), employees and KMPs of the Company:

Disclosure about the effect of the Scheme on the following persons:

Sr. No.	Category	Effect of the Scheme
1.	Shareholders	There is no adverse effect of the Scheme on the Shareholders of the Transferor Company. Pursuant to this Scheme, as part of the consideration for amalgamation, the Transferee Company will issue and allot 23 (Twenty Three) equity shares of the Transferee Company of the face value of Rs.10 (Rupees Ten Only) each fully paid up for every 100 (Hundred) equity shares of the Transferor Company of the face value of Rs.10/- (Rupees Ten Only) each fully paid to the registered fully paid-up equity shareholders of the Transferor Company.  The Equity Shares which will be issued and allotted by the Transferee Company in terms of this Scheme shall rank pari-passu in all respects with the existing equity shares of the the Transferee Company, including in respect of dividends, if any, that may be declared by the the Transferee Company, on or after the Effective Date.
2.	Promoters	There is no adverse effect of the Scheme on the Promoter Shareholders of the Transferor Company as the Promoters of the Transferor Company and the Transferee Company are same.

3.	Non-Promoter Shareholders	There is no adverse effect of the Scheme on the Non-Promoter Shareholders of the Transferor Company.
4.	Key Managerial Personnel (KMP) (other than Directors)	There is no adverse effect of the Scheme on the KMP's of the Transferor Company.
5.	Directors	There is no adverse effect of the Scheme on the Directors of the Transferor Company.
6.	Creditors	There is no adverse effect of the Scheme on the Directors of the Transferor Company.
7.	Employees of the Company	There is no adverse effect of the Scheme on the Directors of the Transferor Company.

# Adoption of the Report by the Directors

The Board has adopted this Report after noting and considering the information set forth in this Report. The Board or any fully authorized committee by the Board is entitled to make relevant modifications to this Report, if required, and such modifications or amendments shall be deemed to form part of this Report.

# For Lyka Exports Limited

Sd/-Kunal N. Gandhi Director DIN: 01516156

Place: Mumbai

**Date: August 05, 2022** 

REPORT ADOPTED BY THE BOARD OF DIRECTORS OF LYKA LABS LIMITED AT ITS MEETING HELD ON AUGUST 08, 2022 AT AT 125, CHARKOP ROAD. CHARKOP INDUSTRIAL ESTATE, KANDHIVALI WEST, MUMBAI - 400 067 EXPLAINING EFFECT OF THE SCHEME OF AMALGAMATION ("SCHEME") OF LYKA EXPORTS LIMITED ("LEL"/ "TRANSFEROR COMPANY") WITH LYKA LABS LIMITED ("LLL"/ "TRANSFEREE COMPANY" / "THE COMPANY") AND RESPECTIVE THEIR SHAREHOLDERS ON SHAREHOLDERS, MANAGERIAL PERSONNEL. PROMOTER AND NON-PROMOTER SHAREHOLDERS, LAYING OUT IN PARTICULAR THE SHARE EXCHANGE RATIO, IF ANY

The proposed Scheme of Amalgamation ("Scheme") of Lyka Exports Limited ("LEL"/
"Transferor Company") with Lyka Labs Limited ("LLL"/ "Transferee Company" / "The
Company") and their respective Shareholders was approved by the Board of Directors of
the Company vide resolution passed at its Meeting held on August 08, 2022.

The provisions of Section 232(2)(c) of the Companies Act, 2013, requires the Directors to adopt a report explaining the effect of the Scheme on Shareholders, Key Managerial Personnel ("KMP"), Promoter and Non-Promoter Shareholders, laying out in particular the share exchange ratio, specifying any special valuation difficulties. The said report is required to be circulated to the Shareholders along with the notice convening the Meeting.

Having regard to the aforesaid provision, the following documents were placed before the Board of Directors of the Company:

- Draft Scheme of Amalgamation.
- Valuation Report dated August 06, 2022, issued by Mr. Bhavesh M. Rathod, (Registered Valuer- Securities or Financial Assets) IBBI Registration No. IBBI/RV/06/2019/10708 ("Registered Valuer") in relation to the shares to be issued by the Transferee Company to the Shareholders of the Transferor Company pursuant to the Scheme;
- Fairness Opinion Report dated August 06, 2022 issued by Kunvarji Finstock Private Limited, a SEBI Registered Merchant Banker on the said Valuation Report;
- iv. Certificate issued by M/s. D. Kothary & Co., Chartered Accountants, the Statutory Auditors of the Company, pursuant Part-I paragraph A.5 as per Annexure I of the SEBI Circular, confirming that the accounting treatment contained in the Scheme is in compliance with all the applicable accounting standard specified by the Central Government under section 133 of Companies Act, 2013 and other Generally accepted Accounting Principles;
- Report of the Audit Committee dated August 08, 2022 recommending the Scheme to the Board for approval.

vi. Report of the Independent Directors Committee dated August 08, 2022 recommending the Scheme to the Board for approval.

#### Rationale of the Scheme:

The Transferee Company is holding stake directly in the Transferor Company and as the Transferor Company and Transferee Company's business activities are similar and complement each other, and to achieve inter-alia economies of scale and efficiency, the amalgamation of the Transferor Company is being undertaken. The amalgamation of the Transferor Company with the Transferee Company would inter alia have the following benefits:

- (a) Greater integration and greater financial strength and flexibility for the amalgamated entity, which would result in maximising overall shareholder value, and will improve the competitive position of the combined entity.
- (b) Greater efficiency in cash management of the amalgamated entity, and unfettered access to cash flow generated by the combined business which can be deployed more efficiently to fund organic and inorganic growth opportunities, to maximize shareholder value.
- (c) Improved organizational capability and leadership, arising from the pooling of human capital who have the diverse skills, talent and vast experience to compete successfully in an increasingly competitive industry.
- (d) Greater access by the amalgamated company to different market segments in the conduct of its business.
- (e) Cost savings are expected to flow from more focused operational efforts, rationalization, standardisation and simplification of business processes, and the elimination of duplication, and rationalization of administrative expenses.
- (f) Achieving economies of scale.

In view of the aforesaid, the Board of Directors of the Transferor Company and the Transferee Company have considered and proposed the amalgamation of the entire undertaking and business of the Transferor Company with the Transferee Company in order to benefit the stakeholders of both the companies. Accordingly, the Board of Directors of the Transferor Company and the Transferee Company have formulated this Scheme of Amalgamation for the transfer and vesting of the entire undertaking and business of the Transferor Company with and into the Transferee Company pursuant to the provisions of Section 230 to Section 232 and other relevant provisions of the Act.

#### Valuation

As per the Valuation Report dated August 06, 2022 issued by Mr. Bhavesh M. Rathod, (Registered Valuer- Securities or Financial Assets) has determined the Share Exchange Ratio as 23 (Twenty Three) equity shares of the LLL of the face value of Rs.10 (Rupees Ten Only) each fully paid up for every 100 (Hundred) equity shares of the LEL of the face

value of Rs.10/- (Rupees Ten Only) each fully paid to the registered fully paid-up equity shareholders of the LEL.

Upon sanction of the said Scheme by the NCLT and upon the Scheme becoming effective, without any further act or deed on the part of LLL, LLL will, in consideration of transfer and vesting of LEL into LLL in terms of this Scheme, issue and allot in aggregate 4,62,709 (Four Lakhs Sixty Two Thousand Seven Hundred and Nine) Equity Shares of Rs.10/each (the "New Shares") to the registered fully paid-up equity shareholders of LEL in the ratio of 23 (Twenty Three) equity shares of the LLL of the face value of Rs.10 (Rupees Ten Only) each fully paid up for every 100 (Hundred) equity shares of the LEL of the face value of Rs.10/- (Rupees Ten Only) each fully paid to the registered fully paid-up equity shareholders of the LEL ("New Shares Entitlement Ratio").

Effect of the Scheme on Equity Shareholders (promoter shareholders and non-promoter shareholders), employees and KMPs of the Company:

Disclosure about the effect of the Scheme on the following persons:

Sr. No.	Category	Effect of the Scheme
1.	Shareholders	There is no adverse effect of the Scheme on the Shareholders of the Transferor Company. Pursuant to this Scheme, as part of the consideration for amalgamation, the Transferee Company will issue and allot 23 (Twenty Three) equity shares of the Transferee Company of the face value of Rs.10 (Rupees Ten Only) each fully paid up for every 100 (Hundred) equity shares of the Transferor Company of the face value of Rs.10/- (Rupees Ten Only) each fully paid to the registered fully paid-up equity shareholders of the Transferor Company.  The Equity Shares which will be issued and allotted by the Transferee Company in terms of this Scheme shall rank pari-passu in all respects with the existing equity shares of the the Transferee Company, including in respect of dividends, if any, that may be declared by the the Transferee Company, on or after the Effective Date.
2.	Promoters	There is no adverse effect of the Scheme on the Promoter Shareholders of the Transferor Company as the Promoters of the Transferor Company and the Transferee Company are same.
3.	Non-Promoter Shareholders	There is no adverse effect of the Scheme on the Non-Promoter Shareholders of the Transferee Company.

4.	Key Managerial Personnel (KMP) (other than Directors)	There is no adverse effect of the Scheme on the KMP's of the Transferee Company.
5.	Directors	There is no adverse effect of the Scheme on the Directors of the Transferee Company.
6.	Creditors	There is no adverse effect of the Scheme on the Creditors of the Transferee Company.
7.	Employees of the Company	There is no adverse effect of the Scheme on the Employees of the Transferee Company.

# Adoption of the Report by the Directors

The Board has adopted this Report after noting and considering the information set forth in this Report. The Board or any fully authorized committee by the Board is entitled to make relevant modifications to this Report, if required, and such modifications or amendments shall be deemed to form part of this Report.

# For Lyka Labs Limited

Sd/-

Yogesh B. Shah Executive Director & CFO

DIN: 06396150

Place: Mumbai

Date: August 08, 2022



DCS/AMAL/TL/R37/2857/2023-24

August 02, 2023

The Company Secretary, Lyka Labs Limited 4801 / B & 4802 / A, GIDC Industrial Estate, Ankleshwar, Gujarat, 393002

Dear Sir,

Sub: Observation letter regarding the Scheme of Amaigamation of Lyka Exports Limited with Lyka Labs Limited and their respective shareholders

We are in receipt of the Scheme of Amalgamation of Lyka Exports Limited with Lyka Labs Limited and their respective shareholders filed by Lyka Labs Limited as required under SEBI Master circular no. SEBI/HC/CFD/DIL1/CIR/ P/2021/685 dated November 23, 2021 and Regulation 94(2) of SEBI (LODR) Regulations, 2015; SEBI vide its letter dated August 01, 2023 has inter alia given the following comment(s) on the draft scheme of Amalgamation:

- a. "Company shall disclose all details of ongoing adjudication & recovery proceedings, prosecution initiated and all other enforcement action taken, if any, against the Company, its promoters and directors, before Hon'ble NCLT and shareholders, while seeking approval of the scheme."
- b. "Company shall ensure that additional information, if any, submitted by the Company after filing the scheme with the stock exchange, from the date of receipt of this letter is displayed on the websites of the listed company and the stock exchanges."
- c. "Company shall ensure compliance with the SEBI circulars issued from time to time."
- d. "The entities involved in the Scheme shall duly comply with various provisions of the Circular and ensure that all the liabilities of Transferor Company are duly transferred to the Transferee Company."
- e. "Company is advised that the information pertaining to all the Unlisted Companies involved, if any, in the scheme shall be included in the format specified for abridged prospectus as provided in Part E of Schedule VI of the ICDR Regulations, 2018, in the explanatory statement or notice or proposal accompanying resolution to be passed, which is sent to the shareholders for seeking approval."
- "Company shall ensure that the financials in the scheme including financials considered for valuation report are not for period more than 6 months old."
- g. "Company is advised that the details of the proposed scheme under consideration as provided by Company to the stock exchange shall be prominently disclosed in the notice sent to the shareholders."
- h. "Both the Companies are advised to disclose the following as a part of explanatory statement or Notice or Proposal accompanying resolution to be passed to be forwarded by the Company to its shareholders while seeking approval u/s 230 to 232 of the Companies Act, 2013:
  - Need for the merger, Rationale of the scheme, Synergies of business of the entities involved in the scheme, impact of the scheme on the shareholders and cost benefit analysis of the scheme
  - . Impact of the scheme on the Revenue generating capacity of LLL



85E Umited (Farmerly Barnbay Stock Sechange Ud.)
Registered Office: Poor 250E J Pavers: Datal Street, Numbal 400 001 India
1: 491 22 2272 1234/33 | E. corp.comm@bsehdlo.com | www.bsehdendor
Corporate benefity Number: L473394410083915335183



- Pre and Post scheme individual shareholding of promoters.
- Value of Assets and Liabilities of LEL that are being transferred to LLL and Post-Merger Balance sheet of LLL."
- i. "Company is advised that the proposed equity shares to be issued in terms of the 'Scheme' shall mandatorily be in demat form only."
- j. "Company shall ensure that the Scheme shall be acted upon subject to the applicant complying with the relevant clauses mentioned in the scheme document."
- it. "Company shall ensure that no changes to the draft scheme except those mandated by the regulators/ authorities / tribunals shall be made without specific written consent of SERI.
- I. "Company is advised that the observations of SEBI/Slock Exchanges shall be incorporated in the petition to be filed before Hon'ble NCLT and the Company is obliged to bring the observations to the notice of Hon'ble NCLT."
- m. "Company is advised to comply with all applicable provisions of the Companies Act, 2013, rules, and regulations issued thereunder including obtaining the consent from the creditors for the proposed scheme."
- n. "It is to be noted that the petitions are fitted by the company before Hon'ble NCLT after processing and communication of comments/observations on draft schome by SEBl/stock acchange. Hence, the company is not required to send notice for representation as mandated under section 230(5) of Companies Act, 2013 to SEBl again for its comments / observations / representations."

Accordingly, cased on aforesaid comment offered by SEBt, the company is hereby advised:

- To provide additional information, if any, (as stated above) along with various documents to the Exchange for lumber dissernmention or Exchange website.
- To ensure that additional information if any, (as stated afcresaid) along with various documents are disseminated on their (company) website.
- To duty comply with various provisions of the orgalais.

In 19ht of the above, we hereby advise that we have no adverse observations with limited reference to those matters having a bearing on listing/de-cating/continuous listing requirements within the provisions of Listing Agreement, so as to enable the company to file the scheme with Hor/ble NQL7.

Further where applicable in the explanatory statement of the ordine to be sent by the company to the sharcholders, while seaking approval of the acheme, it shall disclose information about college company involved in the birmal prescribed for abhidged prospectus as specified in the circular dated March 10, 2017.

Kindly inale that lias required under Regulation 57.3) of 8.59 (Listing Obligations and Disclosure Requirements) Regulations, 2015, the validity of this Observation Letter shot be six months from the date of this Letter, within which the scheme shall be alomated to the NCCT.

The Exchange reserves its right to withdraw its TVo adverse observation at any stage of the information submitted to the Exchange is found to be incomplete / incorrect / misleading / false or for any contravention of Rules. Bye-laws and Regulations of the Exchange, Listing Agreement. Guidelines/Regulations issued by statularly authorities.

Rease note that the aforesaid observations does not preciude the Company from complying with any other requirements.





Further It may be noted that with reference to Section 200 (5) of the Companies Act, 2013 (Act), read with Rule 8 of Companies (Compromises: Arrangements and Amalgamations) Rules 2016 (Company Rules) and Section 90 of the Act read with Rule 3 of the Company Rules wherein pursuant to an Order passed by the Irlandae National Company Law Inbural, a Notice of the prepased scheme of compromise or arrangement filed under sections 230 232 or Section 56 of the Companies Act 2013 as the case may be is required to be served upon the Exchange seeking representations or objections if any.

In this regard, with a view to have a better transparency in processing the aforesaid notices served upon the Exchange, the Exchange has <u>already Introduced an online system of serving such Notice</u> along with the relevant documents of the proposed schemes through the BSE Listing Centre.

Any service of holice under Section 230 (6) of Section 65 of line Companies Act 2013 seeking. Exchange's representations or objections if any <u>would be accepted and processed through the</u>

<u>Listing Centre only and no physical fillings would be accepted.</u> You may please refer to circular deted Petruary 26, 2019 issued to the company.

Yours faithfully

Ropal Khandelwel

Deputy General Manager

Tanmayi Lele

Assistant Manager





# National Stock Exchange Of India Limited

Ref: NSE/LIST/33751 August 02, 2023

The Company Secretary Lyka Labs Limited 4801/B & 4802/A, G.I.D.C. Industrial Estate, Ankleshwar-393 002.

Kind Attn.: Mr. Kishore P. Shah

Dear Sir,

Sub: Observation Letter for the draft scheme of amalgamation between Lyka Exports Limited ("Transferor Company" or "LEL") and Lyka Labs Limited ("Transferee Company" or "LLL") and their respective shareholders.

We are in receipt of the draft scheme of amalgamation between Lyka Exports Limited ("Transferor Company" or "LEL") and Lyka Labs Limited ("Transferee Company" or "LLL") and their respective shareholders under sections 230 to 232 of the Companies Act, 2013 vide application dated December 16, 2022.

Based on our letter reference no. NSE/LIST/33751 dated April 21, 2023, submitted to SEBI and SEBI pursuant to SEBI Circular no. SEBI/HO/CFD/DIL1/CIR/P/2021/665 dated November 23, 2021, Master circular no. SEBI/HO/CFD/POD-2/CIR/2023/93 dated June 20, 2023 and Regulation 94(2) of SEBI (LODR) Regulations 2015, SEBI vide its letter dated August 01, 2023 has inter alia given the following comment(s) on the draft scheme of arrangement:

- a. Company shall ensure to discloses all details of ongoing adjudication & recovery proceedings, prosecution initiated, and all other enforcement action taken, if any, against the Company, its promoters and directors, before Hon'ble NCLT and shareholders, while seeking approval of the Scheme.
- b. Company shall ensure that additional information, if any, submitted by the Company after filing the Scheme with the Stock Exchanges, from the date of receipt of this letter, is displayed on the websites of the listed Company and the Stock Exchanges.
- c. The entities involved in the scheme shall duly comply with various provisions of the Circular and shall ensure that all the liabilities of Transferor Company are duly transferred to the Transferee Company.
- d. Company shall ensure that information pertaining to all the Unlisted Companies involved, if any, in the scheme, shall be included in the format specified for abridged prospectus as provided in Part E of Schedule VI of the ICDR Regulations, 2018, in the explanatory statement or notice or proposal accompanying resolution to be passed, which is sent to the shareholders for seeking approval.
- e. Company shall ensure that the financials in the scheme including financials considered for valuation report are not for period more than 6 months old.



- f. The Company shall ensure that the details of the proposed scheme under consideration as provided by the Company to the Stock Exchange shall be prominently disclosed in the notice sent to the shareholders.
- g. The Companies shall disclose the following as a part of explanatory statement or notice or proposal accompanying resolution to be passed to be forwarded by the Company to the shareholders while seeking approval w/s 230 to 232 of the Companies Act, 2013.
  - Need and rationale of the scheme, synergies of business of the entities involved in the scheme, Impact of the scheme on the shareholders and cost benefit analysis of the scheme.
  - Impact of the scheme on the Revenue generating capacity of LLL.
  - Pre and Post scheme individual shareholding of the promoters.
  - Value of Assets and liabilities of LEL that are being transferred to LLL and Post-Merger Balance sheet of LLL.
- h. Company shall ensure that the proposed equity shares to be issued in terms of the "Scheme" shall mandatorily be in demat form only.
- i. Company shall ensure that the "Scheme" shall be acted upon subject to the applicant complying with the relevant clauses mentioned in the scheme document.
- j. Company shall ensure that no changes to the draft scheme except those mandated by the regulators/authorities/ tribunals shall be made without specific written consent of SEBI.
- k. Company shall ensure that the observations of SEBI/ Stock Exchanges shall be incorporated in the petition to be filed before NCLT and the Company is obliged to bring the observations to the notice of NCLT.
- l. Company shall comply with all the applicable provisions of the Companies Act, 2013, rules and regulations issued thereunder including obtaining the consent from the creditors for the proposed Scheme.
- m. It is to be noted that the petitions are filed by the Company before NCLT after processing and communication of comments/observations on draft scheme by SEBI/ Stock Exchange. Hence, the Company is not required to send notice for representation as mandated under section 230(5) of Companies Act, 2013 to SEBI again for its comments/observations/representations.

It is to be noted that the petitions are filed by the company before NCLT after processing and communication of comments/observations on draft scheme by SEBI/ stock exchange. Hence, the company is not required to send notice for representation as mandated under section 230(5) of Companies Act, 2013 to National Stock Exchange of India Limited again for its comments/observations/representations.



Based on the draft scheme and other documents submitted by the Company, including undertaking given in terms of Regulation 11 of SEBI (LODR) Regulations, 2015, we hereby convey our "No objection" in terms of Regulation 94 of SEBI (LODR) Regulations, 2015, so as to enable the Company to file the draft scheme with NCLT.

Please note that the submission of documents/information, in accordance with the Circular to SEBI and National Stock Exchange of India (NSE), should not in any way be deemed or construed that the same has been cleared or approved by SEBI and NSE. SEBI and NSE does not take any responsibility either for the financial soundness of any scheme or for the correctness of the statements made or opinions expressed in the documents submitted.

However, the Exchange reserves its rights to raise objections at any stage if the information submitted to the Exchange is found to be incomplete/ incorrect/ misleading/ false or for any contravention of Rules, Bye-laws and Regulations of the Exchange, Listing Regulations, Guidelines/ Regulations issued by statutory authorities.

The validity of this "Observation Letter" shall be six months from August 02, 2023, within which the Scheme shall be submitted to NCLT.

Kindly note, this Exchange letter should not be construed as approval under any other Act /Regulation/rule/bye laws (except as referred above) for which the Company may be required to obtain approval from other department(s) of the Exchange. The Company is requested to separately take up matter with the concerned departments for approval, if any.

The Company shall ensure filing of compliance status report stating the compliance with each point of Observation Letter on draft scheme of arrangement on the following path: NEAPS > Issue > Scheme of arrangement > Reg 37(1) of SEBI LODR, 2015> Seeking Observation letter to Compliance Status.

Yours faithfully, For National Stock Exchange of India Limited

Dipti Chinchkhede Senior Manager

P.S. Checklist for all the Further Issues is available on website of the exchange at the following URL: <a href="https://www.nseindia.com/companies-listing/raising-capital-further-issues-main-sme-checklist">https://www.nseindia.com/companies-listing/raising-capital-further-issues-main-sme-checklist</a>

# Lyka Labs Limited

Corporate Office : Ground floor. Spencer Building, 30, Forgeti Street, Grant Road (West), Mumbai - 400 636 

• Phone : 6611 2200/290 Website : www.lykulabs.com • Email : enqury@lykalabs.com.



#### Complaints Report

### Part A

Sr. No.	Particulars	Number
No. L	Number of complaints received directly	Nil
2	Number of complaints forwarded by Stock Exchanges/ SEBI	Nil
3.	Total Number of complaints/comments received (1+2)	Nil
4.	Number of complaints resolved	Not Applicable
5.	Number of complaints pending	Not Applicable

#### Part B

Sr. No.	Name of complainant	Date of complaint	Status (Resolved/Pending)
1.	Not Applicable	Not Applicable	Not Applicable

For Lyka Labs Limited

Kishore P. Shah

Company Secretary & Compliance Officer

Mumbai, 24th March 2023

## Annexure 8

Details of ongoing adjudication & recovery proceedings, prosecution initiated and all other enforcement action taken, if any, against the Transferor Company, its Promoters and its <u>Directors</u>

## A. Against the Transferor Company i.e., against Lyka Exports Limited:

S. No.	Case Number	Category of Case	Court/ Tribunal/ Forum	Date of Case Filing	Name of Plaintiff/ Petitioner/ Complaina nt/ Applicant	Name of Respond ent/ Defenda nt	Brief Description/ Facts of the Case/ status
1.	Nil	Nil	Nil	Nil	Nil	Nil	Nil
2.							

## **B.** Against the Promoters of the Transferor Company

S.	Case	Category	Court/	Date of	Name of	Brief Description/ Facts
No.	Number	of Case	Tribunal/	Case	Plaintiff/	of the Case/ status
			Forum	Filing	Petitioner/	
					Complainant/	
					Applicant	
1.	Nil	Nil	Nil	Nil	Nil	Nil

## C. Against the Directors of the Transferor Company

S.	Case	Category	Court/	Date of	Name of	<b>Brief Description/ Facts</b>
No.	Number	of Case	Tribunal/	Case	Plaintiff/	of the Case/ status
			Forum	Filing	Petitioner/	
					Complainant/	
					Applicant	
1.	Nil	Nil	Nil	Nil	Nil	Nil

## Annexure 9

Details of ongoing adjudication & recovery proceedings, prosecution initiated and all other enforcement action taken, if any, against the Transferee Company, its Promoters and its Directors

## A. Against the Transferee Company (i.e., against Lyka Labs Limited)

S. N o.	Case Number	Category of Case	Court/ Tribun al/ Forum	Date of Case Filing	Name of Plaintiff/ Petitioner/ Complain ant/ Applicant	Name of Respond ent/ Defenda nt	Brief Description/ Facts of the Case/ status
1.	(COMS (L) No.10287 of 2022)	Commer cial Suit	Bomba y High Court	30.03.202	Mannalal Ramgopal Bajaj	Lyka Labs Limited	Mannalal Ramgopal Bajaj has filed suit for recovering.  Case Status is at Pre hearing
2.	Commercial Suit No.40 of 2023	Commer cial Suit	Bomba y High Court	02/06/2 022	Khushbu Impex	Lyka Labs Limited	Khushbu Impex has filed suit for recovering Claim Amount 8,74,25,901.12 together with further interest thereon @ 24% on amount of Rs.4,78,24,846 /- Case Status is at Pre hearing
3.	Commercial Summary Suit No. 201 of 2022	Commer cial Summar y Suit	City Civil Court	28.08.202	Bina Vinay Shah	Lyka Labs Limited	Bina Shah had filed Commercial Summary

							Suit against Lyka Labs & Ors. Claim amount is Rs. 29,60,726/-( Principal Amount Rs. 22,00,000/- + 7,60,726/- Interest Amount).  Case Status is on Agrument on Summons
4	Commercial Summary Suit no 118/2023	Commer cial Summar y Suit	City Civil Court	14/12/2 022	M/s. Vinay Internatio nal	Lyka Labs Limited	for Judgment M/s. Vinay International filed Commercial for Claim amount 23,75,236/- Case Status
5	APLST/22479 /2023	Criminal Applicati on	High Court	01/12/2	Lyka Labs Limited	Ms Khushbu Impex	for Hearing  APPLICATIO N UNDER SEC 482 CRPC CHALLENGI NG ORDER DATED 14/07/2023 PASSED BY LD. SESSIONS COURT FOR GREATER BOMBAY

			REJECTING
			CONDONAT
			ION
			OF DELAY
			APPLICATIO
			N
			ALONG
			WITH
			REVISION
			APPLICATIO
			N.
			Matter is at
			Pre
			Adimission
			Stage.

# **B.** Against the Promoters of the Transferee Company

S.	Case Number	Category	Court/	Date of	Name of	Name of	Brief
N o.		of Case	Tribun al/	Case Filing	Plaintiff/ Petitioner/	Respond ent/	Description/ Facts of the
			Forum	1 111118	Complain	Defenda	Case/ status
					ant/	nt	,
					Applicant		
1.	(COMS (L)	Commer	Bomba	30.03.202	Mannalal	Kunal	
	No.10287 of	cial Suit	y High	2	Ramgopal	Gandhi	
	2022)		Court		Bajaj		
2.	(COMS (L)	Commer	Bomba	30.03.202	Mannalal	Nehal	
	No.10287 of	cial Suit	y High	2	Ramgopal	Narendra	
	2022)		Court		Bajaj	Gandhi	
3.	Commercial	Commer	City	28.08.202	Bina	Kunal	Bina Shah
	Summary Suit	cial	Civil	2	Vinay	Gandhi	had filed
	No. 201 of 2022	Summar	Court		Shah		Commercial
		y Suit					Summary
							Suit against
							Lyka Labs &
							Ors. Claim
							amount is Rs.
							29,60,726/-(
							Principal
							Amount Rs.
							22,00,000/- +
							7,60,726/-

4	Commercial Summary Suit no 118/2023	Commer cial Summar y Suit	City Civil Court	14/12/2 022	M/s. Vinay Internatio nal	Kunal Gandhi	Interest Amount).  Case Status is on Agrument on Summons for Judgment  M/s. Vinay International filed Commercial for Claim
5	APLST/22479	Criminal	High	01/12/2	Kunal	Ms Vhyshby	amount 23,75,236/- Case Status for Hearing APPLICATIO
	/2023	Applicati	Court	3	Gandhi	Khushbu Impex	N UNDER SEC 482 CRPC CHALLENGI NG ORDER DATED 14/07/2023 PASSED BY LD. SESSIONS COURT FOR GREATER BOMBAY REJECTING CONDONAT ION OF DELAY APPLICATIO N ALONG WITH REVISION APPLICATIO N.

			Matter is at
			Pre
			Admission
			Stage.

# C. Against the Directors of the Transferee Company

S. N o.	Case Number	Category of Case	Court/ Tribun al/ Forum	Date of Case Filing	Name of Plaintiff/ Petitioner/ Complain ant/ Applicant	Name of Respond ent/ Defenda nt	Brief Description/ Facts of the Case/ status
1.	(COMS (L) No.10287 of 2022)	Commer cial Suit	Bomba y High Court	30.03.202	Mannalal Ramgopal Bajaj	Yogesh Babulal Shah	
2.	Commercial Summary Suit No. 201 of 2022	Commer cial Summar y Suit	City Civil Court	28.08.202	Bina Vinay Shah	Yogesh Babulal Shah	Bina Shah had filed Commercial Summary Suit against Lyka Labs & Ors. Claim amount is Rs. 29,60,726/- (Principal Amount Rs. 22,00,000/- +7,60,726/- Interest Amount).  Case Status is on Argument on Summons for Judgment
3.	Commercial Summary Suit no 118/2023	Commer cial Summar y Suit	City Civil Court	14/12/2 022	M/s. Vinay Internatio nal	Yogesh Babulal Shah	M/s. Vinay International filed Commercial for Claim

			Ī		1		
							amount
							23,75,236/-
							Case Status
							for Hearing
4	APLST/22479	Criminal	High	01/12/2	Yogesh	Ms	APPLICATIO
	/2023	Applicati	Court	3	Babulal	Khushbu	N UNDER
	,	on			Shah	Impex	SEC
							482 CRPC
							CHALLENGI
							NG
							ORDER
							DATED
							14/07/2023
							PASSED BY
							LD.
							SESSIONS
							COURT FOR
							GREATER
							BOMBAY
							REJECTING
							CONDONAT
							ION
							OF DELAY
							APPLICATIO
							N
							ALONG
							WITH
							REVISION
							APPLICATIO
							N.
							Matter is at
							Pre
							Admission
							Stage.

Report On Share Exchange Ratio Lyka Labs Limited ("Transferee Company") Lyka Exports Limited ("Transferor Company") the eligible states

To,
The Board of Directors,
Lyka Labs Limited,
4801/B & 4802/A
GIDC Industrial Estate
Ankleshwar, Gujarat - 393002
India.

To,
The Board of Directors,
Lyka Exports Limited
Plot No C/4/10/B/2Nd Floor
Adarsh Industrial Complex
Gujarat - 393002
India

Re: Recommendation of Share Exchange Ratio for the purpose of proposed merger of Lyka Exports Limited with Lyka Labs Limited.

#### Dear Sir(s)/Madam(s),

As per our discussions with the Management of Lyka Labs Limited and Lyka Exports Limited (hereinafter collectively referred to as the "Management"), we have carried out the fair valuation of equity shares of Lyka Labs Limited (hereinafter referred to as "the Transferee Company" or "LLL") and Lyka Exports Limited (hereinafter referred to as "the Transferor Company" or "LEL") to recommend the share exchange ratio for the proposed Scheme of Merger of Lyka Exports Limited with Lyka Labs Limited (hereinafter collectively referred to as "Companies").

The cut-off date for the valuation exercise has been considered as 9th July 2022 ("Relevant Date", "Valuation date"). A summary of the analysis is presented in the accompanying report, as well as description, methodology and procedure we used and the factors we considered in formulating our opinion.

We believe that our report should be considered in whole, and the selective reading of the report may not give proper picture and may be misleading.

The report should be read in conjunction of this letter.

other

Thanking you.

Bhavesh M Rathod Chartered Accountants

M No: 119158

Registered Valuer - Securities or Financial Assets

(Reg No: IBBI/RV/06/2019/10708)

Place: Mumbai Date: 06/08/2022

UDIN: 22113158AOLDBN 9380

Private & Confidential

Fair Value Report.

## Contents

1.	Purpose of Valuation4
2.	Background of the Companies4
3.	Exclusions and Limitations
4.	Approach & Methodology8
4.	Sources of Information
5,	Determination of Exchange/Swap Ratio
6.	Annexure 1
9	Annaura 2

Private & Confidential

Fair Value Report

## 1. Purpose of Valuation.

During the financial year 22-23, We have been informed that, the managements of Lyka Labs Limited and Lyka Exports Limited are considering a merger proposal of Lyka Exports Limited with Lyka Labs Limited, (hereinafter referred to as "Amalgamation" or "Merger") pursuant to Section 230 to 232 of the Companies Act, 2013 (including statutory modifications or re-enactments thereof) for the time being in force, (hereinafter referred to as "Scheme"). Subject to necessary approvals, the merger of Lyka Exports Limited with Lyka Labs Limited will be with effect from the Appointed Date of as may be approved by Hon'ble National Company Law Tribunal, Ahmedabad Bench. Further, as consideration for the proposed merger under Part III of the Scheme, equity shares of the Transferee Company would be issued to the equity shareholders of Transferor Company respectively;

In this connection, I, Bhavesh M Rathod, Registered Valuer-Securities or Financial Assets, have been appointed to recommend the fair equity share exchange ratio.

## 2. Background of the Companies.

#### Lyka Exports Limited

Private & Confidential

Lyka Exports Limited is in the field of marketing and distribution of Generic Pharmaceutical Formulations pan India & across various segments

#### Further Details of the Company:

ON:	US1100G/1992PLC023975
Company / LLP Name	LYKA EXPORTS LIMITED
ROC Code	RoC-Ahmedabad
Registration Number	023975
Company Category	Company limited by Shares
Company Subcategory	Non-govt company
Class of Company	Public
Authorised Capital (Rs)	90000000
Paid up Capital (Rs)	73954240
Number of Members (Applicable in case of company without Share Capital)	o .
Date of Incorporation	04/12/1992
Registered Address	PLOT NO C/4/10/B/2ND FLOOR ADARSH INDUSTRIAL COMPLEX OPP:S E I ANKLESHWAER BHARUCH GJ 393002 IN
Whether listed or not	Unlisted
Date of last AGM	23/07/2021
Date of Balance Sheet	31/03/2021
Company Status (for effling)	Active

Fair Value Report 4 | Pago

## Directors and Key Managerial Persons:

DIN/PAN	Name	Begin date	Designation
0000555709	Vinod Shridhar Shanbhag	05/08/2019	Director
0001516156	Kunal Narendra Gandhi	07/07/2014	Director
0007632732	Piyush Girishchandra Hindia	31/07/2020	Director
AWNPM4421C	Ameya Tulshidas Masurker	27/12/2021	Company Secretary

#### Shareholding Pattern as on 30th June, 2022:

Name of Shareholders	Total	* Holding
M/s Lyka Labs Limited	53,83,636	72.80%
M/s Enai Trading and Investment Private Limited	3,85,600	5.21%
N. I. Gandhi HUF	17,700	0.24%
I P Gandhi	3,200	0.04%
Mr. Narendra I. Gandhi	8,640	0.12%
Mrs. Nehal N. Gandhi	9,600	0.13%
Mr. Kunal N. Gandhi	27,140	0.37%
MJ Desal - Trustee of Hirakun Trust	4,36,800	5.91%
NC Rathod - Trustee of Ushnal Trust	4,36,800	5.91%
Other	6,86,308	9.28%
Total	73,95,424	100.00%

Face value per share is Rs. 10/-

#### Note:

We understand that upon Part III of the Scheme being effective, the equity shares of LEL held by LLL shall stand cancelled automatically.

## Lyka Labs Limited

Lyka Labs Limited is engaged in the business of manufacturing and marketing of pharmaceutical products

Lyka Labs Limited holds 72.8% shares in Lyka Exports Limited. The equity shares of Lyka Labs Limited are listed on both NSE and BSE.

Company URL: - https://www.lykalabs.com/

Private & Confidential

Fair Value Report

urther Details of the Company:	
CIN	L24230Gi11976PLC008738
Company / LLP Name	LYKA LABS LIMITED
ROC Code	RoC-Ahmedabad
Registration Number	006788
Company Category	Company limited by Shares
Company Subcategory	Non-govt company
Class of Company	Public
Authorised Capital (Rs)	500000000
Paid up Capital (Rs)	286900000
Number of Members (Applicable in case of company without Share Capital)	0.
Date of Incorporation	29/12/1976
Registered Address	4801/8 & 4802/A GIDC INDUSTRIAL ESTATE ANKLESHWAR GJ 393002 IN
Whether listed or not	Listed
Date of last AGM	01/08/2022
Date of Balance Sheet	31/03/2022
Company Status (for e-filing)	Active

Directors and Key Managerial Persons:

rim rim But ind i Ci socio:		
Name	Begin date	Designation
Nehal Narendra Gandhi	04/02/1995	Director
Sandeep Padmakant Parikh	01/11/2019	Director
	01/01/2016	CEO(KMP)
Kunal Narendra Gandhi	12/02/2019	Managing Director
	01/07/2014	CFO(KMP)
Yogesh babulai shan	12/02/2020	Director
Dhara Pratik Shah	04/08/2021	Additional Director
Plyush Girishchandra Hindia	12/02/2020	Company Secretary
	Nehal Narendra Gandhi Sandeep Padmakant Parikh Kunal Narendra Gandhi Yogesh Babulai Shah Dhara Pratik Shah	Name         Begin date           Nehal Narendra Gandhi         04/02/1995           Sandeep Padmakant Parikh         01/11/2019           Kunal Narendra Gandhi         12/02/2019           Yogesh Babulai Shah         01/07/2014           Dhara Pratik Shah         04/08/2021

Shareholding Pattern as on 30th June, 2022:

Promoters		
(A) Promoter & Promoter Group	Shares	% of Total shares
Kunal Gandhi	1,018,376.00	3.55%
Nehal Gandhi	1,157,453.00	4.03%
Narendra Gandhi	1,167,629.00	4.07%
Narendra Gandhi HUF	1,400,776.00	4.88%
LYKA Generics Limited (Formerly known as Lyka Animal Healthcare Limited)	12,100.00	0.04%
ENAI Trading and investment Pvt Ltd	993,827.00	3.46%
Bhawna Godha	6,000.00	0.02%
Neetu Godha	10,000.00	0.03%
Usha Premchand Godha	10,686.00	0.04%
Premchand Godha	10,900.00	0.04%
Pranay Godha	300,000.00	1.05%

Private & Confidential

Fair Value Report

Ipca Laboratories Limited	7,624,923.00	26.58%
(8) Public		
Institutions	13,64,167.00	4.75%
Non - Institutions		
- Individuals	1,11,47,960.00	38.85%
- Others	24,65,203.00	8.59%
Total	28,690,000.00	100.00%

Face value per share is Rs. 10/-

## 3. Exclusions and Limitations

Our report is subject to the scope limitations detailed hereinafter. As such, the report is to be read in totality, and not in parts, and in conjunction with the relevant documents referred to herein.

No investigation of the Companies' claim to title of assets has been made for the purpose of this valuation and their claim to such rights has been assumed to be valid. No consideration has been given to liens or encumbrances against the assets, beyond the loans disclosed in the accounts. Therefore, no responsibility is assumed for matters of a legal nature.

Our work does not constitute an audit or certification of the historical financial statements / prospective results, including the working results of the Companies referred to in this report, and should not be construed as such. Accordingly, we are unable to and do not express an opinion on the fairness or accuracy of any financial information referred to in this report. Valuation analysis and results are specific to the purpose of valuation mentioned in the report and is as per the agreed terms of our engagement. It may not be valid for any other purpose or as at any other date. Also, it may not be valid if done on behalf of any other entity.

A valuation of this nature involves consideration of various factors, including those impacted by prevailing market trends, in general, and industry. This report is issued on the understanding that the management of the Companies have drawn our attention to all the matters, which they are aware of, concerning the financial position of both the Companies and any other matter, which may have an impact on our opinion, on the fair value of the shares of the Companies including any significant changes that have taken place or are likely to take place in the financial position of the Companies, subsequent to the Appointed Date for the proposed merger. We have no responsibility to update this report for events and circumstances occurring after the date of this report.

In the course of the valuation, we were provided with both written and verbal information. We have however, evaluated the information provided to us by the Companies through broad inquiry, analysis and review, but have not carried out a due diligence or an audit of the information provided for the purpose of this engagement. Public information, estimates, industry and statistical information relied upon in this report have been obtained from sources considered by us to be reliable. However, we have not independently verified such information and make no representation as to the accuracy or completeness of such

Private & Confidential

Fair Value Report

information from or provided by such sources. Our conclusions are based on the assumptions, forecasts and other information given by/on behalf of the Companies. We assume no responsibility for any errors in the above information furnished by the Companies and its consequential impact on the present exercise.

Our report should not be construed as our opining or certifying the compliance of the proposed merger with the provisions of any law, including companies, taxation and capital market related laws, or as regards any legal implications or issues arising from such proposed merger.

This report is prepared only in connection with the proposed merger, exclusively for the use of the Companies and for submission to any regulatory/statutory authority, as may be required under any applicable law.

Any person/party intending to provide finance/invest in the shares/businesses of any of the Companies, shall do so, after seeking their own professional advice and after carrying out their own due diligence procedures to ensure that they are making an informed decision.

It is to be noted that any reproduction, copying or otherwise quoting of this report or any part thereof, other than in connection with the proposed merger, as aforesaid, can be done only with our prior permission in writing.

The fee for the engagement and this report is not contingent upon the results reported.

Neither Bhavesh M Rathod, or its employees, nor any of their agents, make any representation or warranty, express or implied, as to the accuracy, reasonableness or completeness of the information, based on which the valuation is carried out. All the aforestated parties expressly disclaim any and all liability for or based on or relating to any such information contained in the valuation.

## 4. Approach & Methodology

The valuation methodologies used by registered valuer to arrive at the value attributable to the equity shareholders of Lyka Labs Limited and Lyka Exports Limited are discussed hereunder:

## 1. Asset Approach:

The value arrived at under this approach is based on the audited financial statements of the business and may be defined as Shareholders' Funds or Net Assets owned by the business. The balance sheet values are adjusted for any contingent liabilities that are likely to materialise.

The Net Asset Value is generally used as the minimum break-up value for the transaction since this methodology ignores the future return the assets can produce and is calculated using historical accounting data that does not reflect how much the business is worth to someone who may buy it as a going concern.

Private & Confidential

Fair Value Report

#### 2. Market Approach:

## Comparable Company Market (CCM) Multiple Method

Under this methodology, market multiples of comparable listed companies are computed and applied to the business being valued in order to arrive at a multiple based valuation. The difficulty here in the selection of a comparable company since it is rare to find two or more companies with the same product portfolio, size, capital structure, business strategy, profitability and accounting practices.

Whereas no publicly traded company provides an identical match to the operations of a given company, important information can be drawn from the way comparable enterprises are valued by public markets. In case of early stage company and different business model the problem aggravates further.

#### Market Price Method

The market price of an equity share as quoted on a stock exchange is normally considered as the value of the equity shares of that company where such quotations are arising from the shares being regularly and freely traded in, subject to the element of speculative support that may be inbuilt in the value of the shares. But there could be situations where the value of the shares as quoted on the stock market would not be regarded as a proper index of the fair value of the share especially where the market values are fluctuating in a volatile capital market.

In the present case, equity shares of LLL are listed on NSE, which are widely held, regularly and frequently traded with reasonable volume on the exchange. We have therefore used the market price approach to value the equity shares of LLL.

Equity shares of LEL are not listed on any stock exchange. We have therefore not considered the market price method to determine the fair value of equity shares of LEL.

Since in the subject case equity shares of a listed company i.e. LLL would be issued to the shareholders of unlisted company i.e. LEL, the minimum price at which shares are to be issued is prescribed under Securities and Exchange Board of India (Issue of Capital and Disclosure Requirements) Regulation, 2018 issued vide notification No. SEBI/LAD-NRO/GN/2018/31 dated 11 September 2018 and as amended from time to time. The regulation reads as under:

The price of equity shares to be issued shall be determined by Regulation 164. The relevant extract of the regulations is:

Regulation 164 (Pricing of frequently traded shares)

(1) If the equity shares of the issuer have been listed on a recognised stock exchange for a period of 90 trading days or more as on the relevant date, the price of the equity shares to be allotted pursuant to the preferential issue shall be not less than higher of the following:

(a) the 90 trading days valume weighted average price of the related equity shares quated on the recognised stock exchange preceding the relevant date; or

Private & Confidential

Fair Value Report

9 Page

(b) the 10 trading days volume weighted average price of the related equity shares quoted on the recognised stock exchange preceding the relevant date.

The relevant date for the purpose of computing the price of the equity shares of LLL has been considered to be the date of the board meeting of LLL approving the Scheme in accordance with the SEBI Circulars relating to schemes of arrangement. We have therefore considered the prices upto a day prior to the relevant date i.e. price upto 09 July 2022 have been considered, to ensure that the price of LLL shares being considered for the exchange are not less than the minimum price arrived under the above formula prescribed under Regulation 164.

#### 3. Income Approach:

#### Discounted Cash Flows - ("DCF")

DCF uses the future free cash flows of the company discounted by the firm's weighted average cost of capital (the average cost of all the capital used in the business, including debt and equity), plus a risk factor measured by beta, to arrive at the present value.

Beta is an adjustment that uses historic stock market data to measure the sensitivity of the Company's cash flow to market indices, for example, through business cycles.

The DCF method is a strong valuation tool, as it concentrates on cash generation potential of a business. This valuation method is based on the capability of a company to generate cash flows in the future. The free cash flows are projected for a certain number of years and then discounted at a discount rate that reflects a Company's cost of capital and the risk associated with the cash flows it generates. DCF analysis is based mainly on the following elements:

- · Projection of financial statements (key value driving factors)
- The cost of capital to discount the projected cash flows.

Lyka Labs Limited is a listed company and since the information related to future financial projections of the Company is price sensitive in nature, we were not provided with the financial projections of these Companies by the Management. We have therefore not used DCF method to determine the fair value of the equity shares of Lyka Labs Limited.

Lyka Exports Limited is a profit making company and generates surplus cash. Going forward as well, Lyka Exports Limited is expected to make profits and generate surplus cash in future. We have therefore used DCF method to determine the fair value of the equity shares of Lyka Exports Limited.

#### Valuation Methodology

The application of any particular method of valuation depends on the purpose for which the valuation is done. Although different values may exist for different purposes, it cannot be too strongly emphasized that a valuer can only arrive at one value for one purpose.

In the instant case, based on the nature of business of the Company, availability of data and generally acceptable valuation methodologies, we have valued the Equity Shares of Lyka Exports Limited as on 9th July 2022 as per the DCF method for our analysis. For Lyka labs Limited being a listed Company, we have considered valuation a per regulation 164 of

Private & Confidential

Fair Value Report

Securities and Exchange Board of India (Issue of Capital and Disclosure Requirements)
Regulations, 2018 to arrive at fair value of equity shares.

Our choice of methodology and valuation has been arrived using usual and conventional methodologies adopted for purposes of a similar nature and our reasonable judgment, in an independent and bona fide manner based on our previous experience of assignments of similar nature.

Refer Annexures for working.

## 4. Sources of Information

For the purpose of the valuation exercise, we have relied upon the following sources of information provided by the management.

#### Lyka Exports Limited

- Details of Shareholding and numbers of Equity Shares as on valuation date of Lyka Exports Limited
- Projected financial statements of Lyka Exports Limited for period of 5 years from FY23 to EY27
- c) Other relevant details regarding the Companies, such as their history, their promoters, past and present activities, other relevant information and data including information in the public domain.

#### Lyka Labs Limited

 Historical Data of Trading Price and Volume traded of the stock on National Stock Exchange of India Ltd.

Further, we have also been informed by the Company that

- The Equity Shares of the Company are listed on the National Stock Exchange of India Limited and Bombay Stock Exchange Limited.
- The Equity Shares are frequently traded on National Stock Exchange of India Ltd. and meet the definition of Frequently traded shares as per Securities and Exchange Board of India (Issue of Capital and Disclosure Requirements) Regulations, 2018, as amended.
- 3) The Company is proposing to seek approval of Board of Directors on 8<sup>th</sup> August 2022 to approve the proposed merger/amalgamation of Lyka Exports Ltd, a subsidiary with Lyka Labs Ltd, Holding Company. Hence, the relevant date for the purpose of valuation of shares is considered as 9<sup>th</sup> July 2022.
- Historical Data of Trading Price and Volume traded of the stock of Lyka Labs Limited on National Stock Exchange of India Ltd.
- Other relevant details regarding the Companies, such as their history, their promoters, past and present activities, other relevant information and data including information in the public domain.

Such other information and explanations as we required, and which have been provided by the management of the Companies. We have relied on the representations made to us by the Private & Confidential

Fair Value Report

11 | Pair to

## Bhavesh M Rathod

Registered Valuer - Securities or Financial Assets

management, including financial information, significant transactions and events occurring subsequent to the balance sheet date. We have assumed such representations to be reliable and our conclusions are dependent on such information being complete and accurate in all material respects.

(This space in intentionally left blank)

Private & Confidential

Fair Value Report

# 5. Determination of Exchange/Swap Ratio

The share exchange ratio has been arrived at on the basis of a relative (and not absolute) equity value of the Transferor company and Transferoe company for the proposed scheme of merger based on the various methodologies mentioned herein earlier. Suitable rounding off have been carried out wherever necessary to arrive at the recommended share exchange

Refer Annexure 1 for value per share under different methods prescribed and the share exchange ratio.

In light of the above and on a consideration of all the relevant factors and circumstances as discussed and outlined herein above including scope, limitations and assumptions describe in this report and the engagement letter, we recommend the share exchange ratio as follows:

To the equity shareholders of LEL:

23 (Twenty Three) equity share of LLL having face value of INR 10 each fully paid up shall be issued for every 100 (Hundred) equity shares held in LEL having face value of INR 10 each fully paid up.

	LLL (Transferee Company)		LEL (Transferor Company)		
Valuation Approach					
	Value Per Share (INR)	Weight	Value Per Share (INR)	Weight	
Asset Approach	0.00	0%	0.00	0%	
Income Approach (*)	0.00	0%	34.40	100%	
Market Approach	0.00	0%	0.00	0%	
As per Regulation 164(1) of SEBI (ICDR) Regulations, 2018 (*)	149.47	100%	NA	0%	
Fair Value Per Share	149.47		34,40		
Exchange Ratio		0.	23		

Swap Ratio

For every 100 shares of Lyka Exports Limited, 23 shares of Lyka Labs Limited will be issued

RV REGN, No. HBI / RV / 05 / 2019 / 10708

(\*) Refer Annexures

Issued under my hand

Yours faithfully

Bhavesh M Rathod Chartered Accountants

M No: 119158

Registered Valuer - Securities or Financial Assets

(Reg No: IBBI/RV/06/2019/10708)

Place: Mumbai Date: 06/08/2022

UDIN: 22119158AOLDBN9980

Private & Confidential

Fair Value Report

## 6. Annexure 1

## Lyka Labs Limited

Pricing of frequently traded shares as per Regulation 164 (1) of Securities And Exchange Board Of India (Issue Of Capital And Disclosure Requirements) Regulations, 2018

Method		in INR
90 trading days' volume weighted average price	A	149.47
10 trading days' volume weighted average price	8	118.90
Higher of A & B	c	149.47

## Volume Weighted Average price for 90 trading days

	Date	No. of Sharez Traded	Total Turnover Traded (Rs.)
1	08-Jul-22	30,771	36,67,405.25
2	07-Jul-22	46,139	55,75,664.95
3	06-Jul-22	1,05,798	1,26,81,148.80
4	05-Jul-22	2,40,855	2,95,64,152.65
5	04-Jul-22	27,065	30,94,061.65
6	01-Jul-22	21,305	23,89,789.75
7	30-Jun-22	65,754	74,34,026.40
8	29-Jun-22	44,244	51,92,055.75
9	28-Jun-22	98,734	1,12,67,215.75
1.0	27-Jun-22	56,935	68,34,166.00
11	24-Jun-22	39,732	46,85,373.60
12	23-Jun-22	1,80,489	2,15,08,768.10
13	22-Jun-22	87,617	97,29,890.80
14	21-Jun-22	1,32,106	1,43,93,104.75
15	20-Jun-22	2,61,200	2,97,86,494.65
16	17-Jun-22	69,551	80,76,677.50
1.7	16-Jun-22	79,212	97,15,886.80
18	15-Jun-22	1,21,453	1,53,69,633.40
19	14-Jun-22	1,82,259	2,29,42,031.55
20	13-Jun-22	56,413	71,63,788.10
21	10-Jun-22	1,55,192	2,01,46,395.95
22	09-Jun-22	1,11,702	1,39,40,247.10
23	08-Jun-22	62,289	74,99,277.40
24	07-Jun-22	1,55,050	1,87,61,570.20
25	06-Jun-22	2,75,448	3,36,00,255.50
26	03-Jun-22	66,898	79,20,045.15
27	02-Jun-22	96,850	1,15,81,725.90
28	01-Jun-22	76,243	93,87,218.80
29	31-May-22	86,206	1,04,24,327.80

Private & Confidential

Fair Value Report

14 | PRH #

Bhavesh M Rathod Registered Valuer - Securities or Financial Assets

30	30-May-22	2,70,816	3,41,43,933.20
31	27-May-22	41,270	49,86,004.50
32	26-May-22	95,118	1.10,40,525.65
33	25-May-22	1,61,425	1,96,85,470.00
34	24-May-22	82,191	1,06,40,755.85
35	23-May-22	1,78,466	2,39,73,584.70
36	20-May-22	2,71,501	3,93,46,154.95
37	19-May-22	1,96,003	2,85,51,178.00
38	18-May-22	38,810	57,55,528.00
39	17-May-22	6,595	9,31,548.75
40	16-May-22	18,312	24,58,513.05
41	13-May-22	40,284	51,60,046.90
42	12-May-22	1,03,009	1,26,97,602.40
43	11-May-22	1,31,048	1,71,38,126.15
44	10-May-22	1,90,688	2,73,87,733.75
45	09-May-22	31,079	46,72,694,40
46	06-May-22	1,80,341	2,73,51,629.50
47	05-May-22	49,720	80,19,815.30
48	04-May-22	2,77,971	4,55,15,116.00
49	02-May-22	51,412	79,55,434.8
50	29-Apr-22	87,476	1,42,11,303.0
51	28-Apr-22	51,100	88,73,689.3
52	27-Apr-22	82,363	1,45,80,595.8
53	26-Apr-22	83,425	1,49,59,833.6
54	25-Apr-22	95,390	1,71,67,627.7
55	22-Apr-22	91,672	1,68,18,844.8
56	21-Apr-22	91,167	1,69,35,797.7
57	20-Apr-22	94,153	1,74,25,847.3
58	19-Apr-22	1,51,426	2,82,33,998.2
59		1,02,376	1,94,84,294.0
	18-Apr-22		
60	13-Apr-22	3,28,441	6,40,64,962.7
61	12-Apr-22	4,56,744	8,54,27,758.9
62	11-Apr-22	10,34,285	20,60,36,385.3
63	DB-Apr-22	3,55,449	6,28,13,738.70
65	07-Apr-22	5,98,595	10.23,07,660.9
66	06-Apr-22	9,949	16,36,610.50
67	05-Apr-22 04-Apr-22	7,263	11,38,112.10
68	01-Apr-22	23,991	35,80,656.75
69	31-Mar-22	76,653	1,07,53,778.05
70	30-Mar-22	36,967	50,31,070.90
71	29-Mar-22	2,71,049	3,69,51,862.90
72		1,41,224	1,91,34,858.65
	28-Mar-22	1,40,959	1,96,63,424.90
73	25-Mar-22	1,98,400	2,77,47,558.90
74	24-Mar-22	65,373	91,63,977.70
75	23-Mar-22	91,836	1,29,69,671.55
76	22-Mar-22	1,17,289	1,63,35,578.35
77	21-Mar-22	47,813	65,05,779.80

# Bhavesh M Rathod Registered Valuer – Securities or Financial Assets

78	17-Mar-22	75,444	1,04,93,845.30
79	16-Mar-22	58,166	81,12,655.75
80	15 Mar 22	92,849	1,30,30,477.60
81	14-Mar-22	69,614	97,09,968.30
82	11-Mar-22	29,823	41,40,414.75
83	10-Mar-22	47,461	67,39,869.45
84	09-Mar-22	78,476	1,12,15,438.60
85	OB-Mar-22	82,905	1,10,78,464.90
86	07-Mar-22	37,700	50,02,390.25
87	04-Mar-22	1,10,845	1,51,62,264.65
88	03-Mar-22	1,74,323	2,44,93,059.80
89	02-Mar-22	80,312	1,16,10,552.45
90	28-Feb-22	47,944	67,42,634.20
	Total	1,13,68,253	1,69,92,30,701.25

Total Turnover	1,69,92,30,701.25
Total No. of Shares traded	1,13,68,253
Volume Weighted Average Price for 90 trading Days	149.47

# Volume Weighted Average Price for 10 trading Days

Sr. No.	Date	No. of Shares Traded	Total Turnover Traded (Rs.)
1	08-Jul-22	30,771	36,67,405
2	07-Jul-22	46,139	55,75,665
3	06-Jul-22	1,05,798	1,26,81,149
4	05-Jul-22	2,40,855	2,95,64,153
5	04-Jul-22	27,065	30,94,062
6	01-Jul-22	21,305	23,89,790
7	30-Jun-22	65,754	74,34,026
8	29-Jun-22	44,244	51,92,056
9	28-Jun-22	98,734	1,12,67,216
10	27-Jun-22	56,935	68,34,166
	Total	7,37,600	8,76,99,686.95

Total Turnover	8,76,99,686.95
Total No. of Shares traded	7,37,600.00
Volume Weighted Average Price for 10 trading Days	118.90

Private & Confidential

Fair Value Report

## 7. Annexure 2

## Lyka Exports Limited

Discounted Cash Flows

We have been provided with the business projection of the Company for Five years by the Management, which we have considered for our Analysis. Accordingly, the projected free cash flows to Equity ("FCFF") based on these financial statements is set out below:

(INR Million)

Number of Months			12	12	12	219
Particulars		FY25	FY24	FY25	FY26	FY27
EBITDA		14,76	20,38	26,11	32.81	40.66
Less: Adjusted Taxes		3.78	5.22	6.69	8.41	10.42
евп		10.98	15.16	19.42	24.40	30.24
Add: Depreciation		5.97	5.97	5.97	5.97	5.97
Less: Capex		0,00	0.00	0.00	0.00	0.00
(Increase)/ decrease in working capital		6,94	0.83	0.83	0.98	1.10
Free cash flow to firm ('FCFF')		23.89	21.96	26.23	31.36	37.3
Annual factor		0.73	1.00	1.00	1.00	1.00
Discounting period (end year)		0.73	1.73	2.73	3.73	4.7
Adjusted FCFF		17.41	21.96	26.23	31.36	37.38
PV factor	13.36%	0.91	0.81	0.71	0.63	0.55
PV of FCFF		15.89	17.68	18.62	19.64	20.65

PV of FCFF for the horizon period	92.49	٨
FCFE for terminal year	31.42	
WACC	13.36%	
Perpetuity Growth	3.00%	
Capitalisation Rate	10.36%	
Gross terminal value	303.17	
PV factor	0.55	
PV of terminal value	167.52	8
Enterprise value	260.01	A+B
Less: Debt and Debt-like item	-6.00	
Add: Investment	0.25	
Add: Cash & Bank	0.12	
Fair Value of Equity	254.38	
No of Share	73,95,424	

Private & Confidential

Fair Value Report

Value Per Share (in INR	34,40
Assumptions	
WACC	13.36 %
Cost of Equity	13.16 %
Cost of Debt	19.47 %
Cost of Debt (Post Tax)	14.48 %
Risk free rate (Rf)	7.17 %
Market Return (Rm)	11.68 %
Long Term Growth Rate	2.00 %
Beta	0.74
Tax Rate	25.63 %
Equity Weightage	84.47 %

15.53 %

#### Terminal Value

Debt Weightage

The terminal value refers to the present value of the business as a going concern beyond the period of projections up to infinity. This value is estimated by taking into account expected growth rates of the business in future, sustainable capital investments required for the business as well as the estimates growth rate of the industry and economy. Based on dynamics of the sector and discussions with the Management we have assumed a terminal growth rate of 3.00 % for the Company beyond the projections periods. The cash flows of Rs. 31.42 Million have been used to determine the terminal value. Based on these assumptions the terminal value has been calculated at Rs. 303.17 Million.

Using these cash flows and a discount rate of 13.36 %, we estimate the equity value of the Company Rs. 254.38 Million.

#### Discount Factor

Discount Factor considered for arriving at the present value of the Free Cash Flows to the Firm ("FCFF") is the WACC.

The Weighted Average Cost of Capital ("WACC") is based on the proportionate weights of each component of the source of capital, i.e. weighted average of The Cost of Equity ("COE") & The Cost of Debt ("COD") wherein the ratio of Equity/Debt on total capital is the proportionate weights

WACC: COE \* Equity Weightage of total Capital + COD \* Debt Weightage of total Capital

## The Cost of Equity ("COE")

The cost of equity is computed using the capital asset pricing model (CAPM) using the formula shown below.

rE = rf + B (rM - rf) + CSP

Where,

Private & Confidential

Fair Value Report

18 Page

rf = Risk free rate;

rM =Market return;

B = sensitivity of the index to the market / measure of market risk

CSP - Company Specific Risk

	Rate	Source
Risk free return (rf)	7.17.%	5-year government bond yield
Market Return (Rm)	11.58%	855-55NSEX Average Market Rate of Return over the last 5 years
Measure of market risk(0)	0.74	Based on Average Levered Beta value of RSE-SENSEX
Company Specific Risk	2.63 %	Contingency of revenues, projected high profitability, achievability of projections

Based on the above parameters, the Cost of Equity has been calculated at 13.16 %.

#### The Cost of Debt ("COD")

The Cost of Debt ("COD") is the current or expected cost of borrowing funds for the company or firm to fund its assets. The Cost of Debt considered for DCF Method of Valuation is always post Tax.

The Cost of Debt is calculated using the formula below:

Post - COD = Pre - COD \* (1 - Tax Rate)

Where,

Post - COD = Post Tax Cost of Debt

Pre - COD + Pre Tax Cost of Debt

Tax Rate = Marginal Tax Rate for the firm

	Rate
Pre - Tax COD	19.47 %
Tax Bate	25.63 %
Post - Tax COD	54.48 %

Based on the above parameters, the Cost of Debt has been calculated at 19.47 %

## Debt & Equity Weightage

#### Particulars

Portinulars	% Weightinger
Debt	15.53 %
Equity	84.47%
Tetal	100,00 %

The debt to total capital ratio has been taken as target debt to total capital ratio as of FY22

Private & Confidential

Fair Value Report

Date: 24th November 2022

To,

Kunal Narendra Gandhi, Managing Director, Lyka Labs Limited, 4801/8 & 4802/A, GIDC Industrial Estate, Ankleshwar, Gujarat-393002

Kunai Narendra Gandhi, Director, Luka Exports Limited

Lyka Exports Limited, Plot No C/4/10/B/2nd Floor, Adarsh Industrial Complex,

Gujarat-393002 India

India.

Dear Sir(s)/ Madam(s),

Sub: Addendum to our valuation report dated 06th August, 2022 recommending fair equity share exchange ratio for the proposed merger of Lyka Exports Limited with Lyka Labs Limited.

We, Bhavesh Rathod, Chartered Accountants, had been appointed vide our Engagement to recommend the fair equity share exchange ratio for the proposed merger of Lyka Exports Limited ("LEL" or The 'Transferor Company') with Lyka Labs Limited ("LLL" or The 'Transferoe Company').

Pursuant to the same, we had issued the valuation report dated C6th August, 2022 with UDIN: 22119158AOLDBN9980 ('Valuation Report') for the purpose of complying with relevant provisions of the Securities and Exchange Board of India ('SEBI') and to the extent mandatorily required under any applicable laws of India. This Addendum Report shall be read in conjunction to the Valuation Report. All other contents mentioned in the main report shall remain unchanged.

We understand from the management of the Company has requested us to provide recommendation on fair equity share exchange ratio considering Audited Financial Statements as on 30<sup>th</sup> September, 2022 of the Transferor Company and Limited Review Report as on 30<sup>th</sup> September, 2022 of the Transferoe Company for the proposed merger.

In relation to the above, we are issuing this addendum to our Valuation Report dated 06th August, 2022 on the fair equity share exchange ratio after considering the Audited Financial Statements and Limited Review Report as on 30th September, 2022 as mentioned aforesaid. Our recommendation of fair equity share exchange ratio is provided herein below:

RV REGN. No.

BBI / RV / 06 /
2019 / 10708
(Securities or Financial Assets)

#### Recommendation:

In case of the proposed merger of the Transferor Company with the Transferee Company, following is the computation of fair equity share exchange ratio:

	Computation of Share I	xchango Rat	tio		
Valuation Approach	ttt		LEL (Transferor Company)		
	(Transferee Compa	my)			
	Value Per Share (INR)	Weight	Value Per Share (INR)	Weight	
Asset Approach	0.00	0%	0.00	0%	
ncome Approach (*)	0.00	0%	34.71	100%	
Market Approach	149.47	100%	NA NA	0%	
Fair Value Per Share	149,47 34,71				
Exchange Ratio	0.23				

#### Swap Katio

For every 100 shares of Lyka Exports Limited, 23 shares of Lyka Labs Limited will be issued

(\*) Refer Annexures

#### Fair Equity Share Exchange Ratio Conclusion:

23 (Twenty Three) equity share of LLL having face value of INR 10 each fully paid up shall be issued for every 100 (Hundred) equity shares held in LEL having face value of INR 10 each fully paid up.

We believe that this addendum must be considered as a whole, along with the Valuation Report. This Addendum Report shall be read in totality and in conjunction with the Valuation Report, reading of selected portions of our report could lead to undue emphasis on any particular factor.

RV REGN. No. IBBI / RV / 06 / 2019 / 10708 (Securities or

Yours faithfully

Bhavesh M Rathod Chartered Accountants

M No: 119158

Registered Valuer - Securities or Financial Assets (Registration No: IBBI/RV/06/2019/10708)

Date: 24/11/2022

22119158BEANDE8485

## 1. Approach & Methodology:

#### 1. Market Approach:

#### Market Price Method:

The market price of an equity share as quoted on a stock exchange is normally considered as the value of the equity shares of that company where such quotations are arising from the shares being regularly and freely traded in, subject to the element of speculative support that may be inbuilt in the value of the shares. But there could be situations where the value of the shares as quoted on the stock market would not be regarded as a proper index of the fair value of the share especially where the market values are fluctuating in a volatile capital market.

In the present case, equity shares of LLL are listed on N5E, which are widely held, regularly and frequently traded with reasonable volume on the exchange. We have therefore used the market price approach to value the equity shares of LLL.

Equity shares of LEL are not listed on any stock exchange. We have therefore not considered the market price method to determine the fair value of equity shares of LEL.

Since in the subject case equity shares of a listed company i.e. LLL would be issued to the shareholders of unlisted company i.e. LEL, the minimum price at which shares are to be issued is prescribed under Securities and Exchange Board of India (Issue of Capital and Disclosure Requirements) Regulation, 2018 issued vide notification No. SEBI/LAD-NRO/GN/2018/31 dated 11 September 2018 and as amended from time to time. The regulation reads as under:

The price of equity shares to be issued shall be determined by Regulation 164. The relevant extract of the regulations is:

Regulation 164 (Pricing of frequently traded shares)

(1) If the equity shares of the issuer have been listed on a recognised stock exchange for a period of 90 trading days or more as on the relevant date, the price of the equity shares to be allotted pursuant to the preferential issue shall be not less than higher of the following:


 (a) the 90 trading days volume weighted average price of the related equity shares quoted on the recognised stock exchange preceding the relevant date; or

(b) the 10 trading days volume weighted average price of the related equity shares quoted on the recognised stock exchange preceding the relevant date.

The relevant date for the purpose of computing the price of the equity shares of LLL has been considered to be the date of the board meeting of LLL approving the Scheme in accordance with the SEBI Circulars relating to schemes of arrangement. We have therefore considered the prices upto a day prior to the relevant date i.e. price upto 09 July 2022 have been considered, to ensure that the price of LLL shares being considered for the exchange are not less than the minimum price arrived under the above formula prescribed under Regulation 164.

#### 2. Income Approach:

Discounted Cash Flows - ("DCF")



DCF uses the future free cash flows of the company discounted by the firm's weighted average cost of capital (the average cost of all the capital used in the business, including debt and equity), plus a risk factor measured by beta, to arrive at the present value.

Beta is an adjustment that uses historic stock market data to measure the sensitivity of the Company's cash flow to market indices, for example, through business cycles.

The DCF method is a strong valuation tool, as it concentrates on cash generation potential of a business. This valuation method is based on the capability of a company to generate cash flows in the future. The free cash flows are projected for a certain number of years and then discounted at a discount rate that reflects a Company's cost of capital and the risk associated with the cash flows it generates. DCF analysis is based mainly on the following elements:

- Projection of financial statements (key value driving factors)
- · The cost of capital to discount the projected cash flows.

Lyka Labs Limited is a listed company and since the information related to future financial projections of the Company is price sensitive in nature, we were not provided with the financial projections of these Companies by the Management. We have therefore not used DCF method to determine the fair value of the equity shares of Lyka tabs Limited.

Lyka Exports Limited is a profit making company and generates surplus cash. Going forward as well, Lyka Exports Limited is expected to make profits and generate surplus cash in future. We have therefore used DCF method to determine the fair value of the equity shares of Lyka Exports Limited.

#### Valuation Methodology:

The application of any particular method of valuation depends on the purpose for which the valuation is done. Although different values may exist for different purposes, it cannot be too strongly emphasized that a valuer can only arrive at one value for one purpose.

In the instant case, based on the nature of business of the Company, availability of data and generally acceptable valuation methodologies, we have valued the Equity Shares of Lyka Exports Limited as on 9th July 2022 as per the DCF method for our analysis. For Lyka labs Limited being a listed Company, we have considered valuation a per regulation 164 of Securities and Exchange Board of India (Issue of Capital and Disclosure Requirements) Regulations, 2018 to arrive at fair value of equity shares.

Our choice of methodology and valuation has been arrived using usual and conventional methodologies adopted for purposes of a similar nature and our reasonable judgment, in an independent and bona fide manner based on our previous experience of assignments of similar nature.

Refer Annexures for working.

RV REGN. No. 100 (Securities or Financial Assets)

## 2. Annexure 1

## Lyka Labs Limited

Pricing of frequently traded shares as per Regulation 164(1) of Securities and Exchange Board of India (Issue of Capital and Disclosure Requirements) Regulations, 2018

Method		in INR
90 trading days' volume weighted average price	A	149.47
10 trading days' volume weighted average price	В	118.90
Higher of A & B	С	149.47

## Volume Weighted Average price for 90 trading days

Sr. No.	Date	No. of Shares Traded	Total Turnover Traded (Rs.)
1	08-Jul-22	30,771	36,67,405.25
2	07-Jul-22	46,139	55,75,664.95
3	06-Jul-22	1,05,798	1,26,81,148.80
4	05-Jul-22	2,40,855	2,95,64,152.65
5	04-Jul-22	27,065	30,94,061.65
6	01-Jul-22	21,305	23,89,789.79
7	30-Jun-22	65,754	74,34,026.40
8	29-Jun-22	44,244	51,92,055.75
9	28-Jun-22	98,734	1,12,67,215.75
10	27-Jun-22	56,935	68,34,166.00
11	24-Jun-22	39,732	46,85,373.60
12	23-Jun-22	1,80,489	2,15,08,768.10
13	22-Jun-22	87,617	97,29,890.80
14	21-Jun-22	1,32,106	1,43,93,104.75
15	20-Jun-22	2,61,200	2,97,86,494.65
16	17-Jun-22	69,551	80,76,677.50
17	16-Jun-22	79,212	97,15,886.80
18	15-Jun-22	1,21,453	1,53,69,633.40
19	14-Jun-22	1,82,239	2,29,42,031.55
20	13-Jun-22	56,413	71,63,788.10
21	10-Jun-22	1,55,192	2,01,46,395.95
22	09-Jun-22	1,11,702	1,39,40,247.10
23	08-Jun-22	62,289	74,99,277.40
24	07-Jun-22	1,55,050	1,87,61,670.20
25	06-Jun-22	2,75,448	3,36,00,255.50
26	03-Jun-22	66,898	79,20,045.15
27	02-Jun-22	96,850	1,15,81,725.90

RV REGN. No. TO PART (Securities or Financial Assets)

28	01-Jun-22	76,243	93,87,218.80
29	31-May-22	86,206	1,04,24,327.80
30	30-May-22	2,70,816	3,41,43,933.20
31	27-May-22	41,270	49,86,004.50
32	26-May-22	95,118	1,10,40,525.65
33	25-May-22	1,61,425	1,96,85,470.00
34	24-May-22	82,191	1,06,40,755.85
35	23-May-22	1,78,466	2,39,73,584.70
36	20-May-22	2,71,501	3,93,46,154.95
37	19-May-22	1,96,003	2,85,51,178.00
38	18-May-22	38,810	57,55,523.00
39	17-May-22	6,595	9,31,543.75
40	16-May-22	18,312	24,58,513.05
41	13-May-22	40,284	51,60,046.90
42	12-May-22	1,03,009	1,26,97,602.40
43	11-May-22	1,31,048	1,71,38,126.15
44	10-May-22	1,90,688	2,73,87,733.75
45	09-May-22	31,079	46,72,694.40
46	06-May-22	1,80,341	2,73,51,629.50
47	05-May-22	49,720	80,19,815.30
48	04-May-22	2,77,971	4,55,15,116.00
49	02-May-22	51,412	79,55,434.85
50	29-Apr-22	87,476	1,42,11,303.00
51	28-Apr-22	51,100	88,73,689.35
52	27-Apr-22	82,383	1,45,80,595.85
53	26-Apr-22	83,425	1,49,59,833.60
54	25-Apr-22	95,390	1,71,67,627.75
55	22-Apr-22	91,672	1,68,18,844.85
56	21-Apr-22	91,167	1,69,35,797.70
57	20-Apr-22	94,153	1,74,25,347.30
58	19-Apr-22	1,51,426	2,82,33,998.20
59	18-Apr-22	1,02,376	1,94,84,294.00
60	13-Apr-22	3,28,441	6,40,64,962.75
61	12-Apr-22	4,56,744	8,54,27,758.95
62	11-Apr-22	10,34,285	20,60,36,385.35
63	08-Apr-22	3,55,449	6,28,13,738.70
64	07-Apr-22	5,98,595	10,23,07,660.95
65	06-Apr-22	9,949	16,36,610.50
66	05-Apr-22	7,263	11,38,112.10
67	04-Apr-22	23,991	35,80,656.75
68	01-Apr-22	76,653	1,07,53,778.05
69	31-Mar-22	36,967	50,31,070.90
70	30-Mar-22	2,71,049	3,69,51,862.90
71	29-Mar-22	1,41,224	1,91,34,858.65
72	28-Mar-22	1,40,959	1,96,63,424.90

RV REGN, No. IBBI / RV / 06 / 2019 / 10708 (Securities or Financial Assets)

73	25-Mar-22	1,98,400	2,77,47,558.90
74	24-Mar-22	65,373	91,63,977.70
75	23-Mar-22	91,836	1,29,69,671.55
76	22-Mar-22	1,17,289	1,63,35,578.35
77	21-Mar-22	47,813	65,05,779.80
78	17-Mar-22	75,444	1,04,93,845.30
79	16-Mar-22	58,166	81,12,655.75
80	15-Mar-22	92,843	1,30,30,477.60
81	14-Mar-22	69,614	97,09,968.30
82	11-Mar-22	29,823	41,40,414.75
83	10-Mar-22	47,461	67,39,869.45
84	09-Mar-22	78,476	1,12,15,438.60
85	08-Mar-22	82,905	1,10,78,464.90
86	07-Mar-22	37,700	50,02,390.25
87	04-Mar-22	1,10,845	1,51,62,264.65
88	03-Mar-22	1,74,323	2,44,93,059.80
89	02-Mar-22	80,312	1,16,10,552.45
90	28-Feb-22	47,944	67,42,634.20
	Total	1,13,68,253	1,69,92,30,701.25

Total Turnover	1,69,92,30,701.25
Total No. of Shares traded	1,13,68,253
Volume Weighted Average Price for 90 trading Days	149.47

## Volume Weighted Average Price for 10 trading Days

Sr. No.	Date	No. of Shares Traded	Total Turcover Traded (Rs.)
1	08-Jul-22	30,771	36,67,405
2	07-Jul-22	46,139	55,75,665
3	06-Jul-22	1,05,798	1,26,81,149
4	05-Jul-22	2,40,855	2,95,64,153
5	04-Jul-22	27,065	30,94,062
6	01-Jul-22	21,305	23,89,790
7	30-Jun-22	65,754	74,34,026
8	29-Jun-22	44,244	51,92,056
9	28-Jun-22	98,734	1,12,67,216
10	27-Jun-22	56,935	68,34,166
	Total	7,37,600	8,76,99,686.95

Total Turnover	8,76,99,685.95
Total No. of Shares traded	7,37,600.00
Volume Weighted Average Price for 10 trading Days	118.90

RV REGN. No. IBBI / RV / 06 / 2019 / 10708 (Securities or Financial Assets)

# 3. Annexure 2

# Lyka Exports Limited

Discounted Cash Flows

We have been provided with the business projection of the Company for Five years by the Management, which we have considered for our Analysis. Accordingly, the projected free cash flows to Equity ("FCFF") based on these financial statements is set out below:

(INS Million)

					111.000	- villianist
	6	12	12	12	12	
	FY23	FY24	FY25	FY26	FY27	TV
	14.13	18.74	25.23	33.04	42.42	43.70
	3.62	4.80	6.46	8.47	10.87	11.20
	10.51	13.93	18.76	24.57	31.55	32.50
	2.80	5.97	5.97	5.97	5.97	5.97
	0.00	0.00	0.00	0.00	0.00	
	3.70	0.77	0.91	1.10	1.34	-6.37
	17.01	20.68	25.65	31.65	38.86	32.10
	0.50	1.00	1.00	1.00	1.00	
	0.50	1.50	2.50	3.50	4.50	
14.31%	0.94	0.82	0.72	0.63	0.55	
	15.91	16.92	18.36	19.82	21.29	
	14.31%	14.13 3.62 10.51 2.80 0.00 3.70 17.01 0.50 0.50 0.50	FY23 FY24 14.13 18.74 3.62 4.80  10.51 13.93 2.80 5.97 0.00 0.00 3.70 0.77  17.01 20.68  0.50 1.00 0.50 1.50 14.31% 0.94 0.82	FY23 FY24 FY25 14.13 18.74 25.23 3.62 4.80 6.46  10.51 13.93 18.76 2.80 5.97 5.97 0.00 0.00 0.00 3.70 0.77 0.91  17.01 20.68 25.65  0.50 1.00 1.00 0.50 1.50 2.50 14.31% 0.94 0.82 0.72	FY23 FY24 FY25 FY26 14.13 18.74 25.23 33.04 3.62 4.80 6.46 8.47  10.51 13.93 18.76 24.57 2.80 5.97 5.97 5.97 0.00 0.00 0.00 0.00 3.70 0.77 0.91 1.10  17.01 20.68 25.65 31.65  0.50 1.00 1.00 1.00 0.50 1.50 2.50 3.50 14.31% 0.94 0.82 0.72 0.63	6         12         12         12         12           FY23         FY24         FY25         FY26         FY27           14.13         18.74         25.23         33.04         42.42           3.62         4.80         6.46         8.47         10.87           10.51         13.93         18.76         24.57         31.55           2.80         5.97         5.97         5.97         5.97           0.00         0.00         0.00         0.00         0.00         0.00           3.70         0.77         0.91         1.10         1.34           17.01         20.68         25.65         31.65         38.86           0.50         1.00         1.00         1.00         1.00           0.50         1.50         2.50         3.50         4.50           14.31%         0.94         0.82         0.72         0.63         0.55

PV of FCFE for the harizon period	92.31	٨
FCFE for terminal year	32.10	
WACC	14.31%	
Perpetuity Growth	3.00%	
Capitalisation Rate	11.31%	
Gross terminal value	283.83	
PV factor	0.55	
PV of terminal value	155.52	В
Enterprise value	247.83	A+B
Less: Debt and Debt-like item	-5.28	
Add: Investment	0.09	
Add: Cash & Bank	14.05	



Fair Value of Equity	256.69	
No of Share	73,95,424	
Value Per Share (in INR) @ Face Value - 10)	34.71	

#### Assumptions

WACC	14.31%
Cost of Equity	14.29%
Cost of Debt	19.47%
Cost of Debt (Post Tax)	14.48%
Risk free rate (Rf)	7.31%
Market Return (Rm)	12.92%
Long Term Growth Rate	3.00%
Beta	0.73
Tax Rate	25.63%
Equity Weightage	89.76%
Debt Weightage	10.24%

#### Terminal Value

The terminal value refers to the present value of the business as a going concern beyond the period of projections up to infinity. This value is estimated by taking into account expected growth rates of the business in future, sustainable capital investments required for the business as well as the estimates growth rate of the industry and economy. Based on dynamics of the sector and discussions with the Management we have assumed a terminal growth rate of 3.00 % for the Company beyond the projections periods. The cash flows of Rs. 32.10 Million have been used to determine the terminal value. Based on these assumptions the terminal value has been calculated at Rs. 283.83 Million.

Using these cash flows and a discount rate of 14.31 %, we estimate the equity value of the Company Rs. 256.69 Million.

#### Discount Factor

Discount Factor considered for arriving at the present value of the Free Cash Flows to the Firm ("FCFF") is the WACC.

The Weighted Average Cost of Capital ("WACC") is based on the proportionate weights of each component of the source of capital, i.e. weighted average of The Cost of Equity ("COE") & The Cost of Debt ("COD") wherein the ratio of Equity/Debt on total capital is the proportionate weights

WACC: COE \* Equity Weightage of total Capital + COD \* Debt Weightage of total Capital

# The Cost of Equity ("COE")

The cost of equity is computed using the capital asset pricing model (CAPM) using the formula shown below.

rE = rf + B (rM - rf) + CSP

Where, rf = Risk free rate;



rM =Market return;

B = sensitivity of the index to the market / measure of market risk

CSP - Company Specific Risk

	Rate	Source
Risk free return (rf)	7.51 %	5-year government bond yield
Market Return (Rm)	12.92 %	BSE-SENSEX Average Market Rate of Return over the last 5 years
Measure of market risk(B)	0.73	Based on Average Levered Seta value of BSE-SENSEX
Company Specific Risk	2,96 %	Contingency of revenues, projected high profitability, achievability of projections

Based on the above parameters, the Cost of Equity has been calculated at 14.29 %.

## The Cost of Debt ("COD")

The Cost of Debt ("COD") is the current or expected cost of borrowing funds for the company or firm to fund its assets. The Cost of Debt considered for DCF Method of Valuation is always post Tax.

The Cost of Debt is calculated using the formula below:

Post - COD = Pre - COD \* (1 - Tax Rate)

Where,

Post - COD = Post Tax Cost of Debt

Pre - COD + Pre Tax Cost of Debt

Tax Rate = Marginal Tax Rate for the firm

	Rate
Pre - Tax COD	19.47 %
Tax Rate	25.63 %
Post - Tax COD	14.48 %

Based on the above parameters, the Cost of Debt has been calculated at 14.48 %

## Debt & Equity Weightage

## Particulars

Particulars	% Weightage
Debt	10.24%
Equity	89.76 %
Total	100.00 %

The debt to total capital ratio has been taken as target debt to total capital ratio as of FY22.

RV REGN. No.
IBBI / RV / 06 /
2019 / 10708
(Securities or
Financial Assets)

Date: 28th December 2022

To.

India.

Kunal Narendra Gandhi, Managing Director, Lyka Labs Limited, 4801/B & 4802/A, GIDC Industrial Estate, Ankleshwar, Gujarat-393002 To,

Kunal Narendra Gandhi,

Director,

Lyka Exports Limited, Plot No C/4/10/8/2nd Floor, Adarsh Industrial Complex,

Gularat-393002

India.

Dear Sir(s)/ Madam(s),

Sub: Second Addendum to our valuation report dated 06th August, 2022 and first addendum to valuation report dated 24th November, 2022 recommending fair equity share exchange ratio for the proposed merger of Lyka Exports Limited with Lyka Labs Limited.

We, Bhavesh Rathod, Chartered Accountants, had been appointed vide our Engagement to recommend the fair equity share exchange ratio for the proposed merger of Lyka Exports Limited ('LEL' or The 'Transferor Company') with Lyka Labs Limited ('LLL' or The 'Transferee Company').

Pursuant to the same, we had issued the valuation report dated 06th August, 2022 with UDIN: 22119158AOLDBN9980 ("Valuation Report") and First addendum valuation report dated 24th November, 2022 with UDIN: 22119158BEANOE8485 for the purpose of complying with relevant provisions of the Securities and Exchange Board of India ("SEBI") and to the extent mandatorily required under any applicable laws of India. This Addendum Report shall be read in conjunction to the Valuation Report and addendum thereto. All other contents mentioned in the main report and first addendum report shall remain unchanged.

We understand, the management of the Company has requested us to provide recommendation on fair equity share exchange ratio considering Audited Financial Statements as on 30th September, 2022 of the Transferor Company and Limited Review Report as on 30th September, 2022 of the Transferoe Company for the proposed merger and to address observation raised by Stock exchange (s) to change the relevant date for the purpose of computing pricing as per the date of Board Meeting vide Securities Exchange Board of India (SEBI) Master circular dated 23th November, 2021. As represented to us the date of the board meeting of LLL approving the Scheme in accordance with the SEBI Circulars relating to schemes of arrangement is 8th Aug 2022.

In relation to the above, we are issuing this addendum to our Valuation Report dated 05<sup>th</sup> August, 2022 and First addendum valuation report dated 24<sup>th</sup> November, 2022 on the fair equity share exchange ratio after considering the Audited Financial Statements and Limited Review Report as on 30<sup>th</sup> September, 2022 as mentioned aforesaid. Our recommendation of fair equity share exchange ratio is provided herein below:

X

RV REGN. No. IBBI / RV / 06 / 2019 / 10708 (Securities or Inancial Assets)

Page

## Recommendation:

in case of the proposed merger of the Transferor Company with the Transferee Company, following is the computation of fair equity share exchange ratio:

	Computation of Share E	ichange Ra	io		
	LLL (Transferee Company)		LEL		
Valuation Approach			(Transferor Company)		
	Value Per Share (INR)	Weight	Value Per Share (INR)	Weight	
Asset Approach	0.00	0%	0.00	0%	
income Approach (*)	0.00	0%	34.71	100%	
Market Approach	145.73	100%	NA	0%	
Fair Value Per Share	146.73		34.71		
Exchange Ratio	0.23				

## Swap Ratio

For every 100 shares of Lyka Exports Limited, 23 shares of Lyka Labs Limited will be issued

(\*) Refer Annexures

## Fair Equity Share Exchange Ratio Conclusion:

23 (Twenty Three) equity share of LLL having face value of INR 10 each fully paid up shall be issued for every 100 [Hundred] equity shares held in LEL having face value of INR 10 each fully paid up.

We believe that this addendum must be considered as a whole, along with the Valuation Report. This Addendum Report shall be read in totality and in conjunction with the Valuation Report, reading of selected portions of our report could lead to undue emphasis on any particular factor.

> RV REGN. No. IBBI / RV / 08 / 19 / 10708 (Securities or Financial Assets

Yours faithfully

Bhavesh M Rathod Chartered Accountants

M No: 119158

Registered Valuer - Securities or Financial Assets (Registration No: IBBI/RV/06/2019/10708)

UDIN 2211915886JZXV9392

# 1. Approach & Methodology:

## 1. Market Approach:

#### Market Price Method:

The market price of an equity share as quoted on a stock exchange is normally considered as the value of the equity shares of that company where such quotations are arising from the shares being regularly and freely traded in, subject to the element of speculative support that may be inbuilt in the value of the shares. But there could be situations where the value of the shares as quoted on the stock market would not be regarded as a proper index of the fair value of the share especially where the market values are fluctuating in a volatile capital market.

In the present case, equity shares of LLL are listed on NSE, which are widely held, regularly and frequently traded with reasonable volume on the exchange. We have therefore used the market price approach to value the equity shares of LLL.

Equity shares of LEL are not listed on any stock exchange. We have therefore not considered the market price method to determine the fair value of equity shares of LEL.

Since in the subject case equity shares of a listed company i.e. LLL would be issued to the shareholders of unlisted company i.e. LEL, the minimum price at which shares are to be issued is prescribed under Securities and Exchange Board of India (Issue of Capital and Disclosure Requirements) Regulation, 2018 issued vide notification No. SEBI/LAD-NRO/GN/2018/31 dated 11 September 2018 and as amended from time to time. The regulation reads as under:

The price of equity shares to be issued shall be determined by Regulation 164. The relevant extract of the regulations is:

Regulation 164 (Pricing of frequently traded shares)

- (1) If the equity shares of the issuer have been listed on a recognised stock exchange for a period of 90 trading days or more as on the relevant date, the price of the equity shares to be allotted pursuant to the preferential issue shall be not less than higher of the following:
- (a) the 90 trading days valume weighted average price of the related equity shares quoted on the recognised stock exchange preceding the relevant date; or
- (b) the 10 trading days valume weighted average price of the related equity shares quoted on the recognised stock exchange preceding the relevant date.

The relevant date for the purpose of computing the price of the equity shares of LLL has been considered to be the date of the board meeting of LLL approving the Scheme in accordance with the SEBI Circulars relating to schemes of arrangement. We have therefore considered the prices upto a day prior to the relevant date i.e. price upto 08th August, 2022 have been considered, to ensure that the price of LLL shares being considered for the exchange are not less than the minimum price arrived under the above formula prescribed under Regulation 164.

# 2. Income Approach:

Discounted Cash Flaws - ("DCF")





DCF uses the future free cash flows of the company discounted by the firm's weighted average cost of capital (the average cost of all the capital used in the business, including debt and equity), plus a risk factor measured by beta, to arrive at the present value.

Beta is an adjustment that uses historic stock market data to measure the sensitivity of the Company's cash flow to market indices, for example, through business cycles.

The DCF method is a strong valuation tool, as it concentrates on cash generation potential of a business. This valuation method is based on the capability of a company to generate cash flows in the future. The free cash flows are projected for a certain number of years and then discounted at a discount rate that reflects a Company's cost of capital and the risk associated with the cash flows it generates. DCF analysis is based mainly on the following elements:

- · Projection of financial statements (key value driving factors)
- The cost of capital to discount the projected cash flows.

Lyka Labs Limited is a listed company and since the information related to future financial projections of the Company is price sensitive in nature, we were not provided with the financial projections of these Companies by the Management. We have therefore not used DCF method to determine the fair value of the equity shares of Lyka Labs Limited.

Lyka Exports Limited is a profit making company and generates surplus cash. Going forward as well, Lyka Exports Limited is expected to make profits and generate surplus cash in future. We have therefore used DCF method to determine the fair value of the equity shares of Lyka Exports Limited.

#### Valuation Methodology:

The application of any particular method of valuation depends on the purpose for which the valuation is done. Although different values may exist for different purposes, it cannot be too strongly emphasized that a valuer can only arrive at one value for one purpose.

In the Instant case, based on the nature of business of the Company, availability of data and generally acceptable valuation methodologies, we have valued the Equity Shares of Lyka Exports Limited as on 08th August, 2022 as per the DCF method for our analysis. For Lyka labs Limited being a listed Company, we have considered valuation a per regulation 164 of Securities and Exchange Board of India (Issue of Capital and Disclosure Requirements) Regulations, 2018 to arrive at fair value of equity shares.

Our choice of methodology and valuation has been arrived using usual and conventional methodologies adopted for purposes of a similar nature and our reasonable judgment, in an independent and bona fide manner based on our previous experience of assignments of similar nature.

Refer Annexures for working.



# 2. Annexure 1

# Lyka Labs Limited

Pricing of frequently traded shares as per Regulation 164 (1) of Securities and Exchange Board of India (Issue of Capital and Disclosure Requirements) Regulations, 2018

Method		in INR
90 trading days' volume weighted average price	A	146.73
10 trading days' volume weighted average price	В	133.30
Higher of A & B	C	146.73

# Volume Weighted Average price for 90 trading days

Sr. No.	Date	No. of Shares Traded	Total Turnover Traded (Rs.)
1	5-Aug-22	180257	23542831.8
2	4-Aug-22	164561	20815346.1
3	3-Aug-22	80417	10769621.6
4	2-Aug-22	116595	16119698.6
5	1-Aug-22	517306	72255721.49
6	29 Jul-22	161883	21048076.95
7	28-Jul-22	52923	6669110.2
8	27-Jul-22	93432	11810880.65
9	26-Jul-22	61134	7628832.45
10	25-Jul-22	42772	5455884.3
11	22-Jul-22	83690	10718277.55
12	21-Jul-22	35982	4683604.85
13	20-Jul-22	124454	16199733.95
14	19-Jul-22	72398	9493638.69
15	18-Jul-22	71501	9419407.4
16	15-Jul-22	105504	13936615.55
17	14-Jul-22	826124	110741922.4
18	13-Jul-22	80266	10120538.05
19	12-Jul-22	154107	19351662.5
20	11-Jul-22	49380	5785915.5
21	8-Jul-22	30771	3667405.25
22	7-Jul-22	46139	5575664.9
23	6-Jul-22	105798	12681148.8
24	5-Jul-22	240855	29564152.65
25	4-Jul-22	27065	3094061.65
26	1-Jul-22	21305	2389789.73
27	30-Jun-22	65754	7434026.4

RV REGN, No. IBBI / RV / 08 / 2019 / 10708 (Securities or Financial Assets)

Private & Confidential



SIPage

28	29-Jun-22	44244	5192055.75
29	28-Jun-22	98734	11267215.75
30	27-Jun-22	56935	6834166
31	24-Jun-22	39732	4685373.6
32	23-Jun-22	180489	21508768.1
33	22-Jun-22	87617	9729890.8
34	21-Jun-22	132106	14393104.75
35	20-Jun-22	261200	29786494.65
36	17-Jun-22	69551	8076677.5
37	16-Jun-22	79212	9715886.8
38	15-Jun-22	121453	15369633.4
39	14-Jun-22	182239	22942031.55
40	13-Jun-22	56413	7163788.1
41	10-Jun-22	155192	20146395.95
42	9-Jun-22	111702	13940247.1
43	8-Jun-22	62289	7499277.4
44	7-Jun-22	155050	18761670.2
45	6-Jun-22	275448	33600255.5
46	3-Jun-22	66898	7920045.15
47	2-Jun-22	96850	11581725.9
48	1-Jun-22	76243	9387218.8
49	31-May-22	86206	10424327.8
50	30-May-22	270816	34143933.2
51	27-May-22	41270	4986004.5
52	26-May-22	95118	11040525.65
53	25-May-22	161425	19685470
54	24-May-22	82191	10640755.85
55	23-May-22	178466	23973584.7
56	20-May-22	271501	39346154.95
57	19-May-22	196003	28551178
58	18-May-22	38810	5755523
59	17-May-22	6595	931543.75
60	16-May-22	18312	2458513.05
61	13-May-22	40284	5160046.9
62	12-May-22	103009	12697602.4
63	11-May-22	131048	17138126.15
64	10-May-22	190688	27387733.75
65	9-May-22	31079	4672694.4
66	6-May-22	180341	27351629.5
67	5-May-22	49720	8019815.3
68	4-May-22	277971	45515116
69	2-May-22	51412	7955434.85
70	29-Apr-22	87476	
71	29-Apr-22 28-Apr-22	51100	14211303 8873689.35
72	12111	82383	14580595.85
	27-Apr-22	02303	1458/595.85



73	26-Apr-22	83425	14959833.6
74	25-Apr-22	95390	17167627.75
75	22-Apr-22	91672	16818844.85
76	21-Apr-22	91167	16935797.7
77	20-Apr-22	94153	17425347.3
78	19-Apr-22	151426	28233998.2
79	18-Apr-22	102376	19484294
80	13-Apr-22	328441	64064962.75
81	12-Apr-22	456744	85427758.95
82	11-Apr-22	1034285	206036385.4
83	8-Apr-22	355449	62813738.7
84	7-Apr-22	598595	102307661
85	6-Apr-22	9949	1636610.5
86	5-Apr-22	7263	1138112.1
87	4-Apr-22	23991	3580656.75
88	1-Apr-22	76653	10753778.05
89	31-Mar-22	36967	5031070.9
90	30-Mar-22	271049	36951862.9
	Total	1701127	1856745135.90

Total Turnover	18567A5135.90
Total No. of Shares traded	12654189
Volume Weighted Average Price for 90 trading Days	146.73

# Volume Weighted Average Price for 10 trading Days

Sr. No	Date	No. of Shares Traded	Total Turnover Traded (Rs.)
1	5-Aug-22	180,257	23,542,832
2	4-Aug-22	164,561	20,815,346
3	3-Aug-22	80,417	10,769,622
4	2-Aug-22	116,595	16,119,699
5	1-Aug-22	517,306	72,255,721
6	29-Jul-22	161,883	21,048,077
7	28-Jul-22	52,923	6,669,110
8	27-Jul-22	93,432	11,810,881
9	26-Jul-22	61,134	7,628,832
10	25-Jul-22	42,772	5,455,884
	Total	1471280	196116004.10

Total Turnover	196116004:10
Total No. of Shares traded	1471280
Volume Weighted Average Price for 10 trading Days	133.90



# 3. Annexure 2

# Lyka Exports Limited

Discounted Cash Flows

We have been provided with the business projection of the Company for Five years by the Management, which we have considered for our Analysis. Accordingly, the projected free cash flows to Equity ("FCFF") based on these financial statements is set out below:

						(INR	Million)
Number of Months		- 6	12	12	12	12	
Particulars		FY23	FY24	FY25	FY26	FY27	TV
EBITDA		14.13	18.74	25.23	33.04	42.42	43.70
Less: Adjusted Taxes		3.62	4.80	6.46	8.47	10.87	11.20
EBIT		10.51	13.93	18.76	24.57	31.55	32.50
Add: Depreciation		2.80	5.97	5,97	5.97	5.97	5.97
Less: Capex		0.00	0.00	0.00	0.00	0.00	
(Increase)/ decrease in working capital		3.70	0.77	0.91	1.10	1.34	-6.37
Free cash flow to Equity ('FCFE')		17.01	20.68	25.65	31.65	38.86	32.10
Annual factor		0.50	1.00	1.00	1.00	1.00	
Discounting period (end year)		0.50	1.50	2.50	3.50	4.50	
PV factor	14.31%	0.94	0.82	0.72	0.63	0.55	
PV of FCFF		15.91	16.92	18.36	19.82	21.29	

PV of FCFE for the horizon period	92831	A
FCFE for terminal year	32.10	
WACC	14.31%	
Perpetuity Growth	3.00%	
Capitalisation Rate	11.31%	
Gross terminal value	283.83	
PV factor	0.55	
PV of terminal value	155.52	В
Enterprise value	247,83	A+8
Less: Debt and Debt-like item	-5.28	
Add: Investment	0.09	
dd: Cash & Bank	14.05	





Fair Value of Equity	256.69	
No of Share	73,95,424	
Value Per Share (in INR) @ Face Value - 10)	34.71	

#### Assumptions

WACC	14.31%
Cost of Equity	14.29%
Cost of Debt	19.47%
Cost of Debt (Post Tax)	14.48%
Risk free rate (Rf)	7.31%
Market Return (Rm)	12.92%
Long Term Growth Rate	3.00%
Beta	0.73
Tax Rate	25.63%
Equity Weightage	89.76%
Debt Weightage	10.24%

#### Terminal Value

The terminal value refers to the present value of the business as a going concern beyond the period of projections up to infinity. This value is estimated by taking into account expected growth rates of the business in future, sustainable capital investments required for the business as well as the estimates growth rate of the industry and economy. Based on dynamics of the sector and discussions with the Management we have assumed a terminal growth rate of 3.00 % for the Company beyond the projections periods. The cash flows of Rs. 32.10 Million have been used to determine the terminal value. Based on these assumptions the terminal value has been calculated at Rs. 283.83 Million.

Using these cash flows and a discount rate of 14.31 %, we estimate the equity value of the Company Rs. 256.69 Million.

#### Discount Factor

Discount Factor considered for arriving at the present value of the Free Cash Flows to the Firm ("FCFF") is the WACC.

The Weighted Average Cost of Capital ("WACC") is based on the proportionate weights of each component of the source of capital, i.e. weighted average of The Cost of Equity ("COE") & The Cost of Debt ("COD") wherein the ratio of Equity/Debt on total capital is the proportionate weights

WACC: COE \* Equity Weightage of total Capital + COD \* Debt Weightage of total Capital

## The Cost of Equity ("COE")

The cost of equity is computed using the capital asset pricing model (CAPM) using the formula shown below.

rE = rf + B (rM - rf) + CSP

Where,

of = Risk free rate;





rM =Market return;

B = sensitivity of the index to the market / measure of market risk

CSP - Company Specific Risk

	Rate	Source
Risk free return (rf)	7.31 %	5-year government bond yield
Market Return (Rm)	12.92 %	BSE-SENSEX Average Market Rate of Return over the last 5 years
Measure of market risk(8)	0.73	Based on Average Levered Beta value of 8SE-SENSEX
Company Specific Risk	2.86 %	Contingency of revenues, projected high profitability, achievability of projections

Based on the above parameters, the Cost of Equity has been calculated at 14.29 %.

## The Cost of Debt ("COD")

The Cost of Debt ("COD") is the current or expected cost of borrowing funds for the company or firm to fund its assets. The Cost of Debt considered for DCF Method of Valuation is always post Tax.

The Cost of Debt is calculated using the formula below:

Post - COD = Pre - COD \* (1 - Tax Rate)

Where,

Post - COD = Post Tax Cost of Debt

Pre - COD + Pre Tax Cost of Debt

Tax Rate = Marginal Tax Rate for the firm

	Rate
Pre - Tax COD	19.47 %
Tax Rate	25.63 %
Post - Tax COD	14.48 %

Based on the above parameters, the Cost of Debt has been calculated at 14.48 %

# Debt & Equity Weightage

## **Particulars**

Particulars	% Weightage		
Debt	10.24 %		
Equity	89,76 %		
Total	100.00 %		

The debt to total capital ratio has been taken as target debt to total capital ratio as of FY22.



RV REGN. No. IBBI/RV/05/

10 | Page

Date: 28th January 2023

To,
Kunal Narendra Gandhi,
Managing Director,
Lyka Labs Limited,
4801/8 & 4802/A,
GIDC Industrial Estate,
Ankleshwar, Gujarat-393002
India.

Yogesh Babulal Shah, Director, Lyka Exports Limited, Plot No C/4/10/B/2nd Floor, Adarsh Industrial Complex, Gujarat-393002 India.

Dear Sir(s)/ Madam(s),

Sub: Third Addendum to our valuation report dated 06<sup>th</sup> August, 2022, first addendum to valuation report dated 24<sup>th</sup> November, 2022 and Second addendum to valuation report dated 28<sup>th</sup> December 2022 recommending fair equity share exchange ratio for the proposed merger of Lyka Exports Limited with Lyka Labs Limited.

We, Bhavesh Rathod, Chartered Accountants, had been appointed vide our Engagement to recommend the fair equity share exchange ratio for the proposed merger of Lyka Exports Limited ("LEL" or The 'Transferor Company') with Lyka Labs Limited ("LLL" or The 'Transferee Company').

Pursuant to the same, we had issued the valuation report dated 06<sup>th</sup> August, 2022 with UDIN: 22119158AOLDBN9980 ('Valuation Report'), First addendum valuation report dated 24<sup>th</sup> November, 2022 with UDIN: 22119158BEANOE8485 and Second addendum valuation report dated 28<sup>th</sup> December, 2022 with UDIN: 22119158BGJZXV9392 for the purpose of complying with relevant provisions of the Securities and Exchange Board of India ('SEBF') and to the extent mandatorily required under any applicable laws of India. This Addendum Report shall be read in conjunction to the Valuation Report and addendum thereto. All other contents mentioned in the main report, first addendum and second addendum report shall remain unchanged.

We understand, the management of the Company has requested us to provide recommendation on fair equity share exchange ratio considering Audited Financial Statements as on 30<sup>th</sup> September, 2022 of the Transferor Company and Limited Review Report as on 30<sup>th</sup> September, 2022 of the Transferoe Company for the proposed merger and to address observation raised by Stock exchange (s) to change the relevant date for the purpose of computing pricing as per the date of Board Meeting vide Securities Exchange Board of India (SEBI) Master circular dated 23<sup>rd</sup> November, 2021. As represented to us the date of the board meeting of LLL approving the Scheme in accordance with the SEBI Circulars relating to schemes of arrangement is 8<sup>th</sup> August 2022.

in relation to the above, we are issuing this addendum to our Valuation Report dated 06<sup>th</sup> August, 2022, First addendum valuation report dated 24<sup>th</sup> November, 2022 and Second addendum report dated 28<sup>th</sup> December 2022 on the fair equity share exchange ratio after considering the Audited Financial Statements and Limited Review Report as on 30<sup>th</sup> September, 2022 as mentioned aforesaid. Our recommendation of fair equity share exchange ratio is provided herein below:

N.

Private & Configuration of Securities or Private or Pri

## Recommendation:

In case of the proposed merger of the Transferor Company with the Transferee Company, following is the computation of fair equity share exchange ratio:

	Computation of Share E	xchang- Rat		
INCOME IN COLUMN	ш	LEL (Transferor Company)		
Valuation Approach	(Transferee Compa			
	Value Per Share (INR)	Weight	Value Per 5hare (INR)	Weight
Asset Approach	0.00	0%	0.00	0%
Income Approach (*)	96.65	0%	34.71	100%
Market Approach	146.73	100%	NA	0%
Fair Value Per Share	146.73		34.71	
Exchange Ratio	7,414	0.2	3	

# Swap Ratio

For every 100 shares of Lyka Exports Limited, 23 shares of Lyka Labs Limited will be issued

(\*) Post the receipt of projections from the company management, the value per share using the income method values the share at Rs.96.65 as compared to Rs.146.73 using the market price method, which was lower and did not depict the fair value of the company.

In the interest of the shareholders of the listed company (Lyka Labs Limited), income method was not considered.

## Fair Equity Share Exchange Ratio Conclusion:

23 (Twenty Three) equity share of LLL having face value of INR 10 each fully paid up shall be issued for every 100 (Hundred) equity shares held in LEL having face value of INR 10 each fully paid up.

We believe that this addendum must be considered as a whole, along with the Valuation Report. This Addendum Report shall be read in totality and in conjunction with the Valuation Report, reading of selected portions of our report could lead to undue emphasis on any particular factor.

> RV REGN, No. 1881 / RV / 06 / 2019 / 10708 (Securities or

Yours faithfully

Bhavesh M Rathod Chartered Accountants

M No: 119158

Registered Valuer - Securities or Financial Assets (Registration No: IBBI/RV/06/2019/10708)

Date: 28\* January 2023 UDAN: 23/19/58BGV XKO9229

Private & Confidential

UDIN:

# 1. Approach & Methodology:

# 1. Market Approach:

#### Market Price Method:

The market price of an equity share as quoted on a stock exchange is normally considered as the value of the equity shares of that company where such quotations are arising from the shares being regularly and freely traded in, subject to the element of speculative support that may be inbuilt in the value of the shares. But there could be situations where the value of the shares as quoted on the stock market would not be regarded as a proper index of the fair value of the share especially where the market values are fluctuating in a volatile capital market.

In the present case, equity shares of LLL are listed on NSE, which are widely held, regularly and frequently traded with reasonable volume on the exchange. We have therefore used the market price approach to value the equity shares of LLL.

Equity shares of LEL are not listed on any stock exchange. We have therefore not considered the market price method to determine the fair value of equity shares of LEL.

Since in the subject case equity shares of a listed company i.e. LLL would be issued to the shareholders of unlisted company i.e. LEL, the minimum price at which shares are to be issued is prescribed under Securities and Exchange Board of India (Issue of Capital and Disclosure Requirements) Regulation, 2018 issued vide notification No. SEBI/LAD-NRO/GN/2018/31 dated 11 September 2018 and as amended from time to time. The regulation reads as under:

The price of equity shares to be issued shall be determined by Regulation 164. The relevant extract of the regulations is:

Regulation 164 (Pricing of frequently traded shares)

(1) If the equity shares of the issuer have been listed on a recognised stock exchange for a period of 90 trading days or more as on the relevant date, the price of the equity shares to be allotted pursuant to the preferential issue shall be not less than higher of the following:

(a) the 90 trading days volume weighted average price of the related equity shares quoted on the recognised stock exchange preceding the relevant date; or

(b) the 10 trading days volume weighted average price of the related equity shares quoted on the recognised stock exchange preceding the relevant date.

The relevant date for the purpose of computing the price of the equity shares of LLL has been considered to be the date of the board meeting of LLL approving the Scheme in accordance with the SEBI Circulars relating to schemes of arrangement. We have therefore considered the prices upto a day prior to the relevant date i.e. price upto 08th August, 2022 have been considered, to ensure that the price of LLL shares being considered for the exchange are not less than the minimum price arrived under the above formula prescribed under Regulation 164.

RV REGN. No.

IBBI / RV / 06 / 2019 / 10708 (Securities or Financial Assats

Private & Confidential

3 | b = # u

#### 2. Income Approach:

#### Discounted Cash Flows - ("DCF")

DCF uses the future free cash flows of the company discounted by the firm's weighted average cost of capital (the average cost of all the capital used in the business, including debt and equity), plus a risk factor measured by beta, to arrive at the present value.

Beta is an adjustment that uses historic stock market data to measure the sensitivity of the Company's cash flow to market indices, for example, through business cycles.

The DCF method is a strong valuation tool, as it concentrates on cash generation potential of a business. This valuation method is based on the capability of a company to generate cash flows in the future. The free cash flows are projected for a certain number of years and then discounted at a discount rate that reflects a Company's cost of capital and the risk associated with the cash flows it generates. DCF analysis is based mainly on the following elements:

- Projection of financial statements (key value driving factors)
- · The cost of capital to discount the projected cash flows.

Lyka Labs Limited is a listed company and after receipt of the projected financials, we estimated the value per share using the income method at Rs.96.65 per share as compared to Rs.146.73 using the market price method, which was lower and did not depict the fair value of the company. We have therefore in the interest of the shareholders of the listed company (Lyka Labs Limited) not used DCF method to determine the fair value of the equity shares of Lyka Labs Limited.

Lyka Exports Limited is a profit making company and generates surplus cash. Going forward as well, Lyka Exports Limited is expected to make profits and generate surplus cash in future. We have therefore used DCF method to determine the fair value of the equity shares of Lyka Exports Limited.

## Valuation Methodology:

The application of any particular method of valuation depends on the purpose for which the valuation is done. Although different values may exist for different purposes, it cannot be too strongly emphasized that a valuer can only arrive at one value for one purpose.

In the Instant case, based on the nature of business of the Company, availability of data and generally acceptable valuation methodologies, we have valued the Equity Shares of Lyka Exports Limited as on 08<sup>th</sup> August, 2022 as per the DCF method for our analysis. For Lyka labs Limited being a listed Company, we have considered valuation a per regulation 164 of Securities and Exchange Board of India (Issue of Capital and Disclosure Requirements) Regulations, 2018 to arrive at fair value of equity shares.

Our choice of methodology and valuation has been arrived using usual and conventional methodologies adopted for purposes of a similar nature and our reasonable judgment, in an independent and bona fide manner based on our previous experience of assignments of similar nature.

Refer Annexures for working.

1881 / RV / 06 / 2019 / 10708 (\$8curities or

# 2. Annexure 1

# Lyka Labs Limited

Pricing of frequently traded shares as per Regulation 164 (1) of Securities and Exchange Board of India (Issue of Capital and Disclosure Requirements) Regulations, 2018

Method	Section 1	in INFL
90 trading days' volume weighted average price	A	146.73
10 trading days' volume weighted average price	В	133.30
Higher of A & B	c	146.73

Volume Weighted Average price for 90 trading days

Sr. No.	Date	No. of Shares Traded	Total Turnover Traded (Rs.)
1	5-Aug-22	180257	23542831.8
2	4-Aug-22	164561	20815346.1
3	3-Aug-22	80417	10769621.6
4	2-Aug-22	116595	16119698.6
5	1-Aug-22	517306	72255721.45
6	29-Jul-22	161883	21048076.95
7	28-Jul-22	52923	6669110.2
8	27-Jul-22	93432	11810880.65
9	26-Jul-22	61134	7628832.45
10	25-Jul-22	42772	5455884.3
11	22-Jul-22	83690	10718277.55
12	21-Jul-22	35982	4683604.89
13	20-Jul-22	124454	16199733.95
14	19-Jul-22	72398	9493638.65
15	18-Jul-22	71501	9419407.4
16	15-Jul-22	105504	13936615.55
17	14-Jul-22	826124	110741922.4
18	13-Jul-22	80266	10120538.09
19	12-Jul-22	154107	19351662.5
20	11-Jul-22	49380	5785915.5
21.1	8. Jul-22	30771	3667405.25

22	7-Jul-22	46139	5575664.95
23	6-Jul-22	105798	12681148.8
24	5-Jul-22	240855	29564152.65
25	4-Jul-22	27065	3094061.65
26	1-Jul-22	21305	2389789.75
27	30-Jun-22	65754	7434026.4
28	29-Jun-22	44244	5192055.75
29	28-Jun-22	98734	11267215.75
30	27-Jun-22	56935	6834166
31	24-Jun-22	39732	4685373.6
32	23-Jun-22	180489	21508768.1
33	22-Jun-22	87617	9729890.8
34	21-Jun-22	132106	14393104.75
35	20-Jun-22	261200	29786494.65
36	17-Jun-22	69551	8076677.5
37	16-Jun-22	79212	9715886.8
38	15-Jun-22	121453	15369633.4
39	14-Jun-22	182239	22942031.55
40	13-Jun-22	56413	7163788.1
41	10-Jun-22	155192	20146395.95
42	9-Jun-22	111702	13940247.1
43	8-Jun-22	62289	7499277.4
44	7-Jun-22	155050	18761670.2
45	6-Jun-22	275448	33600255.5
46	3-Jun-22	66898	7920045,15
47	2-Jun-22	96850	11581725.9
48	1-Jun-22	76243	9387218.8
49	31-May-22	86206	10424327.8
50	30-May-22	270816	34143933.2
51	27-May-22	41270	4986004.5
52	26-May-22	95118	11040525.65
53	25-May-22	161425	19685470
54	24-May-22	82191	10640755.85
55	23-May-22	178466	23973584.7
56	20-May-22	271501	39346154.95
57	19-May-22	196003	28551178
58	18-May-22	38810	5755523
59	17-May-22	6595	931543.75
60	16-May-22	18312	2458513.05
61	13-May-22	40284	5160046.9
62	12-May-22	103009	12697602.4
63	11-May-22	131048	17138126.15
64	10-May-22	190688	27387733.75
65	9-May-22	31079	4672694.4
66	6-May-22	180341	27351629.5



67	5-May-22	49720	8019815.3
68	4-May-22	277971	45515116
69	2-May-22	51412	7955434.85
70	29-Apr-22	87476	14211303
71	28-Apr-22	51100	8873689.35
72	27-Apr-22	82383	14580595,85
73	26-Apr-22	83425	14959833.6
74	25-Apr-22	95390	17167627.75
75	22-Apr-22	91672	16818844.85
76	21-Apr-22	91167	16935797.7
77	20-Apr-22	94153	17425347.3
78	19-Apr-22	151426	28233998.2
79	18-Apr-22	102376	19484294
80	13-Apr-22	328441	64064962.75
81	12-Apr-22	456744	85427758.95
82	11-Apr-22	1034285	206036385.4
83	8-Apr-22	355449	62813738.7
84	7-Apr-22	598595	102307661
85	6-Apr-22	9949	1636610.5
86	5-Apr-22	7263	1138112.1
87	4-Apr-22	23991	3580656.75
88	1-Apr-22	76653	10753778.05
89	31-Mar-22	36967	5031070.9
90	30-Mar-22	271049	36951862.9
	Total	1701127	1856745135.90

Total Termover	1855745135.50
Total No. of Shares traded	12654189
Volume Weighted Average Price for 90 trading Days	146.73

# Volume Weighted Average Price for 10 trading Days

Sr. No. Date		No. of Shares Traded	Total Turnover Traded (Rs.)	
1	5-Aug-22	180,257	23,542,832	
2	4-Aug-22	164,561	20,815,346	
3	3-Aug-22	80,417	10,769,622	
4	2-Aug-22	116,595	16,119,699	
5	1-Aug-22	517,306	72,255,721	
6	29-Jul-22	161,883	21,048,077	
7	28-Jul-22	52,923	6,669,110	
8	27-Jul-22	93,432	11,810,881	
9	26-Jul-22	61,134	7,628,832	
10	25-Jul-22	42,772	5,455,884	
	Total	1471280	196116004.10	

Private & Confidential

RV REGN. No.
IBBI / RV / IBB / IBB

Total Turnover	196116004-10
Total No. of Shares traded	1471280
Volume Weighted Average Price for 10 trading Days	133.30



# 3. Annexure 2

# Lyka Exports Limited

Discounted Cash Flows

We have been provided with the business projection of the Company for Five years by the Management, which we have considered for our Analysis. Accordingly, the projected free cash flows to Equity ("FCFF") based on these financial statements is set out below:

(INR Million)

						1111	4 minimi
Number of Months		6	12	12	12	- 12	
Particulars		FY23	FY24	FY25	FY26	FY27	TV
EBITDA		14.13	18.74	25.23	33.04	42.42	43.70
Less: Adjusted Taxes		3.62	4.80	6.46	8.47	10.87	11.20
EBIT		10.51	13.93	18.76	24.57	31,55	32.50
Add: Depreciation		2.80	5.97	5.97	5.97	5.97	5.97
Less: Capex		0.00	0.00	0.00	0.00	0.00	
(Increase)/ decrease in working capital		3,70	0.77	0.91	1.10	1.34	-6.37
Free cash flow to Firm ('FCFF')		17.01	20.68	25.65	31,65	38.86	32,10
Annual factor		0.50	1.00	1.00	1.00	1.00	
Discounting period (end year)		0.50	1.50	2.50	3.50	4.50	
PV factor	14.31%	0.94	0.82	0.72	0.63	0,55	
PV of FCFF		15.91	16.92	18.36	19.82	21.29	

PV of FCFF for the horizon period	92.31	A
FCFF for terminal year	32.10	
WACC	14.31%	
Perpetuity Growth	3.00%	
Capitalisation Rate	11.31%	
Gross terminal value	283.83	
PV factor	0.55	
PV of terminal value	155.52	В
Enterprise value	247.83	A+B
Less: Debt and Debt-like Item	-5.28	
Add: Investment	0.09	
Add: Cash & Bank	14.05	

Private & Confidential

RV REGN. No.
1881 / RV / 06 /
2019 / 10708
(Securities or Financial Assets)

Fair Value of Equity	256.69	
No of Share	73,95,424	
Value Per Share (in INR) @ Face Value - 10)	34.71	

## Assumptions

WACC	14.31%
Cost of Equity	14.29%
Cost of Debt	19.47%
Cost of Debt (Post Tax)	14.48%
Risk free rate (Rf)	7,31%
Market Return (Rm)	12.92%
Long Term Growth Rate	3.00%
Beta	0.73
Tax Rate	25.63%
Equity Weightage	89.76%
Debt Weightage	10.24%

#### Terminal Value

The terminal value refers to the present value of the business as a going concern beyond the period of projections up to infinity. This value is estimated by taking into account expected growth rates of the business in future, sustainable capital investments required for the business as well as the estimates growth rate of the industry and economy. Based on dynamics of the sector and discussions with the Management we have assumed a terminal growth rate of 3.00 % for the Company beyond the projections periods. The cash flows of Rs. 32.10 Million have been used to determine the terminal value. Based on these assumptions the terminal value has been calculated at Rs. 283.83 Million.

Using these cash flows and a discount rate of 14.31 %, we estimate the equity value of the Company Rs. 256.69 Million.

## Discount Factor

Discount Factor considered for arriving at the present value of the Free Cash Flows to the Firm ("FCFP") is the WACC.

The Weighted Average Cost of Capital ("WACC") is based on the proportionate weights of each component of the source of capital, i.e. weighted average of The Cost of Equity ("COE") & The Cost of Debt ("COD") wherein the ratio of Equity/Debt on total capital is the proportionate weights

WACC: COE \* Equity Weightage of total Capital + COD \* Debt Weightage of total Capital

# The Cost of Equity ("COE")

The cost of equity is computed using the capital asset pricing model (CAPM) using the formula shown below.

rE = rf + B(rfM - rf) + CSP

Where,

rf = Risk free rate;

Private & Confidential SH M. R. R. REGN. No. 1881/RV/08/08/1979/10706 (Securities or Financial Annuls)

rM =Market return;

B = sensitivity of the index to the market / measure of market risk

CSP - Company Specific Risk

	Rate	Source
Risk free return (rf)	7.31 %	5-year government bond yield
Market Return (Rm)	12.92 %	BSE-SENSEX Average Market Rate of Return over the last 5 years
Measure of market risk(8)	0.73	Based on Average Levered Beta value of BSE-SENSEX
Company Specific Risk	2.86 %	Contingency of revenues, projected high profitability, achievability of projections

Based on the above parameters, the Cost of Equity has been calculated at 14.29 %.

# The Cost of Debt ("COD")

The Cost of Debt ("COD") is the current or expected cost of borrowing funds for the company or firm to fund its assets. The Cost of Debt considered for DCF Method of Valuation is always post Tax.

The Cost of Debt is calculated using the formula below:

Post - COD = Pre - COD \* (1 - Tax Rate)

Where,

Post - COD = Post Tax Cost of Debt

Pre - COD + Pre Tax Cost of Debt

Tax Rate = Marginal Tax Rate for the firm

	Rate	
Pre - Tax COD	19.47 %	
Tax Rate	25.63 %	
Post - Tax COD	14.48 %	

Based on the above parameters, the Cost of Debt has been calculated at 14.48 %

## Debt & Equity Weightage

## Particulars

Particulars	‰Weightage
Debt	10.24 %
Equity	89.76 %
Total	100.00 %

The debt to total capital ratio has been taken as target debt to total capital ratio as of FY22.

Private & Confidential

STERED IN.

RV REGN. Nu.
ISBIJ RV 10708
(Securities or Financial Assets)

# 4. Annexure 3

# Lyka Labs Limited

Discounted Cash Flows

We have been provided with the business projection of the Company for Five years by the Management, which we have considered for our Analysis. Accordingly, the projected free cash flows to Equity ("FCFF") based on these financial statements is set out below:

(INR Million)

						frame frames
Number of Months		- 6	12.	12	12	12-
Particulars		FY23	FY24	FY25	FY26	FY27
PAT		-15.92	50.50	75.29	109.58	117.15
Add: Interest		38.66	81.53	81.53	81.53	81.53
EBIT		22.74	132.03	156.82	191.10	198.68
Add: Depreciation		53,48	128.41	134.35	139.98	145.60
Less: Capex		0.00	-50.00	-50.00	-50.00	-50.00
(Increase)/ decrease in working capital		-31.46	76.94	-6.14	-10.73	-4.76
Free cash flow to firm ('FCFF')		44.76	287,38	235.03	270.35	289.52
Other Non-Current Liability		1.37	0.50	0.95	0.97	1.24
Free cash flow to Equity ('FCFE')		46.13	. 287.88	235,98	271.32	290.76
Annual factor		0.50	1.00	1.00	1.00	1.00
Discounting period (end year)		0.50	1.50	2.50	3.50	4.50
PV factor	10.51%	0.95	0.86	0.78	0.70	0.64
PV of FCFF		43.88	247.79	183.79	191.22	185.42

PV of FCFF for the horizon period	852.10	٨
FCFE for terminal year	299.48	
WACC	10.51%	
Perpetuity Growth	3.00%	
Capitalisation Rate	7.51%	
Gross terminal value	3,985.52	
PV factor	0.64	
PV of terminal value	2,541.58	8
Enterprise value	3,393.68	A+B
Less: Debt and Debt-like Item	-1,095.94	

Private & Confidential/

RV REGN. No.
10BIJ RV 106 I
2019 / 10708
(Securities or Financial Assets)

Add: Investment	324.11
Add: Cash & Bank	151.00

Fair Value of Firm	2,772,85
No of Share	2,86,90,000
Value Per Share (in INR) @ Face Value - 10)	96.65

## Assumptions

WACC	10.51%
Cost of Equity	13.00%
Cost of Debt	12.68%
Cost of Debt (Post Tax)	9.51%
Risk free rate (Rf)	7.32%
Market Return (Rm)	12.76%
Long Term Growth Rate	3,00%
Beta	0.65
Tax Rate	25.00%
Equity Weightage	28.79%
Debt Weightage	71.21%

## Terminal Value

The terminal value refers to the present value of the business as a going concern beyond the period of projections up to infinity. This value is estimated by taking into account expected growth rates of the business in future, sustainable capital investments required for the business as well as the estimates growth rate of the industry and economy. Based on dynamics of the sector and discussions with the Management we have assumed a terminal growth rate of 3.00 % for the Company beyond the projections periods. The cash flows of Rs. 299.48 Million have been used to determine the terminal value. Based on these assumptions the terminal value has been calculated at Rs. 3,985.52 Million.

Using these cash flows and a discount rate of 9.08 %, we estimate the equity value of the Company Rs. 2,772.85 Million.

#### Discount Factor

Discount Factor considered for arriving at the present value of the Free Cash Flows to the Firm ("FCFF") is the WACC.

The Weighted Average Cost of Capital ("WACC") is based on the proportionate weights of each component of the source of capital, i.e. weighted average of The Cost of Equity ("COE") & The Cost of Debt ("COD") wherein the ratio of Equity/Debt on total capital is the proportionate weights

WACC: COE \* Equity Weightage of total Capital + COD \* Debt Weightage of total Capital

# The Cost of Equity ("COE")

The cost of equity is computed using the capital asset pricing model (CAPM) using the formula shown below.

Private & Confidential SH M. R. ftv REGN. No. 1001 / ftv / 05 / 2019 / 10708 (Securities or Financial Assets)

13 | □ a g ∈

rE = rf + B (rM - rf) + CSP

Where,

rf = Risk free rate;

rM = Market return;

B = sensitivity of the index to the market / measure of market risk

CSP - Company Specific Risk

	Rate	Source
Risk free return (rf)	7.32 %	5-year government bond yield
Market Return (Rm)	12.76%	BSE-SENSEX Average Market Rate of Return over the last 5 years
Measure of market risk(B)	0.65	Based on Average Levered Beta value of BSE-SENSEX
Company Specific Risk	20.00%	Contingency of revenues, projected high profitability, achievability of projections

Based on the above parameters, the Cost of Equity has been calculated at 13.00 %.

## The Cost of Debt ("COD")

The Cost of Debt ("COO") is the current or expected cost of borrowing funds for the company or firm to fund its assets. The Cost of Debt considered for DCF Method of Valuation is always post Tax.

The Cost of Debt is calculated using the formula below:

Post - COD = Pre - COD \* (1 - Tax Rate)

Where

Post - COD - Post Tax Cost of Debt

Pre - COD + Pre Tax Cost of Debt

Tax Rate = Marginal Tax Rate for the firm

	Rate
Pre-Tax COD	12.68%
Tax Rate	25.00 %
Post - Tax COD	9.51 %

Based on the above parameters, the Cost of Debt has been calculated at 9.51%

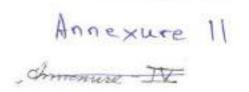
# Debt & Equity Weightage

Particulars	% Weightage
Debt	71.21 %
Equity	28.79 %
Total	100.00 %

The debt to total capital ratio has been taken as debt to total capital ratio as of September 30, 2022.

Private & Canfidents

RV REGN. No. IBBI / RV / 00 / 2019 / 10708 (Securities or Financial Assets)





Uricen By Knowledge

# **FAIRNESS OPINION**

# IN THE MATTER OF SCHEME OF AMALGAMATION IN THE NATURE OF PROPOSED AMALGAMATION OF

# LYKA EXPORTS LIMITED (TRANSFEROR COMPANY) WITH

LYKA LABS LIMITED (TRANSFEREE COMPANY)

# STRICTLY PRIVATE AND CONFIDENTIAL

Prepared By:

# KUNVARJI

Lynna By Konnadow

Kunvarji Finstock Private Limited

SEBI Registered Category I Merchant Banker
(Registration Number – INM000012564)

Kunvarji, B-Wing, Siddhivinayak Towers,

Nr. D.A.V. School, Off. S. G. Road, Makarba,

Ahmedabad 380051

# Kunvarji Finstock Pvt. Ltd.

Registered Office: Kussusy, N., Wang Sickhermanuk Towon, Off. S.G. Royal Makema Abmertahad: 300-051.

Proper FV1 PV 0005 9000 Par F 91 79 2970 2190 (Email: influgerum/arg.cum Engonome Office: 0% Collecter, Scientific Estates Bay, Opp PVR Onema, Proprieture Estates Properties Moreo Station Andhen (Estatem-6000PG CRI, U65930G (1964PT) (A18779 00027312022





Driven By Knowledge

Date: August 06, 2022

To,
The Board of Directors,
Lyka Labs Limited,
4801/8 & 4802/A
GIDC Industrial Estate
Ankleshwar, Gujarat - 393002
India.

To,
The Board of Directors,
Lyka Exports Limited
Plot No C/4/10/B/2Nd Floor
Adarsh Industrial Complex
OPP:S B I Ankleshwar, Bharuch
Gujarat - 393002, India.

Subject: Fairness opinion on the share exchange ratio recommended by Bhavesh M Rathod, Registered Valuer- Securities or Financial Assets for the proposed amalgamation of Lyka Exports Limited with Lyka Labs Limited.

We refer to the engagement letter dated 01 August 2022 and discussions undertaken with the Management of Lyka Labs Limited ("LLL" or "Transferee Company") and Lyka Exports Limited ("LEL" or "Transferor Company") (hereinafter both of them together referred to as "the Management"), wherein the Management has requested Kunvarji Finstock Private Limited ("Kunvarji" or "We" or "us") to provide a fairness opinion on the share exchange ratio recommended by Bhavesh M Rathod, Registered Valuer - Securities or Financial Assets ("Independent Valuer") vide report dated 06 August, 2022 ("Valuation Date") in connection with the proposed amalgamation of Lyka Exports Limited with Lyka Labs Limited (together LLL and LEL are referred to as "Transacting Companies") (hereinafter referred to as "Proposed amalgamation" or "Proposed Transaction").

Please find enclosed our deliverables in the form of report ("the Report"). This Report sets out the transaction overview, scope of work, background of the Transacting Companies, sources of information and our opinion on the share exchange ratio recommended by the Independent Valuer for the aforesaid Proposed amalgamation. This Report is subject to the scope, assumptions, exclusions, limitations and disclaimers detailed hereinafter. As such the report is to be read in totality, and not in parts, in conjunction with the relevant documents referred to therein.

This Report has been issued only for the purpose of facilitating the Proposed Transaction and should not be used for any other purpose.

For, Kunvarji Finstock Private Limited

there else

Mr. Atul Chokshi

Director (DIN: 00929553)

Place: Ahmedabad



Kunvarji Finstock Pvt. Ltd.

Registered Office: Kunvarji. 8 - Wing, Siddhivinayak Towers, Off, S.G. Road, Makartia, Alamedabad - 380 05 1

Phone:+91 79 6666 9000 | Fax: +91 79 2970 2196 | Email: info@kunvarji.com Corpotrate Office : 05. Gr Floor.Summit Business Bay, Opp PVR Cinema. Near Western Express Highway- Metro Station Andheri (E) Mumbai-400093 CIN - U65910G/1986PTCD08979 00026472022



# 1. BACKGROUND OF THE COMPANIES

## LYKA EXPORTS LIMITED (TRANSFEROR COMPANY)

Lyka Exports Limited ('LEL' or 'Transferor Company') was incorporated on 04 December 1992 and is engaged in the in the field of marketing and distribution of Generic Pharmaceutical Formulations pan India & across various segments.

The equity shareholding pattern of LEL as at 30 June 2022 is set out below:

Particulars	Number of shares	% of holding
M/s Lyka Labs Limited	53,83,636	72.80%
M/s Enai Trading and Investment Private Limited	3,85,600	5.21%
N. I. Gandhi HUF	17,700	0.24%
I P Gandhi	3,200	0.04%
Mr. Narendra I. Gandhi	8,640	0.12%
Mrs. Nehal N. Gandhi	9,600	0.13%
Mr. Kunal N. Gandhi	27,140	0.37%
MJ Desai - Trustee of Hirakun Trust	4,36,800	5.91%
NC Rathod – Trustee of Ushnal Trust	4,36,800	5.91%
Others	6,86,308	9.28%%
Total	73,95,424	100.00%

Note: We understand that the equity shares of LEL held by LLL shall stand cancelled automatically upon the proposed scheme of amalgamation being effective.

# LYKA LABS LIMITED (TRANSFEREE COMPANY)

Lyka Labs Limited ("LLL" or 'Transferee Company") was incorporated on 29 December 1976 and is engaged in the business of manufacturing and marketing of pharmaceutical products.

Lyka Labs Limited holds 72.8% shares in Lyka Exports Limited. The equity shares of Lyka Labs Limited are listed on National Stock Exchange and Bombay Stock Exchange.

Alex Jan



Rigistered Office: Kurwarji, B.- Wing, Siddhiwiniyak Towers, Off. S.G. Road, Makerba, Ahmedabad - 360 051

Phone: +91 79 ob66 9000 [Fax: +91 79 2970 2196 | Email: info@kunwarg.com Corpotrate Office: 05. Gr Floor.Summit Business Bay, Opp PVR Cinema, Near Western Express Highway- Metro Station, Audhori (E), Mumbai 400093

CIN - U65910GJ1986PTC008979 000266/2022

-www.kumwuriji.gom



Driven By Knowledge

The equity shareholding pattern of LLL as at 30 June 2022 is set out below:

Category of shareholder	Number of equity shares (Face Value of INR 10 each)	Percentage %
Promoter and Promoter Group	1,37,12,670	47.80%
Public	1,49,77,330	52.20%
Total	2,86,90,000	100.00%

## 2. TRANSACTION OVERVIEW AND SCOPE OF SERVICES

## Transaction Overview

We understand that the Management of the Transacting Companies is contemplating a scheme of amalgamation, wherein they intend to amalgamate Lyka Exports Limited with Lyka Labs Limited in accordance with the provisions of Sections 230 to 232 and other applicable provisions of the Companies Act, 2013 and in a manner provided in the draft scheme of amalgamation (hereinafter referred to as 'the Scheme').

As consideration for the proposed amalgamation, equity shareholders of LEL would be issued equity shares of LLL. The equity shares to be issued for the aforesaid proposed amalgamation will be based on the share exchange ratio as determined by the Board of Directors based on the share exchange ratio report prepared by the Independent Valuer appointed by them.

### Scope of Services

Pursuant to Regulation 37 of the SEBI (Listing Obligations and Disclosure Requirements) Regulations, 2015 and SEBI Circular No. CFD/DIL3/CIR/2017/21 dated March 10, 2017, or SEBI Master Circular No. SEBI/HO/CFD/DIL1/CIR/P/2020/249 dated December 22, 2020, as amended from time to time, we have been requested by the Management to issue a fairness opinion in relation to the share exchange ratio recommended by the Independent Valuer vide report dated 06 August, 2022 for the proposed amalgamation of Transferor Company with Transferee Company.

In this regard, the Management has appointed Kunvarji Finstock Private Limited ("Kunvarji" or "We" or "us"), SEBI Registered (Category I) Merchant Banker to provide a fairness opinion on the share exchange ratio recommended by an Independent Valuer as at Valuation Date for the Proposed amalgamation.

Our scope of work only includes forming an opinion on the fairness of the recommendation of the Valuer on the share exchange ratio arrived at for the purpose of the Scheme and does not involve evaluating or opining on the fairness or economic rationale of the Scheme per se. This report is subject to the scope, assumptions, exclusions, limitations and disclaimers detailed



### Kunvarji Finstock Pvt. Ltd.

Registered Office: Kunvarji, B.- Wing, Siddhivinayak Towers, Off. S.G. Road, Makarba, Ahmedabad - 380.051

Phone:+91.79.6666.9000 | Fax.:+91.79.2970.2194 | Email: info@kunvarji.com
Corpotrate Office: 05. Gr. Floor, Summit Business Bay. Opp PVR Cinema,
New Western Express Highway- Metro Station, Andheri (EUMumbal-400093

CIN - U65910GJ1986PTC008979

000267/2022



Driven By Knowledge

hereinafter. As such, the Report is to be read in totality, and not in parts, in conjunction with the relevant documents referred to herein.

## SOURCES OF INFORMATION

We have relied on the following information made available to us by the Management of the Transacting Companies/ obtained from the public domain for the purpose of this report:

- Signed share exchange ratio report issued and prepared by Bhavesh M Rathod, Registered Valuer- Securities or Financial Assets dated 06 August, 2022;
- Audited standalone/ consolidated financial statements of LLL for the financial year ended 31 March 2022 and 31 March 2021;
- Audited financial statements of LEL for the financial year ended 31 March 2021 and 31 March 2022.
- Financial projections of LEL from 01 April 2022 to 31 March 2027 ('Management Projections') which represents Management's best estimate of the future financial performance of LEL;
- Shareholding pattern of LLL as at 30 June 2022; and shareholding pattern of LEL as at the 30 June 2022;
- Draft scheme of amalgamation between the Transacting Companies pursuant to which proposed amalgamation is to be undertaken;
- Publicly available market data, key trends and valuation multiple of comparable companies;

The Management has been provided with the opportunity to review the draft fairness opinion report (excluding our fairness opinion on the share exchange ratio) as part of our standard practice to make sure that factual inaccuracy/ omissions are avoided.



Registered Office - Kunvarji, B.: Wing, Siddhivinayak Towers, Off. S.G. Roed, Makarba, Ahmedabad - 380 051

Phone: 491-79-8666-9000 | Fax: +91-79-2970-2196 | Email: info@kurvarii: com Corpotrate Office: 05, Gr. Floor.Summit, Business Bay, Opp PVR Cinema. Near Western Express Highway: Metro Station.Andheri (EJ.Mumbai-400379) CIN: - U65910G/JERSEFTC088979 000268/2022





# PROCEDURES ADOPTED

In connection with this exercise, we have adopted the following procedures to carry out the opinion:

- Requested and received financial and qualitative information.
- Obtained data available of Companies in the public domain.
- Discussion with the Management to:
   Understand the business and fundamental factors that affect the business including their earning generating capability and enquire about the historical financial performance, the current state of affairs, business plans and future performance estimates.
- Reviewed signed share exchange ratio report issued and prepared by Bhavesh M Rathod,
   Registered Valuer- Securities or Financial Assets dated 06 August, 2022;
- Reviewed the draft scheme of amalgamation between the Transacting Companies.
- Reviewed the cashflow projections provided by the Management for LEL including understanding the basis of preparation and the underlying assumptions;
- Discussion with Independent Valuer on such matters which we believed were necessary or appropriate for the purpose of issuing this opinion.

<><< This space has been left blank intentionally>>>>



## Kunvarji Finstock Pvt. Ltd.

Registered Office: Kunvarji, B.- Wing, Siddhivinayak Towers, Off. S.G. Road, Makarba. Ahmedabad - 380.051 Phone:+91.79.6666.9000 | Fax:+91.79.2970.2196 | Email: infu@kunvarjl.com Corpotrate Office: 05, Gr. Floor, Summit Business Bay, Opp PVR Cinema. New Western Express Highway- Metro Station, Andherl (E), Mumbas-400093 CIN - U65910G, 11986 PTCD08979 000269 / 2022



2017, or SEBI Master Circular No. SEBI/HO/CFD/DIL1/CIR/P/2020/249 dated December 22, 2020 as amended from time, disclosures to be made to relevant regulatory authorities including stock exchanges, SEBI, National Company Law Tribunal or as required under applicable law and it shall not be valid for any other purpose. This opinion is only intended for the aforementioned specific purpose and if it is used for any other purpose; we will not be liable for any consequences thereof.

The Report assumes that the Transacting Companies comply fully with relevant laws and regulations applicable in all its areas of operations, and that the Companies will be managed in a competent and responsible manner. Further, this Report has given no consideration to matters of a legal nature, including issues of legal title and compliance with local laws, and litigation and other contingent liabilities that are not represented to us by the Management. Our fairness opinion assumes that the assets and liabilities of the companies, reflected in their respective balance sheet remain intact as of the Report date.

The Report does not address the relative merits of the proposed amalgamation as compared with any other alternative business transaction, or other alternatives, or whether or not such alternatives could be achieved or are available.

The fee for the engagement is not contingent upon the results reported.

We will not be liable for any losses, claims, damages or liabilities arising out of the actions taken, omissions of or advice given by any other to the Transacting Companies. In no event shall we be liable for any loss, damages, cost or expenses arising in any way from fraudulent acts, misrepresentations or willful default on part of the Companies, their directors, employees or agents.

This report is not a substitute for the third party's own due diligence/ appraisal/ enquiries/ independent advice that the third party should undertake for his purpose.

This Report is subject to the laws of India.

Neither the Report nor its contents may be referred to or quoted in any registration statement, prospectus, offering memorandum, annual report, loan agreement or other agreement or document given to third parties, other than in connection with the proposed scheme of amalgamation, without our prior written consent.

in addition, this report does not in any manner address the prices at which equity shares of LLL will trade the following announcement of the proposed amalgamation and we express no



#### Kunvarji Finstock Pvt. Ltd.

Registered Office: Kunzarji, B.: Wing, Siddhivinayak Towers, Off, S.G. Road, Mikusha. All-restabad - 360 051

Phones+91 79 6666 9000 [Fax: +91 79 2970 2196 | Email: info@hurwarji.com Cimpotrate Office : 05. Gr. Floor.Summit, Business Bay. Oop PVR Cinema. Nicar Western Express Highway: Metro Station, Anoheri [E], Mumbai-400093 CIN - U65910G11986PTC008979 00027172022



# 5. LIMITATIONS, ASSUMPTIONS, QUALIFICATIONS, EXCLUSIONS AND DISCLAIMERS

The fairness opinion contained herein is not intended to represent a fairness opinion at any time other than the report date. We have no obligation to update this report.

This Report, its contents and the results herein are specific to (i) the purpose of fairness opinion agreed as per the terms of our engagement; (ii) the Report Date; (iii) the shareholding pattern of Transacting Companies (iv) audited financial statements for the year ended 31 March 2022 of LEL; and (vi) draft scheme of amalgamation.

A fairness opinion of this nature is necessarily based on the prevailing stock market, financial, economic and other conditions in general and industry trends in particular as in effect on and the information made available to us as of, the date hereof. Events occurring after the date hereof may affect this report and the assumptions used in preparing it, and we do not assume any obligation to update, revise or reaffirm this report.

The fairness opinion rendered in this Report only represents our opinion based upon information furnished by the Companies and gathered from the public domain (and analysis thereon) and the said opinion shall be considered to be in the nature of non-binding advice. Our fairness opinion should not be used for advising anybody to take a buy or sell decision, for which specific opinion needs to be taken from expert advisors.

We have not independently audited or otherwise verified the financial information provided to us. Accordingly, we do not express an opinion or offer any form of assurance regarding the truth and fairness of the financial position as indicated in the financial statements. Also, with respect to explanations and information sought from the Management, we have been given to understand by the Management that they have not omitted any relevant and material factors about the Transacting Companies and that they have checked the relevance or materiality of any specific information to the present exercise with us in case of any doubt. Our conclusion is based on the information given by/on behalf of the Transacting Companies. The Management has indicated to us that they have understood that any omissions, inaccuracies or misstatements may materially affect our fairness opinion.

It is understood that this opinion is solely for the benefit of confidential use by the Board of Directors of the Transferee Company and the Transferor Company for the purpose of facilitating companies to comply with Regulation 37 of the SEBI (Listing Obligations and Discourse).

Requirements) Regulations, 2015 and SEBI Circular No. CFD/DIL3/CIR/2017/21 dated March 10,



## Kunvarji Finstock Pvt. Ltd.

Registered Office : Kunvarji, B - Wing, Siddhivinayak Towers, Off. S.G. Road, Makarto. Abmedabad - 380 051

Phone:+91 79 6666 9000 | Fax ; +91 79 2970 2196 | Email: info@kunwarji.com Corpotrate Office : 05, Gr Floor, Summit Business Bay, Opp PVR Cinema, Near Western Express Highway- Metro Station, Andheri (E), Mumbai-400093 CIN - U55910GJ1986PTC008979 D00270/2022



opinion or recommendation as to how the shareholders of either company should vote at any shareholders' meeting(s) to be held in connection with the proposed amalgamation.

# 6. OUR RECOMMENDATION

As stated in the Share Exchange Ratio Report dated 06 August, 2022 prepared by Bhavesh M Rathod, Registered Valuer- Securities or Financial Assets, they have recommended the following:

"23 (Twenty Three) equity shares of LLL having face value of INR 10 each fully paid up shall be issued for every 100 (One Hundred) equity shares held in LEL having face value of INR 10 each fully paid up."

The aforesaid amalgamation shall be pursuant to the draft scheme of amalgamation and shall be subject to receipt of approval from the Hon'ble National Company Law Tribunal, Ahmedabad Bench or such other competent authority as may be applicable and other statutory approvals as may be required. The detailed terms and conditions of the amalgamation are more fully set forth in the draft scheme of amalgamation. Kunvarji has issued the fairness opinion with the understanding that the draft scheme of amalgamation shall not be materially altered and the parties hereto agree that the Fairness Opinion would not stand good in case the final scheme of amalgamation alters the Proposed Transaction.

Based on the information, data made available to us, to the best of our knowledge and belief, the Share exchange ratio as recommended by Bhavesh M Rathod, Registered Valuer- Securities or Financial Assets in relation to the proposed draft scheme of amalgamation is fair to the equity shareholders of LLL and LEL in our opinion.

For, Kunvarji Finstock Private Limited

Mr. Atul Chokshi

Director (DIN: 00929553)

Stere wood

Date: August 06, 2022 Place: Ahmedabad



# Kunvarji Finstock Pvt. Ltd.

Registered Office: Konvarji, B.: Wing, Siddhininayak Towers, Off, S.G. Road, Makarba,

Ahmedabad 380 051

Phone: 91.79 cc66 9000 ) Fax: 991.79 2970 2196 ) Email: info@kunvarju.com Corporate Office: 05, Gr. Floor, Summit. Business Bay, Oop PVR Cinema. Near Westorn Express Highway: Metro Station, Andhen (E), Mumbai 400093

CIN: U6591(X-)1896F1 CB08479

000272/2022



Date: 24th November, 2022

To,
Kunal Narendra Gandhi,
Managing Director,
Lyka Labs Limited,
4801/B & 4802/A,
GIDC Industrial Estate,
Ankleshwar, Gujarat-393002
India.

To,
Kunal Narendra Gandhi,
Director,
Lyka Exports Limited,
Plot No C/4/10/8/2nd Floor,
Adarsh Industrial Complex,
Gujarat-393002
India.

#### Subject: Addendum to Fairness opinion dated August 06, 2022

We refer to our Existing Fairness Opinion dated August 06, 2022 wherein fairness opinion was provided on the valuation report of Mr. Bhavesh M Rathod, Registered Valuer - Securities or Financial Assets (Independent Valuer) dated August 06, 2022 in relation to proposed amalgamation of Lyka Exports Limited ("LEL" or "Transferor Company") with Lyka Labs Limited ("LLL" or "Transferee Company") (together Lyka Labs Limited and Lyka Exports Limited are referred to as "Transacting Companies") (hereinafter referred to as "Proposed amalgamation").

The scope of this Addendum to comment on the fairness of the Independent Valuer's Addendum dated 24th November, 2022. The Independent Valuer's Addendum states that the management of LEL and LLL has additionally provided Audited Financial Statement of the Transferor Company and Limited Reviewed Financial Statement of the Transferoe Company as on September 30, 2022.

#### Transaction Overview

We understand that the Management of the Transacting Companies are contemplating a scheme of amalgamation, wherein they intend to amalgamate Lyka Exports Limited with Lyka Labs Limited in accordance with the provisions of Sections 230 to 232 and other applicable provisions of the Companies Act, 2013 and in a manner provided in the draft scheme of amalgamation (hereinafter referred to as 'the Scheme').

As a consideration for the proposed amalgamation, equity shareholders of LEL would be issued equity shares of LLL. The equity shares to be issued for the aforesaid proposed amalgamation will be based on the share exchange ratio as determined by the Board of Directors based on the share exchange ratio report prepared by Independent Valuer appointed by them.

Atuans



Registered Office: Kunvarij, B - Wing, Siddhivinayak Towers, Off. S.G. Road, Makarba,

Alvmedabad - 390 051

Phone:+91 79 6666 9000 | Fax : +91 79 2970 2196 | Email: info@kunvarji.com Corpotrate Office : 1218-20 .12th Floor, Summit Business Bay, Opp PVR Criema, Near Western Express Highway-Metro Station, Andheri (E), Mumbai - 400093. CIN - U65910GJ1986FTC008979 000703/2022





## Independent Valuer's Recommendation as per Addendum to Valuation Report dated 24th November, 2022

As stated in the Addendum to Valuation Report dated 24<sup>th</sup> November, 2022, the Independent Valuer has recommended the following share exchange ratio:

"23 (Twenty Three) equity share of LLL having face value of INR 10 each fully paid up shall be issued for every 100 (Hundred) equity shares held in LEL having face value of INR 10 each fully paid up."

#### Our Comment on the Independent Valuer's Report

In the circumstance, having regard to the relevant factors and on the basis of information and explanation provided to us, in our review, the proposed exchange ratio as recommended by the Independent Valuer, which forms the basis for the proposed Scheme, is **fair** in our opinion.

The addendum shall be in addition to and should be considered a part of Fairness Opinion dated August 06, 2022. All other facts and figures except the changes as provided by this Addendum mentioned in the Fairness Opinion dated August 06, 2022 shall continue to be in full force and effect. The Addendum along with Fairness Opinion dated August 06, 2022 shall constitute the Fairness Opinion for the purpose of the Scheme.

For, Kunvarji Finstock Private Limited

Mr. Atul Chokshi

Director (DIN: 00929553)

Place: Ahmedahad



#### Kunvarji Finstock Pvt. Ltd.

Registered Office: Kurivarji, B - Wing, Siddhivinayak Towers, Off. S.G. Road, Makarba, Ahmedabad - 380 O51

Phone:+9179 6666 9000 | Fax : + 91 79 2970 2196 | Email: info@kunvarji.com Corpotrate Office: 1218-20 ,12th Floor, Summit Business Bay, Opp PYR Cinema. Near Western Express Highway-Metro Station, Andheri (E), Mumbai - 400093. CIN - U65910GJ1986PTC008979 000704/2022



Date: 24th November, 2022

To, Kunal Narendra Gandhi, Managing Director, Lyka Labs Limited, 4801/B & 4802/A, GIDC Industrial Estate, Ankleshwar, Gujarat-393002 India. To, Kunal Narendra Gandhi, Director, Lyka Exports Limited, Plot No C/4/10/B/2nd Floor, Adarsh Industrial Complex, Gujarat-393002 India.

#### Subject: Addendum to Fairness opinion dated August 06, 2022

We refer to our Existing Fairness Opinion dated August 06, 2022 wherein fairness opinion was provided on the valuation report of Mr. Bhavesh M Rathod, Registered Valuer - Securities or Financial Assets (Independent Valuer) dated August 06, 2022 in relation to proposed amalgamation of Lyka Exports Limited ("LEL" or "Transferor Company") with Lyka Labs Limited ("LLL" or "Transferee Company") (together Lyka Labs Limited and Lyka Exports Limited are referred to as "Transacting Companies") (hereinafter referred to as "Proposed amalgamation").

The scope of this Addendum to comment on the fairness of the Independent Valuer's Addendum dated 24th November, 2022. The Independent Valuer's Addendum states that the management of LEL and LLL has additionally provided Audited Financial Statement of the Transferor Company and Limited Reviewed Financial Statement of the Transferee Company as on September 30, 2022.

#### Transaction Overview

We understand that the Management of the Transacting Companies are contemplating a scheme of amalgamation, wherein they intend to amalgamate Lyka Exports Limited with Lyka Labs Limited in accordance with the provisions of Sections 230 to 232 and other applicable provisions of the Companies Act, 2013 and in a manner provided in the draft scheme of amalgamation (hereinafter referred to as 'the Scheme').

As a consideration for the proposed amalgamation, equity shareholders of LEL would be issued equity shares of LLL. The equity shares to be issued for the aforesaid proposed amalgamation will be based on the share exchange ratio as determined by the Board of Directors based on the share exchange ratio report prepared by Independent Valuer appointed by them.



000703/2022

Registered Office: Kunvarji, B - Wing, Slddhivinayak Towers, Off. S.G. Road, Makarba, Ahmedabad - 380 051

Phone: +91 79 6666 9000 | Fax : + 91 79 2970 2196 | Email: info@kunvarji.com Corpotrate Office : 1218-20 ,12th Floor, Summit Business Bay, Opp PVR Cinema, Near Western Express Highway-Metro Station, Andheri (E), Mumbai - 400093. CIN - U65910GJ1986PTC008979

www.kunvarji.com

Huchel



# Independent Valuer's Recommendation as per Addendum to Valuation Report dated 24th November, 2022

As stated in the Addendum to Valuation Report dated 24th November, 2022, the Independent Valuer has recommended the following share exchange ratio:

"23 (Twenty Three) equity share of LLL having face value of INR 10 each fully paid up shall be issued for every 100 (Hundred) equity shares held in LEL having face value of INR 10 each fully paid up."

#### Our Comment on the Independent Valuer's Report

In the circumstance, having regard to the relevant factors and on the basis of information and explanation provided to us, in our review, the proposed exchange ratio as recommended by the Independent Valuer, which forms the basis for the proposed Scheme, is **fair** in our opinion.

The addendum shall be in addition to and should be considered a part of Fairness Opinion dated August 06, 2022. All other facts and figures except the changes as provided by this Addendum mentioned in the Fairness Opinion dated August 06, 2022 shall continue to be in full force and effect. The Addendum along with Fairness Opinion dated August 06, 2022 shall constitute the Fairness Opinion for the purpose of the Scheme.

For, Kunvarji Finstock Private Limited

etre april

Mr. Atul Chokshi

Director (DIN: 00929553)

Place: Ahmedabad



#### Kunvarji Finstock Pvt. Ltd.

Registered Office : Kunvarji, B - Wing, Siddhivinayak Towers, Off. S.G. Road, Makarba, Ahmedabad - 380 O51

Phone:+91 79 6666 9000 | Fax : + 91 79 2970 2196 | Email: info@kunvarji.com Corpotrate Office : 1218-20 ,12th Floor, Summit Business Bay, Opp PVR Cinema, Near Western Express Highway-Metro Station, Andheri (E), Mumbai - 400093.

CIN - U65910GJ1986PTC008979

000704/2022



Date: December 28, 2022

To. Kunal Narendra Gandhi, Managing Director, Lyka Labs Limited, 4801/B & 4802/A, GIDC Industrial Estate, Ankleshwar, Gujarat-393002 India.

To, Kunal Narendra Gandhi, Director. Lyka Exports Limited, Plot No C/4/10/B/2nd Floor, Adarsh Industrial Complex, Gujarat-393002 India.

#### Subject: Second Addendum to Fairness opinion dated August 06, 2022 and first addendum dated November 24, 2022

We refer to our Existing Fairness Opinion dated August 06, 2022 and first addendum to fairness opinion dated November 24, 2022 wherein fairness opinion was provided on the valuation report of Mr. Bhavesh M Rathod, Registered Valuer - Securities or Financial Assets (Independent Valuer) dated August 06, 2022 in relation to proposed amalgamation of Lyka Exports Limited ("LEL" or "Transferor Company") with Lyka Labs Limited ("LLL" or "Transferee Company") (together Lyka Labs Limited and Lyka Exports Limited are referred to as "Transacting Companies") (hereinafter referred to as "Proposed amalgamation").

The scope of this Second Addendum to comment on the fairness of the Independent Valuer's Second Addendum dated December 28, 2022.

#### **Transaction Overview**

We understand that the Management of the Transacting Companies are contemplating a scheme of amalgamation, wherein they intend to amalgamate Lyka Exports Limited with Lyka Labs Limited in accordance with the provisions of Sections 230 to 232 and other applicable provisions of the Companies Act, 2013 and in a manner provided in the draft scheme of amalgamation (hereinafter referred to as 'the Scheme').

As a consideration for the proposed amalgamation, equity shareholders of LEL would be issued equity shares of LLL. The equity shares to be issued for the aforesaid proposed amalgamation will be based on the share exchange ratio as determined by the Board of Directors based on the share exchange ratio report prepared by Independent Valuer appointed by them.

Kunvarji Finstock Pvt. Ltd.

Registered Office: Kunvarji, B.-Wing, Siddhivinayak Towers, Off. S.G. Road, Makerba, Ahmedabad - 380 051

stere Of

Phone:+91 79 6666 9000 | Fax : # 91 79 2970 2196 | Email: info@kunvarii.com Corpotrate Office: 05, Gr Floor & 1218-20, 12th Floor, Summit Business Bay. Opp PVR Cinema, Near Western Express Highway-Metro Station. Andheri (E), Mumbai - 400093.

www.kunvarji.com



# Independent Valuer's Recommendation as per Second Addendum to Valuation Report dated December 28, 2022

As stated in the Second Addendum to Valuation Report dated December 28, 2022, the Independent Valuer has recommended the following share exchange ratio:

"23 (Twenty Three) equity share of LLL having face value of INR 10 each fully paid up shall be issued for every 100 (Hundred) equity shares held in LEL having face value of INR 10 each fully paid up."

#### Our Comment on the Independent Valuer's Report

In the circumstance, having regard to the relevant factors and on the basis of information and explanation provided to us, in our review, the proposed exchange ratio as recommended by the Independent Valuer, which forms the basis for the proposed Scheme, is **fair** in our opinion.

The second addendum shall be in addition to and should be considered a part of Fairness Opinion dated August 06, 2022 and first addendum to fairness opinion dated November 24, 2022. All other facts and figures except the changes as provided by this second addendum mentioned in the Fairness Opinion dated August 06, 2022 and first addendum to fairness opinion dated November 24, 2022 shall continue to be in full force and effect. The second addendum along with Fairness Opinion dated August 06, 2022 and first addendum to fairness opinion dated November 24, 2022 shall constitute the Fairness Opinion for the purpose of the Scheme.

For, Kunvarji Finstock Private Limited

The Open

Mr. Atul Chokshi

Director (DIN: 00929553)

The state of the s



Registered Office : Kunvarji, B - Wing, Siddhivinayak Towers, Off. S.G. Road, Makarba, Ahmedabad - 380 051

Place: Ahmedabad

Phone: +91 79 6666 9000 | Fax : +91 79 2970 2196 | Email: info@kurwarji.com Corpotrate Office: 05, Gr Floor & 1218-20 .12th Floor. Summit Business Bay, Opp PVR Cinema, Near Western Express Highway-Metro Station. Andheri (E), Mumbai - 400093.

Andheri (E), Mumbai - 400093, CIN - U65910GJ1986PTC008979 000010/2023





To,
The Board of Directors,
Lyka Labs Limited
4801/B & 4802/A, GIDC Industrial Estate,
Ankleshwar Gujarat, India 393002

To,
The Board of Directors,
Lyka Exports Limited
Plot No C/4/10/B/2nd Floor
Adarsh Industrial Complex Opp: S B I, Bharuch
Ankleshwar Gujarat, India 393002

Dear Sir,

Sub: Certificate on adequacy and accuracy of disclosure of information pertaining to the unlisted Company i.e. Lyka Exports Limited ("Transferor Company" or "LEL"), in the format prescribed for abridged prospectus as specified in Part E of Schedule VI of the Securities and Exchange Board of India (Issue of Capital and Disclosure Requirements) Regulations, 2018 in compliance with SEBI Master Circular SEBI/HO/CFD/PoD-2/P/CIR/2023/00093 dated June 20, 2023 ("SEBI Circulars") for the purpose of Scheme of Arrangement in the nature of merger/amalgamation of the Transferor Company with Lyka Labs Limited ("Transferee Company" or "LLL") and their respective shareholders and creditors ("Scheme").

We, Kunvarji Finstock Private Limited ("KFPL", "Kunvarji", "We" or "us"), a Category I Merchant Banker registered with SEBI, having registration no. MB/INM000012564 have been appointed by Board of Directors ("Board") of Lyka Labs Limited (CIN L24230GJ1976PLC008738) for the purpose of certifying the adequacy and accuracy of disclosure of information pertaining to the unlisted Company, Lyka Exports Limited (CIN: U51100GJ1992PLC023975) in the format prescribed for abridged prospectus as specified in Part E of Schedule VI of the Securities and Exchange Board of India (Issue of Capital and Disclosure Requirements) Regulations, 2018, involved in the proposed Scheme of Arrangement in the nature of merger/amalgamation of the Transferor Company with Lyka Labs Limited and their respective shareholders and creditors ("Scheme").

#### Scope and Purpose of the Certificate:

As required under SEBI Master Circular no. SEBI/HO/CFD/PoD-2/P/CIR/2023/00093 dated June 20, 2023 ("SEBI Circular") inter alia prescribed that the listed entity in the present case Lyka Labs Limited (CIN: L24230G)1976PLC008738) shall include the applicable information pertaining to the unlisted entity involved in the Scheme, in the present case being Lyka Exports Limited, in the format specified for Abridged Prospectus as provided in Part E of Schedule VI of the Securities and Exchange Board of India (Issue of Capital and Disclosure Requirements) Regulations, 2018 ("SEBI ICDR Regulations"), in the explanatory statement or notice or proposal accompanying resolution to be passed, will be sent to the

Kunvarji Finstock Pvt. Ltd.

€ +91 79 6466 9000 m mb@kunvarji.com

A Registered Office: Kunvarji, 8 - Wing, Siddhivinayak Towers, Off. S.G. Road, Ahmedabad - 380 051. Corporate Office: "1208-20. 12th Floor, Summit Business Bay, Opp. PVR Ciriema, Near Western Express Highway - Metro Station, Andheri (E), Mumbai, Maharashtra - 400093. CIN - U65910GJ19869TC008979





shareholders while seeking approval of the Scheme. SEBI Circulars further prescribe that the accuracy and adequacy of such disclosures shall be certified by a SEBI Registered Merchant Banker after following the due diligence process.

This certificate is being issued in compliance of above mentioned requirement under the SEBI Circular.

This certificate is restricted to meet the above-mentioned purpose only and may not be used for any other purpose whatsoever or to meet the requirement of any other laws, rules, regulations and statutes.

#### 1. Certification:

We state and confirm as follows:

- 1) We have examined various documents and other materials made available to us by the management of LLL and LEL in connection with finalization of disclosure document containing information in the format prescribed for abridged prospectus ("Disclosure Document") dated January 16, 2024, pertaining to LEL, which will be circulated to the shareholders and creditors of LLL at the time of seeking their consent to the Scheme of Arrangement in the nature of merger/amalgamation of LEL with LLL as a part of explanatory statement to the notice.
- 2) Based on the information, documents, confirmation, representation, undertakings and certificates provided to us by LLL and LEL and as well discussions with their management, Directors and officers, we confirm that, the information contained in the Disclosure Document of LEL is adequate and accurate in the terms of the SEBI Circulars read with Part E of Schedule VI of the SEBI ICDR Regulations.

#### 2. Disclaimer:

Our scope of work did not include the following:-

- An audit of the financial statements of LEL.
- Carrying out a market survey / financial feasibility for the Business of LEL.
- Financial and Legal due diligence of LEL.

It may be noted that in carrying out our work, we have relied on the integrity of the information provided to us for the purpose, and other than reviewing the consistency of such information, we have not sought to carry out an independent verification, thereof we assume no responsibility and make no representations with respect to the accuracy or completeness of any information provided by the management of LEL and LLL.

We do not assume any obligation to update, revise or reaffirm this certificate because of events or transactions occurring subsequent to the date of this certificate.

Kunvarji Finstock Pvt. Ltd.

L +91 79 6666 9000 @ mb@kunvarji.com

Registered Office: Kunvarji, B.: Wing, Siddhivinayak Towers, Off. S.G. Road, Ahmedabad - 380 051. Corporate Office: 11208-20, 12th Floor, Summit Bosiness Bay, Opp. PVR Cinema, Near Western Express Highway - Metro Station, Andheri (E), Mumbai, Maharashtra - 400093. CIN - U4591GGJ1986PTC008979.







We understand that the management of LEL and LLL, during our discussions with them, would have drawn our attention to all such information and matters which may have an impact on our Certificate.

The fee for our services is not contingent upon the result of the Scheme.

The management of LEL and LLL or their related parties are prohibited from using this opinion other than for its sole limited purpose and not to make a copy of this certificate available to any party other than those required by statute for carrying out the limited purpose of this certificate.

Our certificate is not, nor should it be constructed as our opinion or certification of the compliance of the Scheme of Amalgamation with the provision of any law including Companies Act, taxation laws, capital market laws and related laws.

We express no opinion whatsoever and make no recommendations at all (and accordingly take no responsibility) as to whether shareholders/investors should buy, sell or hold any stake in the Company or any of its related parties (holding companies/subsidiaries/associates etc.)

In no event, KFPL, its Directors and employees will be liable to any party for any indirect, incidental, consequential, special or exemplary damages (even if such party has been advised of the possibility of such damages) arising from any provision of this opinion.

#### Yours faithfully, For, Kunvarji Finstock Private Limited

Satish Virjibhai


Bhanushali

Digitally signed by Satish Virjibhai Bhanushali Date: 2024.01.16 09:39:08 +05:30

Satish Bhanushali Compliance Officer Date: January 16, 2024

Place: Mumbai

Kunvarji Finstock Pvt. Ltd. \$ -917966669000 m mb@kunvarji.com





#### Pre and Post Amalgamation shareholding pattern of Transferee Company

		Transferor	Company	- 2		nsferee Company			
		LYKA EXPOR	TS LIMITED		LYK	A LABS LIMITE	D		
			Pre-amalgamatic September 30,			Pre-amalgamatic September 30		Post-amalgan	nation
Sr. No.	Description	Name of Shareholder	No. of shares	%	Name of Shareholder	No. of shares	59	No. of shares	5%
(A)	Shareholding of Promoter and Promoter Group								
1	Indian								
					Bhawna Godha	6,000	0.02	6,000	0.0
			-	+	Neetu Godha	10,000	0.03	10,000	0.0
			>		Usha Premchand Godha	10,686	0.03	10,686	0.0
	Individuals/ Hindu				Premchand Godha	10,900	0.03	10,900	0.0
	Undivided Family				Pranay Godha	300,000	0.91	300,000	0.89
	and the same of th	Kunal Narendra Gandhi	481,140	6.51	Kunal Narendra Gandhi	2,425,000	7.33	2,535,662	7.5
		Nehal Narendra Gandhi	445,900	6.03	Nehal Narendra Gandhi	2,330,000	7.04	2,432,557	7.2
		Narendra Ishwarlal Gandhi	8,640	0.12		-		1,987	0.0
						-	- 43		
(b)	Central Government/ State Government(s)	Names			Names	-	+		*
		Names			Names				
		Lyka Labs Limited	5,383,636	72.80	Lyka Animal Healthcare Limited	20,000	0.06	20,000	0.0
(c)	Bodies Corporate				Enai Trading and Investment Pvt Ltd	1,000,000	3.02	1,000,000	29
					IPCA Laboratories Limited	12,024,923	36.34	12,024,923	35.8
(d)	Financial Institutions/ Banks			-		-			-
(e)	Any Others		-	-		-		-	-
	Sub Total(A)(1)		6,319,316	85.45		18,137,509	54.81	18,352,715	54.7
2	Foreign								
(a)	Individuals (Non- Residents Individuals/Foreign Individuals)		ş-					*	*

### Pre and Post Amalgamation shareholding pattern of Transferee Company

		Transferor Co	mpany		Transferee Company					
		LYKA EXPORTS			I	YKA LABS LIMIT				
			Pre-amalgamati September 30			Pre-amalgama September 3		Post-amalga	mation	
Sr. No. l	Description	Name of Shareholder	No. of shares	%	Name of Shareholder	No. of shares	%	No. of shares	%	
(b) I	Bodies Corporate		-	-		-	-	-	-	
(c) I	Institutions		-	-		-	-	-	-	
(d) A	Any Others		-	-		-	-	-	-	
9	Sub Total(A)(2)		-	-		-	-	-	-	
]	Total Shareholding of Promoter and Promoter Group (A)= (A)(1)+(A)(2)		6,319,316	85.45		18,137,509	54.81	18,352,715	54.70	
(B) I	Public shareholding									
	Institutions									
	Mutual Funds/ UTI		-	-		3,400	0.01	3,400	0.01	
(b) I	Financial Institutions / Banks		60	0.00		700	0.00	713	0.00	
	Central Government/ State Government(s)		-	-		-	-	-	-	
(d) V	Venture Capital Funds		-	-		-	-	-	-	
(e) I	Insurance Companies		-	-		131,000	0.40	131,000	0.39	
	Foreign Institutional Investors		-	-		58,105	0.18	58,105	0.17	
	Foreign Venture Capital Investors		-	-		-	-	-	-	
(h) A	Any Other		-	-		-	-	-	-	
	Sub Total (R)(1)		60	0.00		102 205	0.59	102 210	0.58	
	Sub-Total (B)(1)		60	0.00		193,205	0.58	193,2	18	

### Pre and Post Amalgamation shareholding pattern of Transferee Company

		Transferor (	Company			Transferee Compan	ıy		
		LYKA EXPORT	TS LIMITED			LYKA LABS LIMITI	ED		
			Pre-amalgamati September 30			Pre-amalgamat September 3		Post-amalgar	mation
Sr. No.	Description	Name of Shareholder	No. of shares	%	Name of Shareholder	No. of shares	%	No. of shares	%
2	Non-institutions								
(a)	Bodies Corporate		406,200	5.49		1,815,070	5.49	1,908,496	5.69
(b)	Individuals								
т	Individuals -i. Individual shareholders holding nominal share capital up to Rs. 2 lakhs		666,928	9.02		8,109,464	24.51	8,262,857	24.63
II	ii. Individual shareholders holding nominal share capital in excess of Rs. 2 lakhs.		-	-		3,635,800	10.99	3,635,800	10.84
(c)	Any Other		2,920	0.04		1,198,952	3.62	1,199,623	3.58
	Sub-Total (B)(2)		1,076,048	14.55		14,759,286	44.60	15,006,776	44.73
	Total Public Shareholding (B)= (B)(1)+(B)(2)		1,076,108	14.55		14,952,491	45.19	15,199,994	45.30
	TOTAL (A)+(B)		7,395,424	100.00		33,090,000	100.00	33,552,709	100.00
(C)	Shares held by Custodians and against which DRs have been issued		-	-			-	-	-
	GRAND TOTAL (A)+(I	B)+(C)	7,395,424	100.00		33,090,000	100.00	33,552,709	100.00



#### INDEPENDENT AUDITOR'S REPORT

To the Members of Lyka Labs Limited

#### Report on the Financial Statements

#### Opinion

We have audited the accompanying financial statements of Lyka Labs Limited ("the Company"), which comprise the Balance Sheet as at 31st March, 2023, the Statement of Profit and Loss (Including Other Comprehensive Income), the Cash Flow Statement, the Statement of Changes in Equity for the year then ended, and notes to the financial statements, including a summary of significant accounting policies and other explanatory information.

In our opinion and to the best of our information and according to the explanations given to us, the aforesaid standalone financial statements give the information required by the Companies Act, 2013 in the manner so required and give a true and fair view in conformity with the accounting principles generally accepted in India, of the state of affairs of the Company as at 31st March, 2023, and its loss, total comprehensive income, its cash flows and changes in equity for the year ended on that date.

#### Basis of Opinion

We conducted our audit in accordance with the Standards on Auditing (SAs) specified under section 143(10) of the Companies Act, 2013. Our responsibilities under those Standards are further described in the Auditor's Responsibilities for the Audit of the Financial Statements section of our report. We are independent of the Company in accordance with the Code of Ethics issued by the Institute of Chartered Accountants of India together with the ethical requirements that are relevant to our audit of the financial statements under the provisions of the Companies Act, 2013 and the Rules thereunder, and we have fulfilled our other ethical responsibilities in accordance with these requirements and the Code of Ethics. We believe that the audit evidence we have obtained is sufficient and appropriate to provide a basis for our opinion.

#### Key Audit Matters

Key audit matters are those matters that, in our professional judgment, were of most significance in our audit of the financial statements of the current period. These matters were addressed in the context of our audit of the financial statements as a whole, and in forming our opinion thereon, and we do not provide a separate opinion on these matters. There are no key audit matters to be disclosed.

#### Information Other than the Financial Statements and Auditor's Report Thereon

The Company's Board of Directors is responsible for the other information. The other information comprises the information included in the Annual report, but does not include the standalone Ind AS financial statements and our auditor's report thereon.

Our opinion on the standalone Ind AS financial statements does not cover the other information and we do not express any form of assurance conclusion thereon.

In connection with our audit of the standalone Ind AS financial statements, our responsibility is to read the other information and, in doing so, consider whether such other information is materially inconsistent with the financial statements or our knowledge obtained in the audit or otherwise appears to be materially misstated. If, based on the work we have performed, we conclude that there is a material misstatement of this other information, we are required to report that fact. We have nothing to report in this regard.



Responsibilities of Management and Those Charged with Governance for the Standalone Financial Statements

The Company's Board of Directors is responsible for the matters stated in Section 134(5) of the Companies Act, 2013 ("the Act") with respect to the preparation of these standalone financial statements that give a true and fair view of the financial position, financial performance including other comprehensive income, cash flows and changes in equity of the Company in accordance with the accounting principles generally accepted in India, including the Indian Accounting Standards (Ind AS) specified under Section 133 of the Act read with the Companies (Indian Accounting Standard) Rules, 2015, as amended. This responsibility also includes maintenance of adequate accounting records in accordance with the provisions of the Act for safeguarding of the assets of the Company and for preventing and detecting frauds and other irregularities; selection and application of appropriate accounting policies; making judgments and estimates that are reasonable and prudent; and design, implementation and maintenance of adequate internal financial controls, that were operating effectively for ensuring the accuracy and completeness of the accounting records, relevant to the preparation and presentation of the financial statements that give a true and fair view and are free from material misstatement, whether due to fraud or error.

In preparing the financial statements, the Board of Directors is responsible for assessing the Company's ability to continue as a going concern, disclosing, as applicable, matters related to going concern and using the going concern basis of accounting unless the Board of Directors either intends to liquidate the Company or to cease operations, or has no realistic alternative but to do so.

Those Board of Directors are also responsible for overseeing the Company's financial reporting process.

#### Auditor's Responsibilities for the Audit of the Financial Statements

Our objectives are to obtain reasonable assurance about whether the financial statements as a whole are free from material misstatement, whether due to fraud or error, and to issue an auditor's report that includes our opinion. Reasonable assurance is a high level of assurance, but is not a guarantee that an audit conducted in accordance with SAs will always detect a material misstatement when it exists. Misstatements can arise from fraud or error and are considered material if, individually or in the aggregate, they could reasonably be expected to influence the economic decisions of users taken on the basis of these financial statements.

As part of an audit in accordance with SAs, we exercise professional judgment and maintain professional skepticism throughout the audit. We also:

- Identify and assess the risks of material misstatement of the financial statements, whether due to
  fraud or error, design and perform audit procedures responsive to those risks, and obtain audit
  evidence that is sufficient and appropriate to provide a basis for our opinion. The risk of not
  detecting a material misstatement resulting from fraud is higher than for one resulting from error,
  as fraud may involve collusion, forgery, intentional omissions, misrepresentations, or the override
  of internal control.
- Obtain an understanding of internal control relevant to the audit in order to design audit procedures that are appropriate in the circumstances. Under section 143(3)(i) of the Companies Act, 2013, we are also responsible for expressing our opinion on whether the company has adequate internal financial controls system in place and the operating effectiveness of such controls.
- Evaluate the appropriateness of accounting policies used and the reasonableness of accounting estimates and related disclosures made by management.
- Conclude on the appropriateness of management's use of the going concern basis of accounting and, based on the audit evidence obtained, whether a material uncertainty exists related to events or conditions that may cast significant doubt on the Company's ability to continue as a going concern. If we conclude that a material uncertainty exists, we are required to draw attention in our auditor's report to the related disclosures in the financial statements or, if such disclosures are an expectation.



inadequate, to modify our opinion. Our conclusions are based on the audit evidence obtained up to the date of our auditor's report. However, future events or conditions may cause the Company to cease to continue as a going concern.

Evaluate the overall presentation, structure and content of the financial statements, including the
disclosures, and whether the financial statements represent the underlying transactions and
events in a manner that achieves fair presentation.

We communicate with those charged with governance regarding, among other matters, the planned scope and timing of the audit and significant audit findings, including any significant deficiencies in internal control that we identify during our audit.

We also provide those charged with governance with a statement that we have complied with relevant ethical requirements regarding independence, and to communicate with them all relationships and other matters that may reasonably be thought to bear on our independence, and where applicable, related safeguards.

#### Report on Other Legal and Regulatory Requirements

- 1. As required by the Companies (Auditor's Report) Order, 2020 ("the Order"), issued by the Central Government of India in terms of sub-section (11) of Section 143 of the Act, we give in the "Annexure A", a statement on the matters specified in paragraphs 3 and 4 of the Order.
- 2. As required by Section 143 (3) of the Act, we report that:
- (a) We have sought and obtained all the information and explanations which to the best of our knowledge and belief were necessary for the purposes of our audit.
- (b) In our opinion, proper books of account as required by law relating to preparation of the aforesaid financial statements have been kept by the Company so far as it appears from our examination of those books.
- (c) The Balance Sheet, the Statement of Profit and Loss including Other Comprehensive Income, the Cash Flow Statement and Statement of Changes in Equity dealt with by this report are in agreement with the books of account maintained for the purpose of preparation of the financial statements.
- (d) In our opinion, the aforesaid standalone financial statements comply with the Indian Accounting Standards specified under Section 133 of the Act, read with Rule 7 of the Companies (Accounts) Rules, 2014.
- (e) On the basis of the written representations received from the directors as on 31st March, 2023 taken on record by the Board of Directors, none of the directors are disqualified as on 31st March, 2023 from being appointed as a director in terms of Section 164 (2) of the Act.
- (f) With respect to the adequacy of the internal financial controls over financial reporting of the Company and the operating effectiveness of such controls, refer to our separate report in "Annexure B"; and
- (g) In our opinion, the managerial remuneration for the year ended 31st March, 2023 has been paid / provided by the Company to its directors in accordance with the provisions of section 197 read with Schedule V to the Act.
- (h) With respect to the other matters to be included in the Auditor's Report in accordance with Rule 11 of the Companies (Audit and Auditors) Rules, 2014, in our opinion and to the best of our information and according to the explanations given to us:
  - i. The Company has disclosed the impact of pending litigations as at 31st March, 2023 on its financial position in its financial statements Refer Note 36 to the financial statements.



#### **Chartered Accountants**

- ii. The Company has made provisions, as required under the applicable Law or accounting standards, for material foreseeable losses, if any on long-term contracts including derivative contracts for which there were any material foreseeable losses.
- iii. There has been no delay in transferring of amounts required to be transferred to the Investor Education and Protection Fund by the Company during the year ended 31st March, 2023.
- iv. (a) The management has represented that, to the best of its knowledge and belief, as disclosed in note no. 50(v) to the standalone financial statements, no funds have been advanced or loaned or invested (either from borrowed funds or share premium or any other sources or kind of funds) by the Company to or in any other person or entity, including foreign entities ("Intermediaries"), with the understanding, whether recorded in writing or otherwise, that the Intermediary shall, whether, directly or indirectly lend or invest in other persons or entities identified in any manner whatsoever by or on behalf of the Company ("Ultimate Beneficiaries") or provide any guarantee, security or the like on behalf of the Ultimate Beneficiaries;
  - (b) The management has represented that, to the best of its knowledge and belief, as disclosed in note no. 50(vi) to the Standalone financial statements, no funds have been received by the Company from any person or entity, including foreign entity ("Funding Parties"), with the understanding, whether recorded in writing or otherwise, that the Company shall, whether, directly or indirectly, lend or invest in other persons or entities identified in any manner whatsoever by or on behalf of the Funding Party ("Ultimate Beneficiaries") or provide any guarantee, security or the like on behalf of the Ultimate Beneficiaries;
  - (c) Based on such audit procedures that have been considered reasonable and appropriate in the circumstances, nothing has come to our notice that has caused us to believe that the representations under sub-clause (a) and (b) contain any material misstatement.

v. The dividend has not been declared or paid during the year by the Company.

For D. Kothary & Co Chartered accountants

Firm Regn No. 105335W

Mehul N. Patel (Partner)

Membership No. 132650

UDIN: 23132650BGPYAZ2343

Place: Mumbai Date: 23rd May, 2023



#### Annexure A to Independent Auditors' Report

(Referred to in Paragraph 1 under the heading of "Report on Other Legal and Regulatory Requirements" of our report of even date)

- i. In respect of its Property, plant & Equipment
- a) (A) The Company has maintained proper records showing full particulars including quantitative details and situation of Property, Plant & Equipment on the basis of available information;
  - (B) The company has maintained proper records showing full particulars of intangible assets;
- b) As explained to us, all the property, plant & equipment have been physically verified by the management in a phased periodical manner, which in our opinion is reasonable, having regard to the size of the Company and nature of its assets. No material discrepancies were noticed on such physical verification;
- c) According to the documents provided to us, we report that, the title deeds, comprising all the immovable properties of land and buildings, are held in the name of the Company as at the balance sheet date;
- d) According to the information and explanations given to us the Company has not revalued its Property, Plant and Equipment (including Right-of-use assets) or intangible assets during the year;
- e) There are no proceedings initiated and are pending against the company for holding any benami property under the Benami Transactions (Prohibition) Act, 1988 (45 of 1988) and rules made thereunder;
- ii. In respect of its inventories:
  - a) In our opinion and according to the information and explanations given to us, physical verification of inventory has been conducted at reasonable intervals by the management and coverage and procedure of such verification is appropriate and no material discrepancies were noticed.
  - b) In our opinion and according to the information and explanations given to us, the Company has not been sanctioned working capital limits, in excess of five crore rupees, during any point of time of the year, in aggregate, from banks or financial institutions on the basis of security of current assets.
- iii. In respect of loans and advances, guarantee or security provided:
  - a) In our opinion and according to the information and explanations given to us, the company has
    provided loans or provided advances in the nature of loans, or stood guarantee, or provided security
    to any other entity
    - (A) The aggregate amount during the year is Rs. 662.35 lakhs, and balance outstanding at the balance sheet date with respect to such loans or advances and guarantees or security to subsidiaries is Rs. 554.00 lakhs;
  - b) The investments made, guarantees provided, security given and the terms and conditions of the grant of all loans and advances in the nature of loans and guarantees provided during the year are not prejudicial to the company's interest;
  - c) In respect of loans granted or advances in the nature of loans provided by the Company, the schedule of repayment of principal and payment of Interest has been stipulated and the repayments of principal amounts and receipts of interest are regular as per stipulation.



#### **Chartered Accountants**

- d) According to information and explanations given to us and based on the audit procedures performed, in respect of loans granted and advances in the nature of loans provided by the Company, there is no overdue amount remaining outstanding as at the balance sheet date.
- No loan or advance in the nature of loan granted which has fallen due during the year, has been renewed or extended or fresh loans granted to settle the overdues of existing loans given to the same parties;
- f) According to information and explanations given to us and based on the audit procedures performed, the Company has not granted any loans or advances in the nature of loans either repayable on demand or without specifying any terms or period of repayment during the year. Hence, reporting under clause (iii)(f) is not applicable.
- iv. In our opinion and according to the information and explanations given to us, the Company has complied with the provisions of section 185 and 186 of the Act, with respect to the loans granted, investments made and guarantees and securities provided.
- v. According to the information and explanations given to us, the Company had received National Company Law Tribunal (NCLT) order dated 22nd January, 2016, granting extension of time for repayment of Fixed Deposits. During the year, the Company has repaid deposits that were claimed and as regards the balance Rs. 34.23 Lakhs, the same shall be paid as and when claimed. (Refer note no. 37)
- vi. The maintenance of cost records has been specified by the Central Government under Section 148(1) of the Companies Act, 2013 for manufacturing Bulk Drugs and Formulations. We have broadly reviewed the books of account maintained by the Company pursuant to the Companies (Cost Records and Audit) Rules, 2014, as amended, prescribed by the Central Government for maintenance of cost records under Section 148(1) of the Companies Act, 2013, and are of the opinion that, prima facie, the prescribed cost records have been made and maintained by the Company. We have, however, not made a detailed examination of the cost records with a view to determine whether they are accurate or complete.

#### vii. In respect of statutory dues:

a) Undisputed statutory dues, including Goods and Service tax, Provident Fund, Employees' State Insurance, Income-tax, Sales Tax, Service Tax, duty of Custom, duty of Excise, Value Added Tax, cess and other material statutory dues applicable to the Company have been regularly deposited by it with the appropriate authorities in all cases during the year.

There were no undisputed amounts payable in respect of Goods and Service tax, Provident Fund, Employees' State Insurance, Income-tax, Sales Tax, Service Tax, duty of Custom, duty of Excise, Value Added Tax, cess and other material statutory dues in arrears as at 31st March, 2023 for a period of more than six months from the date they became payable.

b) Details of statutory dues referred to in sub-clause (a) above which have not been deposited as on 31st March, 2023 on account of disputes are given below:

Sr. No.	Nature of Dues	Amount (Rs. In Lakhs)	Period to which the amount relates	Name of the forum
1	Demand under Drugs Price control Order	1061.96	Demands raised in 1987,1990 and 1995	Gujarat High Court
2	Excise Duty	83.75	1995 to February 2000	Commissioner Of Central Excise & Service Tax
3	Maharashtra Value Added Tax	369.38	2014-2015	oint Commissioner of Sales Tax (Appeal)



#### Chartered Accountants

4	Central Sales Tax	22.24	2014-2015	Joint Commissioner of Sales Tax (Appeal)
5	Gujarat Sales Tax	39.63	2002-2003	Commissioner Of Sales Tax (Appeals)
6	Income Tax	150.00	AY 2004-2005	Commissioner of Income Tax (Appeals)
		80.85	AY 2010-2011	Commissioner of Income Tax (Appeals)
		155.40	AY 2011-2012	Commissioner of Income Tax (Appeals)
		61.78	AY 2014-2015	Commissioner of Income Tax (Appeals)
		0.42	AY 2018-2019	Commissioner of Income Tax (Appeals)

- viii. There are no transactions which are not recorded in the books of account have been surrendered or disclosed as income during the year in the tax assessments under the Income Tax Act, 1961 (43 of 1961).
  - ix. (a) Based on our audit procedures and as per the information and explanations given by management, the Company has not defaulted in repayment of dues to any lender. The Company had repaid the Debenture as per the Order of NCLT dated 22nd May, 2017 and 13.00 lakh is outstanding as on 31st March, 2023 due to cheques returned undelivered / unclaimed. (Refer Note no. 38)
    - (b) The Company has not declared willful defaulter by any bank or financial institution or government or any government authority.
    - (c) The Company has not taken any term loan during the year and there are no unutilised term loans at the beginning of the year and hence, reporting under clause (ix)(c) of the Order is not applicable.
    - (d) On an overall examination of the financial statements of the Company, funds raised on short-term basis have, prima facie, not been used during the year for long term purposes by the Company.
    - (e) The company has not taken any funds from any entity or person on account of or to meet the obligations of its subsidiaries.
    - (f) The company has not raised loans during the year on the pledge of securities held in its subsidiaries.
  - x. (a) The Company did not raise any money by way of initial public offer or further public offer (including debt instruments) and term loans during the year. Accordingly, paragraph 3 (x) of the Order is not applicable.
    - (b) The Company has made preferential allotment of equity shares and equity warrants during the year, the requirements of section 42 and section 62 of the Companies Act, 2013 have been complied with and the funds raised have been used for the purposes for which the funds were obtained.
  - xi. (a) To the best of our knowledge, no material fraud by the Company or on the Company by its officers or employees has been noticed or reported during the course of our audit.
    - (b) To the best of our knowledge, no report under Sub-section (12) of Section 143 of the Companies Act has been filed in Form ADT-4 as prescribed under rule 13 of Companies (Audit and Auditors) Rules, 2014 with the Central Government, during the year and up to the date of this report.
    - (c) As represented to us by the Management, there were no whistle blower complaints received by the Company during the year and up to the date of this report.



#### Chartered Accountants

- xii. The Company is not a nidhi company. Accordingly, paragraph 3(xii) of the Order is not applicable.
- xiii. In our opinion, the Company is in compliance with Section 177 and 188 of the Companies Act, where applicable, for all transactions with the related parties and the details of related party transactions have been disclosed in the financial statements etc. as required by the applicable accounting standards.
- xiv. (a) In our opinion, the Company has an internal audit system commensurate with the size and nature of its business.
  - (b) We have considered the internal audit reports issued to the Company during the year and covering the period upto 31st March 2023.
- xv. In our opinion during the year the Company has not entered into non-cash transactions with any of its directors or directors of its holding company, subsidiary company or persons connected with such directors and hence provisions of Section 192 of the Companies Act, 2013 are not applicable to the Company.
- xvi. The Company is not required to be registered under section 45-IA of the Reserve Bank of India Act 1934.
- xvii. The company has not incurred cash losses in the financial year covered by our audit and in the immediately preceding financial year.
- xviii. There has not been any resignation of the statutory auditors during the year.
- xix. On the basis of the financial ratios, ageing and expected dates of realisation of financial assets and payment of financial liabilities, other information accompanying the financial statements, our knowledge of the Board of Directors and management plans and based on our examination of the evidence supporting the assumptions, nothing has come to our attention, which causes us to believe that any material uncertainty exists as on the date of the audit report indicating that Company is not capable of meeting its liabilities existing at the date of balance sheet as and when they fall due within a period of one year from the balance sheet date. We, however, state that this is not an assurance as to the future viability of the Company. We further state that our reporting is based on the facts up to the date of the audit report and we neither give any guarantee nor any assurance that all liabilities falling due within a period of one year from the balance sheet date, will get discharged by the Company as and when they fall due.

xx. The provisions of section 135 are not applicable to the Company. Accordingly, paragraph 3(xx) of the Order is not applicable.

For D. Kothury & Co Chartered Accountants Firm Rean No. 105335W

Mehul N. Patel

(Partner)

Membership No. 132650

UDIN: 23132650BGPYAZ2343

Place: Mumbai Date: 23rd May, 2023



#### Annexure - B to the Auditors' Report

To the Members of Lyka Labs Limited

Report on the Internal Financial Controls under Clause (i) of Sub-section 3 of Section 143 of the Companies Act, 2013 ("the Act")

We have audited the internal financial controls over financial reporting of Lyka Labs Limited ("the Company") as of 31st March 2023 in conjunction with our audit of the standalone financial statements of the Company for the year ended on that date.

#### Management's Responsibility for Internal Financial Controls

The Company's management is responsible for establishing and maintaining internal financial controls based on the internal control over financial reporting criteria established by the Company considering the essential components of internal control stated in the Guidance Note on Audit of Internal Financial Controls over Financial Reporting issued by the Institute of Chartered Accountants of India ('ICAI'). These responsibilities include the design, implementation and maintenance of adequate internal financial controls that were operating effectively for ensuring the orderly and efficient conduct of its business, including adherence to company's policies, the safeguarding of its assets, the prevention and detection of frauds and errors, the accuracy and completeness of the accounting records, and the timely preparation of reliable financial information, as required under the Companies Act, 2013.

#### Auditors' Responsibility

Our responsibility is to express an opinion on the Company's internal financial controls over financial reporting based on our audit. We conducted our audit in accordance with the Guidance Note on Audit of Internal Financial Controls over Financial Reporting (the "Guidance Note") and the Standards on Auditing, issued by ICAI and deemed to be prescribed under section 143(10) of the Companies Act, 2013, to the extent applicable to an audit of internal financial controls, both applicable to an audit of Internal Financial Controls and, both issued by the Institute of Chartered Accountants of India. Those Standards and the Guidance Note require that we comply with ethical requirements and plan and perform the audit to obtain reasonable assurance about whether adequate internal financial controls over financial reporting was established and maintained and if such controls operated effectively in all material respects.

Our audit involves performing procedures to obtain audit evidence about the adequacy of the internal financial controls system over financial reporting and their operating effectiveness. Our audit of internal financial controls over financial reporting included obtaining an understanding of internal financial controls over financial reporting, assessing the risk that a material weakness exists, and testing and evaluating the design and operating effectiveness of internal control based on the assessed risk. The procedures selected depend on the auditor's judgment, including the assessment of the risks of material misstatement of the financial statements, whether due to fraud or error.

We believe that the audit evidence we have obtained is sufficient and appropriate to provide a basis for our audit opinion on the Company's internal financial controls system over financial reporting.

#### Meaning of Internal Financial Controls over Financial Reporting

A company's internal financial control over financial reporting is a process designed to provide reasonable assurance regarding the reliability of financial reporting and the preparation of financial statements for external purposes in accordance with generally accepted accounting principles. A company's internal financial control over financial reporting includes those policies and procedures that (1) pertain to the maintenance of records that, in reasonable detail, accurately and fairly reflect the transactions and dispositions of the assets of the company; (2) provide reasonable assurance that transactions are recorded as necessary to permit preparation of financial statements in accordance with generally accepted accounting principles, and that receipts and expenditures of the company are being made only in accordance with authorisations of management and directors of the company; and (3) provide reasonable assurance regarding prevention or timely detection of unauthorised acquisition, use, or disposition of the company's assets that could have a material effect on the financial statements.



#### Inherent Limitations of Internal Financial Controls Over Financial Reporting

Because of the inherent limitations of internal financial controls over financial reporting, including the possibility of collusion or improper management override of controls, material misstatements due to error or fraud may occur and not be detected. Also, projections of any evaluation of the internal financial controls over financial reporting to future periods are subject to the risk that the internal financial over financial reporting may become inadequate because of changes in conditions, or that the degree of compliance with the policies or procedures may deteriorate.

#### Opinion

In our opinion, the Company has, in all material respects, an adequate internal financial controls system over financial reporting and such internal financial controls over financial reporting were operating effectively as at 31st March 2023, based on the internal control over financial reporting criteria established by the Company considering the essential components of internal control stated in the Guidance Note on Audit of Internal Financial Controls Over Financial Reporting issued by the Institute of Chartered Accountants of India.

For D. Kothary & Co Chartered Accountants

Firm Rem NA. 105335W

Mehul N. Patel (Partner)

Membership No. 132650

UDIN: 23132650BGPYAZ2343

Place: Mumbai Date: 23<sup>rd</sup> May, 2023

	-	rka Labs L	imited 1st March, 2023	
	Balance Sne	et as at 3	1st March, 2023	(₹ in lakh
Part	lculars	Notes	As at 31st March, 2023	As at 31st March, 202
ASS	ETS			
	-Current Assets			
(a)	Property, Plant and Equipment	3	4,730.50	6,717.7
, ,	Capital Work-In- Progress	3	1,510.37	1,623.4
(c)	Intangible assets	4	1,822.05	2,293.5
(d)	intangible assets under development	4	112.28	150.8
(e)	Financial Assets			
	(i) Investments	5	3,240.30	3,240.3
	(ii) Other Financial Assets	6	1,626.34	1,504.6
	Other Non Current Assets	7	103.17	131.6
(g)	Non Current Tax Assets	8	511.09	469.7
		İ	13,656.10	16,131.9
	ent Assets			
,-,	Inventories	9	693.96	818.4
(b)	Financial Assets	_		
	(i) Investments	5	0.84	9.8
	(ii) Trade Receivables	10	1,715.97	1,758.8
	(iii) Cash and Cash Equivalents	11	869.57 561.44	1,538.3
	(IV) Loans	12 13	192.79	3.7 105.8
(4)	(v) Other Financial Assets Other Current Assets	14	195.03	493.4
(C)	Other current Assets	14	4,229.60	4,719.3
			4,225,00	7,7 22.0
Tota	Assets		17,885.70	20,851.2
EQU	ITY AND LIABILITIES			31.122.45417.
Equi	lty			
(a)	Equity Share capital	15	3,069.00	2,869.0
(þ)	Other Equity	16	4,573.63	1,574.8
			7,642.63	4,443.8
	HLITIES			
	-Current Liabilities			
(a)	Financial Liabilities			
	(i) Borrowings	1.7	6,340,26	6,162.7
	(il) Lease Llabilities		208.06	224.2
	(ii) Other Financial Liabilities	18	86.64	221.2
, - ,	Provisions	19 20	212.59	244.1 411.7
(c)	Deferred Tax Liabilities (net)	20	398.88 7,246.43	7,039.8
Cure	ent Liabilities		7,240.43	7,033.0
	Financial Liabilities			
(a).	(i) Borrowings	21	763.89	6,65 <b>8</b> .7
	(ii) Lease Liabilities		84,45	28.7
	(iii) Trade Payable			
	Micro and Small Enterprise	22	449.12	445.9
	- Other than Micro and Small Enterprise	22	373.82	422.2
	(iv) Other Financial Liabilities	23	1,068.07	1,115.6
(b)	Other Current Liabilities	24	140.13	593.4
	Provisions	25	117.16	101.7
			2,996.64	9,367.5
_	1 - 1 - 1 - 1 - 1 - 1 - 1 - 1 - 1 - 1 -			20.051.0
	I Equity and Liabilities		17,885.70	20,851.2

In terms of our report of even date, For D. Kothary & Co.

Chartered Accountants

Estration No. 105335W

Membership No. 132650

Mehul N.

Place : Mumbai Date: 23rd May, 2023 Directors of Lyka Labs Limited

Kungd Gandhi Managing Director DIN: 01516156

Yogesh Shah Executive Director & CFO

DIN: 06396150

Ruhmt Godha Director DJN: 00012759

Kishore P. Shah Company Secretary & Compliance Officer

Lyka L	abs Limit	ed	
Statement of Profit and Loss for	or the Ye	ar Ended 31st March, 20	
			(代 in lakh)
Particulars	Notes	For the Year Ended 31st	For the Year Ended
		March, 2023	31st March, 2022
INCOME			
Income from Operations	26	7,631.07	15,477.08
Other Operating Income	27	428.19	957.80
		8,059.26	16,434.88
Other Income	28	345.16	271.98
Total Income		8,404.42	16,706.86
EXPENSES			_,
Cost of Materials Consumed	29	2,307.57	2,693.80
Purchases of Stock-in-Trade		719.42	432.83
Changes in Inventories of Finished Goods, Work in	30	(120.71)	(40.44)
Progress and Stock in Trade			
Employee Benefits Expense	31	1,748.30	1,621.96
Finance Costs	32	1,157.00	1,992.14
Depreciation and Amortization Expense	3.& 4	1,351.64	1,538.87
Other Expenses	33	1,844.63	1,976.81
Total Expenses		9,007.85	10,215.97
Profit / (Loss) before Exceptional Items		(603,43)	6,490.89
Exceptional items	3.4	717.41	466.83
Profit / (Loss) before tax		(1,320.84)	6,024.06
Tax Expense:			
Current Tax		20.70	_
Deferred Tax		(12.88)	2,033.83
Profit / (Loss) for the year		(1,328.66)	3,990.23
Other Comprehensive Income			
Items that will not be reclassified to profit or loss			
Remeasurement of defined benefit plans (net of tax)		(6.28)	12.69
Total Other Comprehensive Income (Net of Tax) - Net		(6.28)	12.69
Credit / (Charge)		, , ,	
Total Comprehensive Income for the year		(1,334.94)	4,002.93
Earnings per share (of ₹ 10 /- each):			
Basic / Diluted	45	(4.65)	13.87
(See accompanying notes to the standalone financial st		, , , , , ,	

(See accompanying notes to the standalone financial statements)

MUNISA

In terms of our report of even date,

For D. Kothar & Co. Chartered Accountants ration No. 105335W

Mehul N, Pater Partner

Membership No. 132650

Place : Mumbai Date: 23rd May, 2023 For and on behalf of the Board of Directors of Lyka Labs Limited

mal Gandhi Managing Director DIN: 01516156

Yogesh Shah Executive Director & CFO

DIN: 06396150

Prashant Godha Director DIN: 00012759

swhit look

Kishore P. Shah Company Secretary & Compliance Officer



Statement of Changes in Equity for the Year Ended 31st March, 2023 Lyka Labs Limited

A. Equity Share Capital (Refer Note No. 15)				(₹ in takh)
Particulars	As at 31st March, 2023	larch, 2023	As at 31st	As at 31st March, 2022
	No. of Shares	Amount	No. of Shares	Amount
Balance at the beginning of the reporting year	28,690,000	2,869.00	28,690,000	2,869.00
Changes in equity share capital during the year	2,000,000	200.00	,	1
Balance at the end of reporting year	30,690,000	3,069.00	28,690,000	2,869.00

battenlass					- 470 July - 4 Company	The state of the s	
ardoniars		Keserves and surpius	surpius		Comprehensive	Noney received against share warrants	latal
	Retained Earnings	Securities Premium Capital Reserve General Reserve Account	Capital Reserve	General Reserve	(Remeasurement of the defined benefit plan)	(Refer Note No. 16)	
Balance at 31st March, 2022	(8,881.01)	9,743.97	50.68	625.30	35.91	,	1,574.85
Profit/(Loss) for the year	(1,328.66)	,	1	•	1	,	(1,328.66)
Add/(Less) : On Issue / Sale of Equity Shares /	•	2,590.00	•	1	,	1,743.75	4,333.75
Warrants Other Comprehensive Income for the year (net of	,	٠	,	•	(6.28)	,	(6.28)
(dX)							
Balance at 31.1 March, 2023	(10,209.66)	12,333.97	50.68	625,30	29.63	1,743.75	4,573.63

For and on behalf of the Board of Directors of Lyka Labs Limited

In terms of our report of even date, For D. Kothary & Co.

W 23335W

Chattered Accountants

Wanaging Director Kinnal Gandhi

Executive Director & CFO DIN: 06396150

Q & CHAR

Membership No. 132650

Mehu M. Patel

Place : Mumbai Date : 23rd May, 2023

Prashant Godha 95721900 : NIC

Director

Company Secretary & Compliance Officer distrore P. Shah

Łyka Labs Limiter		aass		
Audited Cash Flow Statement for the Yea	r Ended 31st N	larch, 2023		(₹ in lakh
Particulars	For the Year	Ended 31st	For the Year	
at ticatary		, 2023		2022
A. Cash Flow from Operating Activities	14(12)(4)	, 2047	74161 01	16366
Profit / (Loss) for the year before tax		(1,320.84)		6,024.06
Adjusted for		,,,,,,,,,,,,,,,,,,,,,,,,,,,,,,,,,,,,,,,		_,,,,,,,,,
Depreciation	1,351.64		1,,538.87	
Interest Income	(109.43)		(159.06)	
Finance Cost	1,157.00		1,992.13	
Provision for Doubtful Trade Receivables, Advances, Employee Benefits	63.41		29.72	
Exchange rate fluctuation	(35.95)		(35.27)	
Exceptional Items	704.04		394.05	
• • • • • • • • • • • • • • • • • • • •				
Return on Investment	(0.04)	2 422 67	(0.03)	
		3,130.67		3,760.41
Operating profit before working capital change		1,809.83		9,784.47
Changes in Working Capital :				
(Increase) / Decrease In Other Non-Current Financial Assets	(134.31)		(213.58)	
Increase) / Decrease in Other Non-Current Assets	28.46		8.93	
(Increase) / Decrease In Inventories	124.48		(388.58)	
(Increase) / Decrease in Trade and other receivables	66.69		(710.49)	
Increase) / Decrease in Other Current Financial Assets	(86.96)		(80.99)	
(Increase) / Decrease In Other Current Assets	298.39		(95.47)	
(Increase) / Decrease in Current Loans	(557.74)		1.99	
ncrease / (Decrease) in Other Non-Current Financial Liabilities	17,36		(3.34)	
ncrease / (Decrease) in Non-Current Provisions	(31.56)		(24.02)	
ncrease / (Decrease) in Trade Payables	(45.32)		(333.70)	
increase / (Decrease) In Other Current Financial Liabilities	(244.34)		(501.53)	
ncrease / (Decrease) in Other Current Liabilities	(474.02)		3 <b>65</b> .32	
ncrease / (Decrease) in Current Provisions	(42.13)		(100.53)	
increase / (Decrease) in content Florisions	(42/15)	(1,081.00)	(100.55)	(2,075.99
Cash generated from operations		728.83		7,708.48
Net Income Tax Payment	(41.35)	(41.35)	(55.03)	
	(41.33)	687.48	(33.03)	7,653.45
Net cashflow from operating activities (A)		007.40		7,033.43
B. Cashflow for Investing activities	(000 00)		(cán an)	
Purchase of Fixed Assets	(882.69)		(592.03)	
Sale of Fixed Assets	1,450.00		-	
nterest Received	109.43		159.06	
Net cash used in Investing activities (B)		676.74		(432.97
E. Cashflow from Financing activities				
Proceed from / (Repayment) of Non Current Borrowings Net	(4,587.77)		(5,038.92)	
Proceed from / (Repayment) of Current Borrowings Net	(1,017.74)		949.00	
Proceeds from Issue of Equity Shares and Warrants (Including Premium)	4,533.75		-	
nterest Paid	(961.20)		(2,245.08)	
Net cash used in Financing activities (C)		(2,032.96)		(6,335.00
Not Increase / (decrease ) in cash and cash equivalents (A+B+C)		(668.74).		885.48
Cash and Cash Equivalents at the beginning of the year				
Cash and Cash Equivalents		28.02		11.66
Farmarked Balances		1,510.29		641.18
		1,538.31		652.84
Cash and Cash Equivalents at the end of the year			ĺ	
Cash and Cash Equivalents		57.78		28.03
Earmarked Balances		811.79		1,510.29
4		869.57		1,538.32
		44010/		2 ⊊. دا بـ رــــــــــــــــــــــــــــــــــ
n terms of our report of even date,	For	and on hehal	f of the Board	d of
For D. Kathan & Co.			ta Lain Limite	
	1/ 0	LACOIS DI LY	Land	- (
Charterell Acquintants	5	andhi	nun	L Codb
Firm Replaced In No. 105335W		Sandhi Director	Prashan	t Godna ctor

Mehul N. Pat Parte

Membership No. 132650

Place : Mumbal Date : 23rd May, 2023

Managing Director DIN: 01516156

Director DIN: 90012759

Yogesh Shah Executive Director & CFO DIN: 06396150

Kishore P. Shah Company Secretary & Compliance Officer



#### 1. CORPORATE INFORMATION

Lyka Labs Limited ("the Company") is a public company domiciled in India and incorporated under the provisions of the Companies Act, 1956 (as amended by the Companies Act, 2013). Its shares are listed on two stock exchanges in India. The Company is engaged in the business of pharmaceutical and related activities, including research.

## 2. SIGNIFICANT ACCOUNTING POLICIES, ACCOUNTING JUDGEMENTS, ESTIMATES AND ASSUMPTIONS:

#### A. SIGNIFICANT ACCOUNTING POLICIES:

#### 2.1A Basis of Preparation of Ind-AS Financial Statements

The Ind-AS financial statements of the Company have been prepared in accordance with the relevant provisions of the Companies Act, 2013, the Indian Accounting Standards (Ind AS) notified under the Companies (Indian Accounting Standards) Rules, 2015 read with the Companies (Indian Accounting Standards) Amendment Rules, 2017 and the Guidance Notes and other authoritative pronouncements issued by the Institute of Chartered Accountants of India (ICAI).

The Ind-AS financial statements have been prepared on a historical cost basis, except for certain financial assets and financial liabilities measured at fair value (refer accounting policy no. 2.10 regarding financial instruments). Historical cost is generally based on the fair value of the consideration given in exchange for goods and services.

Fair value is the price that would be received to sell an asset or paid to transfer a liability in an orderly transaction between market participants at the measurement date. The fair value measurement is based on the presumption that the transaction to sell the asset or transfer the liability takes place either:

- · In the principal market for the asset or liability, or
- In the absence of a principal market, in the most advantageous market for the asset or liability

The principal or the most advantageous market must be accessible by the Company.

The fair value of an asset or a liability is measured using the assumptions that market participants would use when pricing the asset or liability, assuming that market participants act in their economic best interest.

A fair value measurement of a non-financial asset takes into account a market participant's ability to generate economic benefits by using the asset in its highest and best use or by selling it to another market participant that would use the asset in its highest and best use.

The Company uses valuation techniques that are appropriate in the circumstances and for which sufficient data are available to measure fair value, maximising the use of relevant observable inputs and minimising the use of unobservable inputs.

#### 2.1B Accounting estimates, assumptions and judgements

The preparation of the Standalone Financial Statements requires management to make estimates, assumptions and judgments that affect the reported balances of assets and liabilities and disclosures as at the date of the Standalone Financial Statements and the reported amounts of income and expense for the periods presented.

The estimates and associated assumptions are based on historical experience and other factors that are considered to be relevant. Actual results may differ from these estimates considering different assumptions and conditions.

Estimates and underlying assumptions are reviewed on an ongoing basis. Revisions to accounting estimates are recognised in the period in which the estimates are revised and future periods are affected.

The estimates and assumptions that have a significant risk of causing a material adjustment to the carrying values of assets and liabilities within the next financial year are Deferred Income tax assets and liabilities, Useful lives of property, plant and equipment ('PPE') and intangible assets, Employee benefit obligations, Provisions and contingencies, Impairment of investment in subsidiaries and goodwill

## 2.2 CURRENT AND NON-CURRENT CLASSIFICATION OF ASSETS AND LIABILITIES AND OPERATING CYCLE:

An asset is considered as current when it is:

- Expected to be realised or intended to be sold or consumed in normal operating cycle,
- Held primarily for the purpose of trading,
- Expected to be realised within twelve months after the reporting period, or
- Cash or cash equivalent unless restricted from being exchanged or used to settle a

liability for at least twelve months after the reporting period

All other assets are classified as non-current.

A liability is considered as current when:

- It is expected to be settled in normal operating cycle,
- It is held primarily for the purpose of trading,
- It is due to be settled within twelve months after the reporting period, or
- There is no unconditional right to defer the settlement of the liability for at least twelve months after the reporting period.

All other liabilities are classified as non-current.

Deferred tax assets and liabilities are classified as non-current assets and liabilities.

The Operating Cycle is the time between the acquisition of assets for business purposes and their realisation into cash and cash equivalents.

#### 2.3 PROPERTY, PLANT AND EQUIPMENT:

Property, Plant and Equipment are recorded at their cost of acquisition, net of refundable taxes or levies, less accumulated depreciation and impairment losses, if any. The cost thereof comprises of its purchase price, including import duties and other non-refundable taxes or levies and any directly attributable cost for bringing the asset to its working condition for its intended use.

An item of property, plant and equipment and any significant part initially recognised is derecognised upon disposal or when no future economic benefits are expected from its use or disposal. Any gain or loss arising on derecognition of the asset (calculated as the difference between the net disposal proceeds and the carrying amount of the asset) is included in the Statement of Profit or Loss when the asset is derecognised.

For transition to Ind AS, the Company has elected to continue with the carrying value of all its property, plant and equipment recognised as on 1st April, 2016 (date of transition) measured as per previous GAAP as its deemed cost on the date of transition.

#### 2.4 DEPRECIATION:

Depreciation on Property, Plant and Equipment is provided on different class of assets on the following basis:

Depreciation on Tangible Assets is provided on straight-line method at the rates and manner in accordance with Schedule II to the Companies Act, 2013.

Cost of Leasehold Land and Improvement is written off over the period of Lease.

Depreciation on additions to Property Plant and Equipment is provided on pro-rata basis from the date of acquisition or installation, and in case of new project from the date of commencement of commercial production.

Depreciation on Assets sold, discarded, demolished or scrapped, is provided upto the date on which the said Asset is sold, discarded, demolished or scrapped.

The residual values, useful lives and methods of depreciation of property, plant and equipment are reviewed at each financial year end and adjusted prospectively, if appropriate.

#### 2.5 CAPITAL WORK IN PROGRESS AND CAPITAL ADVANCES:

Expenses incurred for acquisition of capital assets outstanding at each balance sheet date are disclosed under capital work-in-progress. Advances given towards the acquisition of fixed assets are shown separately as capital advances under the head Other Non-Current Assets.

#### 2.6 INTANGIBLE ASSETS AND AMORTISATION THEREOF:

## 2.6.1 INTERNALLY GENERATED INTANGIBLE ASSETS (RESEARCH AND DEVELOPMENT):

i) Research costs are expensed as incurred. Development expenditure incurred on an individual project is recognized as an intangible asset when the company can demonstrate all the following:

- a) The technical feasibility of completing the intangible asset so that it will be available for use or sale.
- b) Its intention to complete the asset.
- c) Its ability to use or sell the asset.
- d) How the asset will generate future economic benefits.
- e) The availability of adequate resources to complete the development and to use or sell the asset.
- f) The ability to measure reliably the expenditure attributable to the intangible asset during development.

#### 2.6.2 OTHER INTANGIBLE ASSETS:

An intangible asset is recognised if

- (a) it is probable that the expected future economic benefits that are attributable to the asset will flow to the entity; and
- (b) the cost of the asset can be measured reliably.

An item of Intangible Asset is derecognised upon disposal or when no future economic benefits are expected from its use or disposal. Any gain or loss arising on derecognition of the asset (calculated as the difference between the net disposal proceeds and the carrying amount of the asset) is included in the Statement of Profit or Loss when the asset is derecognised.

The residual values, useful lives and methods of amortisation of Intangible Assets are reviewed at each financial year end and adjusted prospectively, if appropriate.

#### 2.6.3. AMORTISATION OF INTANGIBLE ASSETS:

Amortization of the asset begins on a straight-line basis over the period of expected future benefit from the related project. Amortization is recognized in the Statement of Profit and Loss. During the period of development, the asset is tested for impairment annually.

Estimated useful life of the following assets:

CII.... & A ....4..

Class of Assets	Useful life in years
Internally Developed Intangible	05
Computer Software	05
Technical and Marketing Know-How	10
Brands/Trade Mark / Goodwill	10

The residual values, useful lives and methods of amortisation of Intangible Assets are reviewed at each financial year end and adjusted prospectively, if appropriate.

For transition to Ind AS, the Company has elected to continue with the carrying value of all its Intangible Assets recognised as on 1st April, 2016 (date of transition) measured as per previous GAAP as its deemed cost on the date of transition.



## 2.7 IMPAIRMENT OF PROPERTY PLANT & EQUIPMENT AND INTANGIBLE ASSETS

Carrying amount of tangible and intangible assets are reviewed at each Balance Sheet date. These are treated as impaired when the carrying cost thereof exceeds its recoverable value. Recoverable value is higher of the asset's net selling price or value in use. Value in use is the present value of estimated future cash flows expected to arise from the continuing use of an asset and from its disposal at the end of its useful life. Net selling price is the amount receivable from the sale of an asset in an arm's length transaction between knowledgeable, willing parties, less the cost of disposal. An impairment loss is charged for when an asset is identified as impaired. The impairment loss recognised in prior accounting period is reversed if there has been a change in the estimate of recoverable amount.

#### 2.8 INVENTORIES

- Raw Materials, Packing Materials, Work-in-Process and Finished Goods are valued at lower of cost or net realisable value. Cost is determined by using FIFO method. Cost comprises of all costs of purchases (net of CENVAT/GST credit, rebates, trade discount etc.), costs of conversion and cost incurred to bring the inventories to the present location and condition.
- Stores and Spares (excluding capital spares) are charged to consumption as and when purchased.

Net realisable value is the estimated selling price in the ordinary course of business.

#### 2.9 REVENUE RECOGNITION

Revenue is recognized to the extent that it is probable that the economic benefits will flow to the Company and the revenue can be reliably measured, regardless of when the payment is being made. Revenue is measured at the fair value of the consideration received or receivable, taking into account contractually defined terms of payment and excluding taxes or duties collected on behalf of the government, discounts and rebates.

- Revenue from Domestic sale is recognised on transfer of significant risks and rewards of ownership which is based on the dispatch of goods.
- Revenue from Export sale is recognised on transfer of significant risks and rewards of ownership based on Bill of lading date.
- Revenue in respect of other income/claims, etc. is recognised only when it is reasonably certain that ultimate collection will be made.

#### Interest Income:

For all financial instruments measured at amortised cost, interest income is measured using the Effective Interest Rate (EIR), which is the rate that exactly discounts the estimated future cash flows through the contracted or expected life of the financial instrument, as appropriate, to the net carrying amount of the financial asset.





#### Dividend Income;

Dividend income is recognised when the Company's right to receive the payment is established, which is generally when shareholders approve the dividend.

#### 2.10 FINANCIAL INSTRUMENTS:

A financial instrument is any contract that gives rise to a financial asset of one entity and a financial liability or equity instrument of another entity.

#### FINANCIAL ASSETS:

Initial Recognition and Measurement:

All financial assets are recognised initially at fair value plus, in the case of financial assets not recorded at fair value through profit or loss, transaction costs that are attributable to the acquisition of the financial asset.

Subsequent Measurement:

For purposes of subsequent measurement, financial assets are classified in three categories:

- Financial assets at amortised cost
- · Equity instruments measured at fair value through other comprehensive income (FVTOCI)
- Investments measured at fair value through Profit & Loss (FVTPL)

Financial Assets at Amortised Cost:

A financial asset is measured at the amortised cost if both the following conditions are met:

- a) The asset is held within a business model whose objective is to hold assets for collecting contractual cash flows, and
- b) Contractual terms of the asset give rise on specified dates to cash flows that are solely payments of principal and interest (SPPI) on the principal amount outstanding.

After initial measurement, such financial assets are subsequently measured at amortised cost using the effective interest rate (EIR) method. Amortised cost is calculated by taking into account any discount or premium on acquisition and any fees or costs that are an integral part of the EIR.

#### Equity Instruments at FVTOCI:

For equity instruments not held for trading, an irrevocable choice is made on initial recognition to measure it at FVTOCI. All fair value changes on such investments, excluding dividends, are recognized in the OCI. There is no recycling of the amounts from OCI to profit or loss, even on sale or disposal of the investment. However, on sale or disposal the company may transfer the cumulative gain or loss within equity.

#### Financial Assets at FVTPL:

Even if an instrument meets the two requirements to be measured at amortised cost or fair value through other comprehensive income, a financial asset is measured at fair value through profit or loss if doing so eliminates or significantly reduces a measurement or recognition inconsistency (sometimes referred to as "accounting mismatch") that would otherwise arise

from measuring assets or liabilities or recognising the gains and losses on them on different bases. All other financial assets are measured at fair value through profit or loss.

#### DERECOGNITION:

A financial asset (or, where applicable, a part of a financial asset or part of a group of similar financial assets) is primarily derecognised (i.e. removed from the Company's statement of financial position) when:

- i) The rights to receive cash flows from the asset have expired, or
- ii) The Company has transferred its rights to receive each flows from the asset or has assumed an obligation to pay the received cash flows in full without material delay to a third party under a "pass-through" arrangement and either;
  - a) The Company has transferred substantially all the risks and rewards of the asset, or
  - b) The Company has neither transferred nor retained substantially all the risks and rewards of the asset but has transferred control of the asset.

#### IMPAIRMENT OF FINANCIAL ASSETS:

The company applies the expected credit loss (ECL) model for measurement and recognition of impairment loss on the following financial assets and credit tisk exposures:

- · Financial assets at amortised cost.
- Trade Receivables

The company follows 'simplified approach' for recognition of impairment loss allowance on trade receivables. Under this approach the company does not track changes in credit risk but recognises impairment loss allowance based on lifetime ECLs at each reporting date. For this purpose the company uses a provision matrix to determine the impairment loss allowance on the portfolio of trade receivables. The said matrix is based on historically observed default rates over the expected life of the trade receivables duly adjusted for forward looking estimates.

For recognition of impairment loss on other financial assets and risk exposures, the company determines whether there has been a significant increase in the credit risk since initial recognition. If credit risk has not increased significantly, 12-month ECL is used to provide for impairment loss. However, if credit risk has increased significantly, lifetime ECL is used. If, in a subsequent period, credit quality of the instrument improves such that there is no longer a significant increase in credit risk since initial recognition, then the company reverts to recognising impairment loss allowance based on 12-month ECL.

For assessing increase in credit risk and impairment loss, the company combines financial instruments on the basis of shared credit risk characteristics with the objective of facilitating an analysis that is designed to enable significant increases in credit risk to be identified on a timely basis.

Lifetime ECL are the expected credit losses resulting from all possible default events over the expected life of a financial instrument. The 12-month ECL is a portion of the lifetime ECL which results from default events on a financial instrument that are possible within 12 months after the reporting date.

ECL is the difference between all contractual cash flows that are due to the company in accordance with the contract and all the cash flows that the entity expects to receive (i.e., all cash shortfalls), discounted at the original EIR. The ECL impairment loss allowance (or reversal) recognized during the period in the statement of profit and loss and the cumulative loss is reduced from the carrying amount of the asset until it meets the write off criteria, which is generally when no cash flows are expected to be realised from the asset.

#### FINANCIAL LIABILITIES:

Initial Recognition and Measurement:

All financial liabilities are recognised initially at fair value and, in the case of loans and borrowings and payables, net of directly attributable transaction costs. The Company's financial liabilities include trade and other payables, loans and borrowings including bank overdrafts, financial guarantee contracts.

Subsequent Measurement:

This is dependent upon the classification thereof as under:

Loans and Borrowings:

After initial recognition, interest-bearing loans and borrowings are subsequently measured at amortised cost using the EIR method. Gains and losses are recognised in profit or loss when the liabilities are derecognised as well as through the EIR amortisation process. Amortised cost is calculated by taking into account any discount or premium on acquisition and fees or costs that are an integral part of the EIR. The EIR amortisation is included as finance costs in the statement of profit and loss.

Derecognition:

A financial liability is derecognised when the obligation under the liability is discharged or cancelled or expires. When an existing financial liability is replaced by another from the same lender on substantially different terms, or the terms of an existing liability are substantially modified, such an exchange or modification is treated as the derecognition of the original liability and the recognition of a new liability. The difference in the respective carrying amounts is recognised in the statement of profit or loss.

#### OFFSETTING OF FINANCIAL INSTRUMENTS:

Financial assets and financial liabilities are offset and the net amount is reported in the Balance Sheet if there is a currently enforceable legal right to offset the recognised amounts and there is an intention to settle on a net basis, to realise an asset and settle the liabilities simultaneously.

177

#### **EQUITY INSTRUMENTS:**

An equity instrument is any contract that evidences a residual interest in the assets of an entity in accordance with the substance of the contractual arrangements. These are recognised at the amount of the proceeds received, net of direct issue costs.

#### 2.11 EMPLOYEE BENEFITS

Defined Contribution Plan:

The Company's contribution paid / payable during the year to Provident Fund, ESIC, Superannuation Fund etc., are recognized as expenses in the Statement of Profit and Loss. These are approved / recognised schemes of the Company.

Defined Benefit Plan:

The Company's annual liability towards Gratuity is funded on the basis of actuarial valuation furnished by the Independent Actuarial Valuer / Life Insurance Corporation of India under Group Gratuity Scheme.

• The undiscounted amount of short-term employee benefit expected to be paid in exchange for the service rendered by employees is recognised during the period when the employee renders the service. These benefits include compensated absences such as paid annual leave and performance incentives and are determined using the Projected Unit Credit Method. Compensated absences which are not expected to occur within twelve months after the end of the period in which the employee renders the related services are recognised as an actuarially determined liability at the present value of the defined benefit obligation at the Balance sheet date. Actuarial gains and losses are recognised immediately in the Balance Sheet with a corresponding effect in the Statement of Other Comprehensive Income. Past service cost is recognised immediately in the Statement of Profit or Loss.

#### 2.12 BORROWING COST

Borrowing costs comprising of interest and other costs that are incurred in connection with the borrowing of funds, that are attributable to the acquisition or construction of qualifying assets are considered as a part of cost of such assets less interest earned on the temporary investment. A qualifying asset is one that necessarily takes substantial period of time to get ready for the intended use. All other borrowing costs are charged to Statement of Profit & Loss in the year in which they are incurred.

#### 2.13 LEASES:

The determination of whether an arrangement is (or contains) a lease is based on the substance of the arrangement at the inception of the lease. The arrangement is, or contains, a lease if fulfillment of the arrangement is dependent on the use of a specific asset or assets and the arrangement conveys a right to use the asset or assets, even if that right is not explicitly specified in an arrangement.

#### (i) Company as a lessee

The Company's lease asset classes primarily consist of leases for land, buildings and furniture. The Company assesses whether a contract contains a lease, at inception of a contract. A contract is, or contains, a lease if the contract conveys the right to control the use of an identified asset for a period of time in exchange for consideration. To assess whether a contract conveys the right to control the use of an identified asset, the Company assesses whether: (i) the contract involves the use of an identified asset (ii) the Company has substantially all of the economic benefits from use of the asset through the period of the lease and (iii) the Company has the right to direct the use of the asset

At the date of commencement of the lease, the Company recognises a right-of-use asset ("ROU") and a corresponding lease liability for all lease arrangements in which it is a lessee, except for leases with a term of twelve months or less (short-term leases) and low value leases. For these short-term and low value leases, the Company recognises the lease payments as an operating expense on a straight-line basis over the term of the lease.

Certain lease arrangements include the options to extend or terminate the lease before the end of the lease term. ROU assets and lease liabilities includes these options when it is reasonably certain that they will be exercised. The right of-use assets are initially recognised at cost, which comprises the initial amount of the lease liability adjusted for any lease payments made at or prior to the commencement date of the lease plus any initial direct costs less any lease incentives. They are subsequently measured at cost less accumulated depreciation and impairment losses.

Right-of-use assets are depreciated from the commencement date on a straight-line basis over the shorter of the lease term and useful life of the underlying asset. Right of use assets are evaluated for recoverability whenever events or changes in circumstances indicate that their carrying amounts may not be recoverable. For the purpose of impairment testing, the recoverable amount (i.e., the higher of the fair value less cost to sell and the value-in-use) is determined on an individual asset basis unless the asset does not generate cash flows that are largely independent of those from other assets. In such cases, the recoverable amount is determined for the Cash Generating Unit (CGU) to which the asset belongs.

The lease liability is initially measured at amortised cost at the present value of the future lease payments. The lease payments are discounted using the interest rate implicit in the lease or, if not readily determinable, using the incremental borrowing rates in the country of domicile of these leases. Lease liabilities are remeasured with a corresponding adjustment to the related right of use asset if the Company changes its assessment if whether it will exercise an extension or a termination option.



## (ii) Company as a lessor

Leases for which the Company is a lessor is classified as a finance or operating lease. Whenever the terms of the lease transfer substantially all the risks and rewards of ownership to the lessee, the contract is classified as a finance lease. All other leases are classified as operating leases.

When the Company is an intermediate lessor, it accounts for its interests in the head lease and the sublease separately. The sublease is classified as a finance or operating lease by reference to the right of-use asset arising from the head lease. For operating leases, rental income is recognised on a straight-line basis over the term of the relevant lease.

### 2.14 FOREIGN CURRENCY TRANSACTIONS:

Transactions in foreign currencies are initially recorded at their respective functional currency spot rates at the date the transaction first qualifies for recognition.

Monetary assets and liabilities denominated in foreign currencies are translated at the functional currency spot rates of exchange at the reporting date.

Differences arising on settlement or translation of monetary items are recognised as income or expenses in the period in which they arise.

Non-monetary items that are measured in terms of historical cost in a foreign currency are translated using the exchange rates at the dates of the initial transactions. Non-monetary items measured at fair value in a foreign currency are translated using the exchange rates at the date when the fair value is determined. The gain or loss arising on translation of non-monetary items measured at fair value is treated in line with the recognition of the gain or loss on the change in fair value of the item (i.e., translation differences on items whose fair value gain or loss is recognised in OCI or profit or loss are also recognised in OCI or profit or loss, respectively).

## 2.15 TAXES ON INCOME:

Current Income Taxes:

Current income tax assets and liabilities are measured at the amount expected to be recovered from or paid to the taxation authorities. The tax rates and tax laws used to compute the amount are those that are enacted or substantively enacted, at the reporting date.

Current income tax relating to items recognised directly in equity is recognised in other comprehensive income / equity and not in the statement of profit and loss. Management periodically evaluates positions taken in the tax returns with respect to situations in which applicable tax regulations are subject to interpretation and establishes provisions where appropriate.

Deferred Taxes:

Deferred tax is provided using the liability method on temporary differences between the tax bases of assets and liabilities and their carrying amounts for financial reporting purposes at the reporting date.

Deferred tax liabilities are recognised for all taxable temporary differences, when the deferred tax liability arises from an asset or liability in a transaction that is not a business combination and, at the time of the transaction, affects neither the accounting profit nor taxable profit or loss.

Deferred tax assets are recognised for all deductible temporary differences, the carry forward of unused tax credits and any unused tax losses. Deferred tax assets are recognised to the extent that it is probable that taxable profit will be available against which the deductible temporary differences, and the carry forward of unused tax credits and unused tax losses can be utilised, except, when the deferred tax asset relating to the deductible temporary difference arises from the initial recognition of an asset or liability in a transaction that is not a business combination and, at the time of the transaction, affects neither the accounting profit nor taxable profit or loss.

The carrying amount of deferred tax assets is reviewed at each reporting date and reduced to the extent that it is no longer probable that sufficient taxable profit will be available to allow all or part of the deferred tax asset to be utilised. Unrecognised deferred tax assets are reassessed at each reporting date and are recognised to the extent that it has become probable that future taxable profits will allow the deferred tax asset to be recovered.

Deferred tax assets and liabilities are measured at the tax rates that are expected to apply in the year when the asset is realised or the liability is settled, based on tax rates (and tax laws) that have been enacted or substantively enacted at the reporting date.

Deferred tax relating to items recognised outside profit or loss is recognised outside profit or loss. Deferred tax items are recognised in correlation to the underlying transaction either in OCI or directly in equity.

Deferred tax assets and deferred tax liabilities are offset if a legally enforceable right exists to set off current tax assets against current tax liabilities.

Minimum Alternate Tax (MAT):

MAT paid in accordance with the tax laws in India, which give rise to future economic benefits in the form of adjustment of future income tax liability, is considered as an asset if there is convincing evidence that the Company will pay normal income tax after the specified years. Accordingly, MAT is recognised as a deferred tax asset in the Balance Sheet when the asset can be measured reliably, and it is probable that the future economic benefits associated with it will flow to the Company.

## 2.16 PROVISIONS AND CONTINGENT LIABILITIES:

Provisions involving substantial degree of estimation in measurement are recognized when there is a present obligation as a result of past events and it is probable that there will be an outflow of resources.

When the Company expects some or all of a provision to be reimbursed, the same is recognised as a separate asset, but only when the reimbursement is virtually certain. The expense relating to a provision is presented in the statement of profit and loss net of any reimbursement. If the effect of the time value of money is material, provisions are discounted using a current pre-tax rate that reflects, when appropriate, the risks specific to the liability. When discounting is used, the increase in the provision due to the passage of time is recognised as a finance cost.

A Contingent Liability is a possible obligation that arises from past events and the existence of which will be confirmed only by the occurrence or non-occurrence of one or more uncertain future events not wholly within the control of enterprise or a present obligation that arises from past events that may, but probably will not, require an outflow of resources.

Both provisions and contingent liabilities are reviewed at each Balance Sheet date and adjusted to reflect the current best estimates. Contingent Liabilities are not recognized but are disclosed in the notes.

### 2.17 EARNINGS PER SHARE:

Basic earnings per share is calculated by dividing the net profit or loss for the year attributable to equity shareholders by the weighted average number of equity shares outstanding during the year. The weighted average number of equity shares outstanding during the year are adjusted for events including a bonus issue, bonus element in right issue to existing shareholders, share split, and reverse share split (consolidation of shares).

For the purpose of calculating diluted earnings per share, the net profit or loss for the year attributable to equity shareholders and the weighted average number of equity shares outstanding during the year are adjusted for the effects of all dilutive potential equity shares

## 2.18 CASH AND CASH EQUIVALENT:

Cash and cash equivalent for the purpose of Cash Flow Statement comprise cash at bank and in hand and short term highly liquid investments which are subject to insignificant risk of changes in value.

## 2.19 CASH FLOW STATEMENT:

Cash flows are reported using the indirect method, whereby profit / (loss) before extraordinary items and tax is adjusted for the effects of transactions of non-cash nature and any deferrals or accruals of past or future cash receipts or payments. The cash flows from operating, investing and financing activities of the Company are segregated based on the available information.





## 2.20 COMMITMENTS:

Commitments are future liabilities for contractual expenditure. The commitments are classified and disclosed as follows:

- (a) The estimated amount of contracts remaining to be executed on capital accounts and not provided for; and
- (b) Other non-cancellable commitments, if any, to the extent they are considered material and relevant in the opinion of the Management.

## 2.21 SEGMENT REPORTING:

Operating segments are reported in a manner consistent with the internal reporting provided to the chief operating decision-maker. The chief operating decision-maker, who is responsible for allocating resources and assessing performance of the operating segments, has been identified as the Board of Directors that makes strategic decisions.

2.22 SIGNIFICANT ACCOUNTING JUDGEMENTS, ESTIMATES AND ASSUMPTIONS: The preparation of Financial Statements is in conformity with the recognition and measurement principles of Ind AS which requires the management to make judgements for estimates and assumptions that affect the amounts of assets, liabilities and the disclosure of contingent liabilities on the reporting date and the amounts of revenues and expenses during the reporting period and the disclosure of contingent liabilities. Differences between actual results and estimates are recognized in the period in which the results are known/ materialize.

## 2.23 ESTIMATES ASSUMPTIONS AND JUDGEMENTS:

The key assumptions concerning the future and other key sources of estimation uncertainty at the reporting date, that have a significant risk of causing a material adjustment to the carrying amounts of assets and liabilities within the next financial year, are described below. The Company based its assumptions and estimates on parameters available when the financial statements were prepared. Existing circumstances and assumptions about future developments, however, may change due to market changes or circumstances arising that are beyond the control of the Company. Such changes are reflected in the assumptions when they occur.

In the process of applying the Company's accounting policies, management has made the following judgements, which have the most significant effect on the amounts recognised in the financial statements:

## a) Estimation of current tax expense and deferred tax:

The calculation of the Company's tax charge necessarily involves a degree of estimation and judgement in respect of certain items whose tax treatment cannot be finally determined until resolution has been reached with the relevant tax authority or, as appropriate, through a formal legal process. The final resolution of some of these items may give rise to material profits/losses and/or cash flows. Significant judgments are involved in determining the provision for income taxes, including amount expected to be paid/recovered for uncertain tax positions.

## b) Recognition of deferred tax assets/liabilities:

The recognition of deferred tax assets/liabilities is based upon whether it is more likely than not that sufficient and suitable taxable profits will be available in the future against which the reversal of temporary differences can be deducted. To determine the future taxable profits, reference is made to the latest available profit forecasts.

## c) Estimation of Provisions & Contingent Liabilities:

The Company exercises judgement in measuring and recognising provisions and the exposures to contingent liabilities which is related to pending litigation or other outstanding claims. Judgement is necessary in assessing the likelihood that a pending claim will succeed, or a liability will arise, and to quantify the possible range of the financial settlement. Because of the inherent uncertainty in this evaluation process, actual liability may be different from the originally estimated as provision

## d) Estimated useful life of Property, Plant and Equipment:

Property, Plant and Equipment represent a significant proportion of the asset base of the Company. The charge in respect of periodic depreciation is derived after determining an estimate of an asset's expected useful life, its expected usage pattern and the expected residual value at the end of its life. The useful lives, usage pattern and residual values of Company's assets are determined by management at the time the asset is acquired and reviewed periodically, including at each financial year end. The lives are based on historical experience with similar assets as well as anticipation of future events, which may impact their life, such as changes in technology etc.

## e) Estimation of Provision for Inventory:

The Company writes down inventories to net realisable value based on an estimate of the realisability of inventories. Write downs on inventories are recorded where events or changes in circumstances indicate that the balances may not be realised. The identification of write-downs requires the use of estimates of net selling prices of the down-graded inventories. Where the expectation is different from the original estimate, such difference will impact the carrying value of inventories and write-downs of inventories in the periods in which such estimate has been changed.

## f) Estimation of Defined Benefit Obligation:

The present value of the defined benefit obligations depends on a number of factors that are determined on an actuarial basis using a number of assumptions. The assumptions used in determining the net cost (income) for post-employment plans include the discount rate. Any changes in these assumptions will impact the carrying amount of such obligations.

g) The Company determines the appropriate discount rate at the end of each year. This is the interest rate that should be used to determine the present value of estimated future cash outflows expected to be required to settle the defined benefit obligations. In determining the



appropriate discount rate, the Company considers the interest rates of government bonds of maturity approximating the terms of the related plan liability.

## h) Estimated fair value of Financial Instruments.

The fair value of financial instruments that are not traded in an active market is determined using valuation techniques. The Management uses its judgement to select a variety of methods and make assumptions that are mainly based on market conditions existing at the end of each reporting period.





Lyka Labs Limited

Notes to the Standalone Financial Statements for the Year Ended 31st March, 2023

 Property Plant and Equipment Carrying amounts of:

Caraina amounte of	•	111111111111111111111111111111111111111
Particulare	Ar at 21 at Basech	A C C C C C C C C C C C C C C C C C C C
C IDITAL ID	AS AL SEST MANCH,	As at 31st Pagen,
	2023	2022
Land	1,513.36	2,733.33
Buildings	1,682.53	2,530.57
Plant and Machinery	1,099.01	1,255.32
Computers	12.14	9.86
Vehicles	7.04	13.12
Furnitures and Fixtures	112.10	127.85
Office Equipments	9.58	9.74
Right To Use Property	294.77	38.00

									(⊀in bakh)
Particulars	Land	Buildings	Plant and	Computers	Vehicles	Furnitures and	Office	Right To Use	Total
			Machinery			Fixtures	Equipments	Property	
Gross Black									
(Cost or Deemed Cost):									
Balance at 31st March, 2022	3,113.31	4,179.87	3,842,37	39.30	17.80	266.29	15.27	262.22	11,736.45
Additions	,	237.60	97.55	8.35	20.55	6.15	3.00	314.42	687.64
Defetion	(1,361.32)	(1,480.59)	(17.06)	•	(28.73)	,	•		(2,887.70)
Balance at 31st March, 2023	1,751.99	2,936.88	3,922,86	47.66	9.62	272.45	18.27	576.64	95 35 9
Accumulated Depreciation									
and impairment:									
Balance at 31st March, 2022	379.99	1,649.30	2,587.05	29,45	4.68	138.45	5.53	224.22	5.018.67
Depreciation for the year	40.43	131.57	246.03	4.78	2.87	21.91	3,15	57.65	508.40
Deletion	•	(526.52)	(1.55)		(4.97)		•	' '	(533.04)
Disposals / Written Off /	(181.78)		(7.68)	1,30		,	•	•	(188.16)
Adjustment			•						
Balance at 31st March, 2023	738 63	1 250 35	3 872 85	25 53		20031	0	10 707	10 700 4
Carryline amounts of .		20010404	705200	tr'es	7.30	100.30	0.03	70.102	4,605.87
Ratance at 31st March 2027	50 000 0			Š	1	1			
researce of 315t Ivial City 2022	4,755.53	1,5,055,7	1,255.32	8.5	13.12	127.85	9.74	38.00	6,717.78
Balance at 31st March, 2023	1,513,36	1,682.53	1,099.01	12.14	7.04	112.10	9.58	294.77	4.730.52
The Company has not revalued its Property, Plant and Equipment (Including Right of Use assets) or intangible assets or both during the year.	its Property, Plant a	nd Equipment (incl.	uding Right of Use	assets) or intang	tole assets or both	during the year.			
			,						

COTH AGE



Lyka Labs Limited Notes to the Standalone Financial Statements for the Year Ended 31st March, 2023

(₹ in lakh) . at 31st March, 2022	1,618.18	1.623.49
As at 31st March, As at 31st Merch, 2023	1,623.49 (306.43) 193.31	1,510,37
5.1 Details or Langible Capital Work in Progress: Particulars 2023	Opening balance Capitalised Additions during the year	Closing Balance

3.2 Capital Work in Progress (CWIP) Tangible Ageing 5chedule :	Ar 1+ 01 + 01 + 01 + 0000

As at 31st March, 2023					(₹ in lakh)
Particulars	<1 Year	1-2 Year	2-3 Years	> 3 Years	Total
Projects in Progress	114.83	5,31	10.80	858.25	989.19
Projects temporarily suspended		•	,	521.18	521.18
Total	114.83	5.31	10.80	1,379.44	1,510.37
Expected Completion schedule of Capital Work in Progress :	Progress:				(₹in Balch)
Particulars	111	1	To be completed		
	<1 Year	1-2 Year	2-3 Years	> 3 Years	Total
Project - I	30.00	٠	•	•	30.00
Project - II	1,911.33	•	•	•	1,911.33
Project - III	٠		•	521.18	521.18
1100	440			7	27.024.0
lotal	1,941.33	-	•	521.18	2,462.52

As at 31st March, 2022					(₹ in lakh)
Particulars	<1 Year	1-2 Year	2-3 Years	> 3 Years	Total
Projects in Progress Projects temporarily suspended	5.31	10.80	. ,	1,077.85	1,093.96
Total	5.31	10.80	,	1,607.38	1,623.49

Expected Completion schedule of Capital Work in Progress :	Progress :				(₹in lakhi)
Particulars	3	Ţ	To be completed		
	<1 Year	1-2 Year	2-3 Years	> 3 Years	Total
Project - I	30.00	,	٠	١	30.00
Project - II	•	1,350.00	•		1,350.00
Project - III	•	•	•	529.53	529.53



Total

Lyka Labs Limited Notes to the Standalone Financial Statements for the Year Ended 31st March, 2023

4 Intangible Assets

ParticularsAs at 31stMarch, 2023Internally Developed Intangible Assets474.02570.16Computer Software Intangible Assets (Trade Mark/Brand)8.419.34Intangible Assets (Goodwill) Technical and Marketing Knowhow22.061,312.34	Carrying amounts of :		(₹ in lakh)
ets 474.02 2022 474.02 4.4.02	Particulars	As at 31st	As at 31st March,
ets 474.02 8.41 d) 1,011.62 22.06 305.95		March, 2023	2022
ets 474.02 8.41 d) 1,011.62 1,22.06 305.95	•		
8.41 1,011.62 1,021.06 305.95	Internally Developed Intangible Assets	474.02	570.16
d) 1,011.62 1, 22.06 305.95	Computer Software	8.41	
305.95	Intangible Assets (Trade Mark/Brand)	1,011.62	1,312.34
305.95	Intangible Assets (Goodwill)	22.06	
	Technical and Marketing Knowhow	305.95	401.66

3,157.80 371.78 843.23 5,451.30 4,001.03 2,293.50 1,822.05 (₹ in lakh) 5,823.08 Total 207.84 95.72 401.66 303.55 609.50 609.50 305,95 Technical and Marketing Knowhow 22,06 22.59 0.53 0.53 22.59 Intangible (Goodwill) Assets 2,137.66 603.13 Intangible Assets 302.41 2,740.79 1,011.62 3,450.00 3,752.41 1,312.34 (Trade Mark / Brand) 139.29 0.93 8.41 148.63 9.34 148.63 140.22 Computer Software Intangible Assets 673.01 142.92 474.02 815,93 570.16 1,289.95 1,243.17 (Research and development expenditure) Developed Accumulated Amortisation and Gross Block (Cost or Deemed Balance at 31st March, 2023 Balance at 31st March, 2023 Balance at 31st March, 2023 Balance at 31st March, 2022 Balance at 31st March, 2022 Balance at 31st March, 2022 Amortisation for the year Carrying amounts of: mpairment: Particulars Additions Cost):

The management has reviewed useful life of intangible assets & decided to change the estimated useful life of certain intangible assets like



4.1 Details of Intangible Assets under Development :

Details of Intangible Assets under Development:		(₹ in lakh)
Particulars	As at 31st	As at 31st March,
	March, 2023	2022
Opening balance	150.82	821.76
Capitalised	(46.78)	(422.55)
Additions during the year	,	
Disposals / Written Off / Adjustment	8.24	(248.39)
Closing Balance	112.28	150.82
9:::20	02.217	77

4.2 Capital Work In Progress (CWIP) Intangible Ageing Schedule : As at 31st March, 2023

As at 31st March, 2023					(₹ in lakh)
Particulars	<1 Year	1-2 Year	2-3 Years	2-3 Years > 3 Years	Total
Projects in Progress Projects temporarily suspended	8.24		. ,	31.22	39.46
Fotal	8.24		•	104.04	112.28

As at 31st March, 2022 Particulars

150.82 78.00 (₹ in lakh) Total 69.73 87.20 > 3 Years 8.27 63.62 2-3 Years 1-2 Year <1 Year Projects temporarily suspended Projects in Progress





Total

5 Non-Current Investments	(뚝 in lakh)
5 14011 CALLETT HITCOGNETIC	{ > 111 10 (11) }

Particulars	As at 31st	March, 2023	As at 31st	March, 2022
	No of	Amount	No of	Amount
	Shares/units		Shares/units	
Investments:				
Investments in Equity Shares of Subsidiaries (Unquoted)				
(At cost):				
(I) Equity Shares of ₹ 10 each fully paid up in Lyka BDR International Ltd	14,674,995	1,469.05	14,674,995	1,469.05
(ii) Equity Shares of 代 10 each fully paid up in Lyka Exports Ltd	5,383,636	1,771.25	5,383,636	1,771.25
Total		3,240.30		3,240.30

Current Investments				(₹ in lakh)
Particulars	As at 31st	As at 31st March, 2023		March, 2022
	No of Shares/units	Amount	No of Shares/units	Amount
Investments at FVTPL: Investments in Mutual Fund: Debt Mutual Fund Birla Sun Life Plus Collection HDFC Liquid Fund Post IPO Collection	12.664 18.154	0.05 0.80	12.664 18.154	0.04 0.75
Total		0.84		0.80





7

	(₹ in lakh)
As at 31st March,	As at 31st March,
2023	2022
593.89	472.18
1,032:45	1,032.45
1 626 34	1,504.63
	2023

Other Non - Current Assets		(₹ in lakh)
Particulars	As at 31st March, 2023	As at 31st March, 2022
(Unsecured, considered good)		
Capital Advances	8.81	3 <b>7.</b> 27
Balance with Government Authorities	94.36	94.36
Total	103.17	131.63

8	Non - Current Tax Assets		(ኛ in lakḫ)
	Particulars	As at 31st March,	As at 31st March,
		2023	2022
	Advance Tax and Tax deducted at source	511.09	469.74
	Total	511.09	469.74

Inventories		(₹ in lakh)
Particulars	As at 31st March,	As at 31st March,
	2023	2022
Raw Materials (Refer Note No. 40)	228.84	313.04
Packing Material (Refer Note No. 40)	259.06	420.06
Work-in-Progress	70.81	38.79
Finished Goods	135.25	46.56
Total	693.96	818.44

Inventory write down is accounted, considering the nature of inventory, age, liquidation plan and net realisable value. Write down of inventories during the year amount to ₹ 38.07 lakh (Previous year ₹ 10.72 lakh). The effect of these write down were recognised in cost of materials consumed, and changes in value of inventories of work-in-progress, stock-in-trade and finished goods in the Statement of Profit and Loss.



10

11

Trade Receivables		
Particulars	As at 31st March,	As at 31st March,
	2023	2022
(Unsecured)		
Considered Good	1,715.97	1,758.84
Considered Doubtful	34.50	22.37
Less: Provision for Expected Credit Loss	(34.50)	(22.37)
Total	1,715.97	1.758:84

# 10.1 Trade receivables ageing:

Particulars	Outs	Outstanding for following periods from due date of payment				
	Less than 6 months	6 months-1 year	1-2 years	2-3 years	More than 3 Years	Total
(i) Undisputed Trade receivables - considered good (ii) Disputed Trade receivables -	1,405.81	197.10	47.87	4.32	11.09	1,661.87 88.61
considered good						
Total ; Trade	1,405.81	197.10	47.87	4.32	95.37	1,750.47

As at 31st March, 20	022					(₹.in lakh)
Particulars	Out	standing for follow	ving periods from	due date of payi	ment	
	Less than 6 months	6 months-1 year	1-2 years	2-3 years	More than 3 Years	Total
(i) Undisputed Trade receivables - considered good	1,599.83	77.26	5.24	10.27		1,692.60
(ii) Disputed Trade receivables - considered good	-	-	4.32	-	84.28	88.61
Total : Trade	1,599,83	77.26	9.56	10.27	84.28	1,781.21

Cash and Cash Equivalents			(₹ in lakh)
Particulars		As at 31st March,	As at 31st March,
		2023	2022
(A) Cash and Cash Equivalents			
Balances with Banks		50.39	26.49
Cash on hand		7.39	1.53
(B) Bank Balances other than Cash and Cash Equ	lvalents		
Deposits with Banks (Lien against OD) (Refer Note	e No. 21)	811.79	1,510.29
Total	(4) The same of th	<u>869.57</u>	1,538.31



2 Current Loans		(₹ in lakh)
Particulars	As at 31st March,	As at 31st March,
	2023	2022
(Unsecured, considered good)		
Loan to Employees	7.44	3.71
Loan to Subsidiarles	554.00	
Total	561.44	3.71

3 Other Current Financial Assets		(₹ in takh)
Particulars	As at 31st March,	As at 31st March,
	2023	2022
(Unsecured, considered good)		
Deposits	21.94	24.50
Others	170.85	81,34
Total		105.83

Other Current Assets		{₹ in lakh)
Particulars	As at 31st March, 2023	As at 31st March, 2022
Trade Advances	12.98	141.54
Prepaid Expenses	61.19	139.28
Balance with Government Authorities	120.86	212.60
Total	195.03	493.42





Share Capital (5 in la				(₹ in lakh)
Particulars	As at 31st	March, 2023	As at 31st Ma	rch, 2022
	Number of shares	Amount (택)	Number of shares	Amount (₹)
Authorised				
Equity Shares of ₹ 10/- each	48,000,000	4,800.00	48,000,000	4,800.00
Redeemable Preference Shares of ₹ 100/- each	200,000	200.00	200,000	200.00
	48,200,000	5,000.00	48,200,000	5,000,00
issued, Subscribed and Fully Paid				
Equity Shares of ₹ 10/- each	30,690,000	3,069.00	28,690,000	2,869.00
Redeemable Preference Shares of ₹ 100/- each	108,570	108,57	108,570	108.57
Total	30,798,570	3,177.57	28,798,570	2,977.57

### 15.1 Rights, preferences and restriction attached to equity shares :

The Company has only one class of equity shares having par value of ₹ 10 per share. Each holder of equity share is entitled to one vote per share.

In the event of liquidation of the Company, the holders of the equity shares will be entitled to receive remaining assets of the Company after distribution of all preferential amounts. The distribution will be in the proportion to the number of equity shares held by the shareholders.

During the year ended 31st March 2023, Company has allotted 20,00,000 Equity shares to IPCA Laboratories Ltd at a price of Rs. 139.50 (including premium), hence our equity capital and securities premium shall stand increased.

15.2 Reconciliation of number of shares outstanding as at the beginning and end of the year

Particulars	As at 31s	t March, 2023	As at 31st March, 2022	
	Equity Shares	Preference Shares	Equity Shares	Preference Shares
Balance as at the beginning of the Year	28,690,000	108,570	28,690,000	108,570
Add : Issued during the Year	2,000,000	-	1-03-0	
Balance as at the end of the Year	30,690,000	108,570	28,690,000	108,570

15.3 Details of Shares held by the shareholders holding more than 5% shares in the Company

Name of the shareholders	As at 31st	March, 2023	As at 31st March, 2022	
'	No of	% of Shares	No of	% of Shares
	Shares held		Shares held	101111111111111111111111111111111111111
Equity Shares of ₹ 10/- each				•
Ipca Laboratories Limited	9,624,923	31.36%	7,624,463	26.\$8%
Nehal Narendra Gandhi	2,265,082	7.38%	1,157,453	4.03%
10% Cumulative Redeemable Preference Shares				
Dr. D. B. Parikh	108,570	100.00%	108,570	100.00%



15.4 Details of shares held by promoter / promoter group

Name of the promoter /	As at 31st March, 2023				
promoter group	No, of shares at the beginning of the year	Change during the year	No, of shares at the end of the year	% of Total shares	% Change during the year
Equity Shares of ₹ 10/- each					
Kunal Narendra Gandhi	1,018,376	50,776	1,069,152	3.48%	4.99%
Nehal Narendra Gandhi	1,157,453	1,107,629	2,265,082	7.38%	95.70%
Narendra Ishwarial Gandhi	1,167,629	(1,167,629)	-	0.00%	-100.00%
Narendra Ishwarlal Gandhi HUF	1,400,776	(50,776)	1,350,000	4.40%	-3.62%
Enaj Trading & Investment Pvt. Ltd:	993,827	-	993,827	3.24%	0.00%
Bhawna Godha	6,000	-	6,000	0.02%	0.00%
Neetu Godha	10,000	-	10,000	0.03%	0.00%
Usha Premchand Godha	10,686	-	10,686	0.03%	0.00%
Premchand Godha	10,900	1 4	10,900	0.04%	0.00%
Pranay Godha	300,000		300,000	0.98%	0.00%
Lyka Generics Limited	12,100	-	12,100	0.04%	0.00%
lpca Laboratories Limited	7,624,463	2,000,460	9,624,923	31.36%	26.24%

Name of the promoter /	As at 31st March, 2022				7
promoter group	No. of shares at the	Change during the year	No. of shares at the end of	% of Total shares	% Change during the year
	beginning of		the year		
Equity Shares of ₹.10/- each					
Kunai Narendra Gandhl	1,006,642	11,734	1,018,376	3.55%	1.17%
Nehal Narendra Gandhi	1,144,803	12,650	1,157,453	4.03%	1.10%
Narendra Ishwarlal Gandhi	1,167,629	4	1,167,629	4.07%	0.00%
Narendra Ishwarlal Gandhi HUF	1,400,776	{	1;400,776	4.88%	0.00%
Enal Trading & Investment Pvt. Ltd.	982,415	11,412	993,827	3.46%	1.16%
8hawna Godha	-	6,000	6,000	0.02%	100.00%
Neetu Godha	-	10,000	10,000	0.03%	100.00%
Ushá Premchand Godha	-	10,686	10,686	0.04%	100.00%
Premchand Godha	] -	10,900	10,900	0.04%	100,00%
Pranay Godha Lyka Genérics Limited (formerl <b>y</b>	-	300,000	300,000	1,05%	100.00%
known as Lyka Animal Healthcare Limited)	-	12,100	12,100	0.04%	100.00%
Ipca Laboratories Limited-Buyback Account Operated by Ms Arihant Capital Markets Ltd		7,624,463	7,624,463	26.58%	100.00%



16	Other Equity	(弋 In lakh)

Particulars	As at 31st March,	As at 31st March,
	2023	2022
Capital Reserve	50.68	50.68
Securities Premium Account	12,333.97	9,743.97
General Reserve	625.30	625.30
Retained Earning	(10,180.07)	(8,845.10)
Money Received against Share Warrants (Refer Note No. 16.2)	1,743.75	-
Total	4,573.63	1,574.85

### 16.1 Nature of Reserves:

#### Capital Reserves

The Capital reserve is created from the of forfeiture of equity warrants and receipts of subsidy for setting up the factories. In backward areas for performing research on critical medicines for the betterment of the society.

#### Securities Premium

Securities Premium account comprises of the premium on issue of shares. The reserve is utilised in accordance with the specific provision of the Companies Act, 2013.

### General Reserves

The General reserve is used from time to time to transfer profits from retained earnings for appropriation purposes. As the General reserve is created by a transfer from one component of equity to another and is not an item of other comprehensive income, items included in the General reserve will not be reclassified subsequently to the statement of profit and loss.

16.2 During the year ended 31st March 2023, the Company has Issued 50,00,000 Warrants convertible into Equity Shares to Ipca Laboratories. Ltd at a price of Rs. 139.50 per warrant, against which the Company has received 25% of the amount and shown under other equity, Each Warrant is convertible into One (1) Equity Share and the conversion can be exercised at any time during the period of Eighteen (18) months from the date of allotment of Warrants, in one or more tranches, as the case may be, on such terms and conditions as applicable.



.7 1	Von Current Borrowings		(₹ in lakh)
[	Particulars	As at 31st March, 2023	As at 31st March, 2022
ι	Unsecured Loan:		
	10% Redeemable Preference Shares of ₹ 100/- each	107.76	<i>7</i> 7.74
	(for terms of preference shares Refer Note no. 17.1)		
	Loans and Advances from related parties (Refer Note no. 17.2)	6,232.50	6,085.00
1	Total Total	6,340.26	6,162.74

Details of terms of repayment and security provided for in respect of the Long-Term Borrowings as follows:

- 17.1 108570 10% Cumulative Redeemable Preference Shares of Rs.100 each fully paid up were issued on 30th September 2005 redeemable at the option of the company but not later than 20 years from the date of allotment.

  17.2 Interst on Loan and Advances from related parties ranges between 9% p.a. to 11% p.a. (simple interest).

Other Non-current Financial Liabilities		(축 in lakh)
Particulars	As at 31st March, 2023	As at 31st March, 2022
Security Deposit Interest Accured but not due on Borrowings	85.83 0.81	68.47 152.73
Total	86.64	221.20

Lease Liabilities		(₹ in lakh)
Particulars	As at 31st March,	As at 31st March,
	2023	2022
Lease Liabilities - Non Current	208.06	
Lease Liabilities - Current	84.45	28.76
Total	292.51	

Non Current Provisions		(₹ in lakh)
Particulars	As at 31st March, 2023	As at 31st March, 2022
Employee Benefits: Provision for Leave Encashment	54.61	55.17
Provision for Gratuity	157.98	188,98
Total	212.59	<u>2</u> 44.15

20 Deferred Tax Liabilities (net)		(₹ in lakh)
Particulars	As at 31st March, 2023	As at 31st March, 2022
Deferred Tax Liabilities	398.88	411.76
Total	398.88	411.76

Deferred Tax (Assets) / Liabilities in relation to:		(R in lakh)
Particulars	As at 31st March,	As at 31st March,
	2023	2022
On Account of Property, Plant and Equipment	489.74	708.43
On Account of Section 43B Disallowances	(82.99)	(291.60)
On Account of IndAS Adjustments	(8.12)	(5.07)
Total	398.63	411.75



(₹ in lakh) 21 Current Borrowings Particulars As at 31st March, As at 31st March, 2023 2022 Secured Loans: From Bank 321.39 364.69 Loans repayable on demand (Secured Against Fixed Deposits with AU Small Finance Bank) (Refer Note No. 11) From Others Current Maturities of Long-Term Borrowings 4,669.06 Unsecured: 442.50 1,625,00 Loans and Advances from related parties 763.89 6,658.75 Total

Details of terms of repayment in respect of Short -Term Borrowings:

- 21.1 Interest on Loans repayable on demand ranges from 5.90% p.a. to 7.50% p.a. ( simple Interest ).
- 21.2 Interest on Loans from related parties ranges from 9% p.a. to 11% p.a. ( simple Interest ).

22	Trade Payables		(₹ in lakh)
	Particulars	As at 31st March,	As at 31st March,
		2023	2022
	(i) Total outstanding dues of Micro Enterprises and Small Enterprises	449.12	445.98
	(ii) Total outstanding dues of Creditors other than Micro Enterprises and	373.82	422.28
	Small Entergrises		
	Total	822.94	868.26

22.1 Details of dues to Micro, Small and Medium Enterprises as per MSMED Act, 2006 as per the records of the Company. **Particulars** As at 31st March, As at 31st March, 2023 2022 232.15 Principal Amount outstanding to suppliers under MSMED Act, 160.52 2006 beyond the appointed date Interest accrued on the dues to suppliers under MSMED Act, 2.65 2.72 2006 on the above amount Payment made to suppliers (Other than interest) beyond the NIL NIL appointed date, during the year Interest paid to suppliers under MSMED Act, 2006 (other than Section 16) NIL NIL Interest paid to suppliers under MSMED Act, 2006 (Section 16) NIL NIL Interest due and payable to suppliers under MSMED Act, NIL NIL 2006 for payments already made Interest accrued and remaining unpaid at the end of the year to NIL NIL suppliers under MSMED Act, 2006

## 22.2 Trade payables ageing :

As at 31st March, 2023 Particulars	Outs	standing for followi	ng periods from du	e	(₹ in lakh) Total
	Less than 1 year	1-2 years	2-3 years	More than 3 years	
MSME	449.12	_			449.12
Others Disputed dues – MSME	270.45 -	0.70 -	7.68	94.99	373.82
Disputed dues - Others	-	-	1	1	
Total	719.57	0.70	7.68	94.99	822.94





Particulars	Out	standing for following	ng periods from due		Total
	Léss than 1 year	1-2 years	2-3 years	More than 3 years	
MSME	445.06	0.47	0.02	0.43	445.98
Others Disputed dues – MSME	159.99	10.98	2.07	103.38	276.42
Disputed dues - Others				145.86	145.86
Total	605.05	11.45	2.09	249.66	868.26

Particulars	As at 31st March,	As at 31st March,
	2023	2022
Current Maturities of Long-Term Debt :		
Debentures - Privately Placed Non Convertible	13.00	1.3.00
Fixed Deposits	34.23	41.5
Interest Accrued and due	248.17	52.3
Employee dues	171.51	153.87
Payable Against Acquisition	86.23	
Creditors for:		
Expenses	167.61	233.0
Capital Expenditure	8.47	87.14
Trade Acceptances	1 -	5 <b>7</b> .60
Other Outstanding Liabilities	338.85	478.1
Total	1,068.07	1,116.60

Other Current Liabilities		(代 in lakh)	
Particulars:	As at 31st March,	As at 31st March,	
	2023	2022	
Other Payables:		10000	
Statutory dues	68.48	160.11	
Advance from Customers	71.65	108.33	
Advance Received for Sale of Assets	-	325.00	
Total	140.13	593.44	

5 Current Provisions		(₹ in lakh)
Particulars	As at 31st March, 2023	As at 31st March, 2022
Employee Benefits:	77.7	2022
Provision for Bonus	28,24	28.11
Provision for Gratuity	64.43	45.83
Provision for Leave Encashment	24.49	19.48
Provision for Superannuation	-	8.31
Total	117.16	101.73





Total

26	Revenue from Operations		(₹ in lakh)
	Particulars	For the Year Ended	For the Year Ended
		_31st March, 2023	31st March, 2022
	Sale of Products	7,631.07	15,477.08

### 26.1 Details of Sales of Products

Particulars	For the Year Ended	For the Year Ended
Particulars	31st March, 2023	31st March, 2022
Bulk Drugs	282.63	817.05
Formulations	7,348.44	14,660.04
Total	7,631.07	15,477.08

27 Other Operating Revenue (₹ in lakh) **Particulars** For the Year Ended For the Year Ended 31st March, 2023 31st March, 2022 Processing Charges Received 226.85 792.19 **Export Incentives** 36.70 38.64 37.69 Royalty 64.22 Commission Income 61.54 84.78 Other Operating Income 38.88 4.51 Total 428.19 957.80

3 Other Income		(₹ in lakh)
Particulars	For the Year Ended	For the Year Ended
	31st March, 2023	31st March, 2022
Interest from Banks on Deposits	88.98	64.11
Other Interest	132.27	94.95
Rent Received	14,92	41.10
Foreign Exchange Fluctuation	35.95	35.27
Miscellaneous Income	73.04	13.39
ECL Provision Income	•	23.17
Total	345.16	271.98

Particulars	For the Year Ended	For the Year Ended
	31st March, 2023	31st March, 2022
Opening stock of raw material and packing material	733.09	384.94
Add: Purchases	2,062.39	3,041.95
Less: Closing stock of raw material and packing material	(487.91)	(733.09)
Total	2,307.57	2,693.80





15,477.08

7,631.07

trade(a)-(b)

Changes in Inventories of Finished Goods, Work-In-Progress and S	tock-in-Trade	(₹ in lakt
Particulars	For the Year Ended	For the Year Ended
	31st March, 2023	31st March, 2022
As at the beginning of the year:		
Finished Goods	46.56	18,14
Work-in-Progress	38.79	26.77
Total Opening Stock (a)	85.34	44.91
As at the end of the year:		
Finished Goods	135.25	46.56
Work-in-Progress	70.81	38.79
Total Closing Stock (b)	206.05	85.35
Net decrease in Finished Goods, work-in-progress and stock in	(120.71)	(40.44

Employee Benefit Expenses		(代 in lakh)
Particulars	For the Year Ended	For the Year Ended
	31st March, 2023	31st March, 2022
Salaries and Wages	1,522.72	1,351.49
Contribution to Provident and Other Funds		
Provident / ESt Fund	79.38	88.84
Provision for Gratuity	33.99	20.75
Provision for Leave Encashment	17.29	32.14
Staff Welfare Expenses	94.92	128.74
Total	1,748.30	1,621.96

Finance Costs		(খ in lakh)
Particulars	For the Year Ended	For the Year Ended
	31st March, 2023	31st March, 2022
Interest Expenses on:		
Borrowings From Banks:		
Working Capital	29,82	10.79
Borrowing Others:		
Bill Discounting charges	2,33	7.34
Bank Charges	10.44	10.43
Term Loans	38.44	1,453.73
Others	1,075.98	509.85
Total	1,157.00	1,992.14





33	Other Expenses	(₹ In lakh)

Other expenses		(21111913
Particulars	For the Year Ended	For the Year Ended
	31st March, 2023	31st March, 2022
		30011.0
Consumption of Stores and Spare Parts	31.36	32.9
Power and Fuel	356.95	388.20
Processing Charges	34.24	0.43
Rent Including Lease Rentals	144.64	73.Q-
Repairs and Maintenance - Buildings	25.69	28.4
Repairs and Maintenance - Machinery	103.43	90.8
Repairs and Maintenance - Others	35.71	26.7
Insurance	29.73	26.8
Rates and Taxes	24.36	13.4
Commission & Discount	21.47	285.1
Communication Expenses	7.33	5.5
Travelling and Conveyance	169.08	64.9
Advertisement and Sales Promotion	22.48	57.6
Legal and Professional Charges	191.08	236.3
Payments to Auditors (Refer Note No. 49)	19.50	20.1
Factory Expenses	50.41	45.6
Fees & Subscription	63.20	65.4
Security Service Expenses	33.12	32.3
Laboratory Chemicals & Expenses	222.71	188.3
Printing & Stationery	17.16	15.8
Miscellaneous Expenses	76.86	159.5
ECL Provision Expenses	12.13	-
Directors Fees	11.90	7.5
Freight & Forwarding	140.12	111.3
Total	1,844.63	1,976.8

34 Exceptional Items (₹ in lakh)

Exceptional items		Tim/ takiny	
Particulars	For the Year Ended	For the Year Ended	
	31st March, 2023	31st March, 2022	
Sales Tax Paid	10.11	72.78	
Other Balance / Claims Written Off / Written Back	12.61	153.00	
Loss on Sale of Non operative Fixed Assets	683.61	-	
Loss on Sale of Fixed Assets	3.26	-	
CWIP Written Off - Intangible	-	238:14	
Fixed Assets Discarded	7.83	2.90	
Total	717.41	466.83	





## Notes to the Standalone Financial Statements for the Year Ended 31st March, 2023

#### Other Notes:

35	Estimated amounts of commitments remaining	g to be executed as on 31st March, 2023 are as follows:	र in lakh)	)
----	--	---	------------	---

Particulars	As at 31st March,	As at 31st March,
	2023	2022
Against Purchase of Capital Goods Against Purchase of RM and PM	257.74 48.27	47.07 186.28
Total	306.01	233.35

### 36 Contingent Liabilities are not provided for in respect of following:

- (i) Demands were raised against the Company aggregating to ₹ 680.62 Lakhs (as at 31st March 2022 ₹ 680.62 Lakhs) plus interest thereon under the Drug Price Control Order 1979 by the Government of India and the same was contested by the Company. In the earlier years, the Company had received recovery notices for recovery of ₹ 2,094.41 Lakhs (as at 31st March 2022 ₹ 2,094.41 Lakhs) to be deposited into "Drug Price Equalisation Account".
  - The Company has challenged the said notices in the writ petitions before the Hon'ble High Court of Gujarat. The Hon'ble High Court has admitted the writ petitions subject to the Company depositing certain amounts against the said demands. Accordingly, the Company has deposited ₹ 1,032.45 Lakhs (as at 31st March 2022 ₹ 1,032.45 Lakhs).
  - The Company expects favourable outcome in the said writ petitions and hence, the amounts paid have been treated as advances which are considered by the Company as good and recoverable.
- (II) (a) The Company has received an Order from the Gujarat Sales Tax Commissioner (Appeals) Baroda, dated 24th January, 2011 in respect of Company's appeal against the demand for Gujarat Sales Tax of ₹ 1,324.08 Lakhs for the financial year 2002-2003 for non-submission of proof of export. The Commissioner of Sales Tax (Appeals) based on the facts as submitted, has revised the demand to ₹ 85.44 Lakhs (as at 31st March 2022 ₹ 85.44 Lakhs) against which Company has made payment of ₹ 45.81 Lakhs (as at 31st March 2022 ₹ 45.81 Lakhs) under protest. The Company has further contested this demand before the Sales Tax Tribunal. The matter is subjudice and the payments of ₹ 45.81 Lakhs (as at 31st March 2022 ₹ 45.81 Lakhs) are considered by the Company as good and recoverable.
  - (b) There are disputed Sales Tax demands from state of Maharashtra in respect of prior years amounting to ₹ 412.41 Lakhs (as at 31st March 2022 ₹ 1176.93 Lakhs) against which the Company has made payment of ₹ 20.78 Lakhs (as at 31st March 2022 ₹ 56.99 Lakhs) under protest. The Company has further contested these demands before the Sales Tax Commissioner / Tribunal. The matters are sub-judice and the payments of ₹ 20.78 Lakhs for the Maharashtra state demand (as at 31st March 2022 ₹ 56.99 Lakhs) are considered by the Company as good and recoverable.
- (iii) The Company has received notices from Central Excise department raising demands for ₹ 108.75 Lakhs (as at 31st March 2022 ₹ 108.75 Lakhs) against which the Company has paid ₹ 25.00 Lakhs (as at 31st March 2022 ₹ 25.00 Lakhs). The matter is sub-judice and the payment of ₹ 25.00 Lakhs (as at 31st March 2022 ₹ 25.00 Lakhs) is considered by the Company as good and recoverable.
- (iv) The Company has received orders from Income Tax Department raising demands aggregating to ₹ 463.91 Lakhs (as at 31st March 2022 ₹ 463.91 Lakhs) relating to prior years against which the Company has paid ₹ 15.44 Lakhs (as at 31st March 2022 ₹ 15.44 Lakhs). The matter is sub-judice and the payment of ₹ 15.44 Lakhs (as at 31st March 2022 ₹ 15.44 Lakhs) is considered by the Company as good and recoverable.
- (v) Employees (Including Ex-Employees) Claims relating to ex-gratia and other benefits aggregating to ₹ 433.66 Lakhs (as at 31st March 2022 ₹ 433.66 Lakhs) as the matter is sub-judice.
- (vi) Arrears of dividend on 10% Cumulative Redeemable Preference Shares aggregates to ₹ 190,00 Lakhs (as at 31st March 2022 ₹ 179,15 Lakhs).
- (vii) The Company has received order from Income Tax Department raising demand aggregating to ₹ 100.76 Lakhs (as at 31st March 2022 ₹ 100.76 Lakhs) relating to prior years against which the Company has paid ₹ 20.00 Lakhs (as at 31st March 2022 ₹ 20.00 Lakhs). The matter is sub-judice and the payment of ₹ 20.00 Lakhs (as at 31st March 2022 ₹ 20.00 Lakhs) is considered by the Company as good and recoverable.

### Notes to the Standalone Financial Statements for the Year Ended 31st March, 2023

#### 37 Fixed Deposits:

During the year, the company has repaid deposits that were claimed aggregating to Rs. 5.07 Lakhs & Transferred to IEPF Rs. 2.25 Lakhs. As regards the balance of unclaimed deposits Rs. 34.23 Lakhs (as at 31st March 2022 Rs. 41.55 Lakhs) the same shall be paid as and when claimed.

#### 38 Dehentures:

Debenture of ₹ 13.00 Lakhs (as at 31st March 2021 ₹ 13.00 Lakhs) is outstanding due to cheques returned undelivered / Unclaimed.

### 39 Capital Expenditure:

- (i) Tangible Project Capital Work-in-Progress ₹ 1,510.37 Lakhs as at 31st March 2023, (as at 31st March 2022 ₹ 1,623.49 Lakhs) Includes allocable Indirect expenditure in respect of modernization/expansion of Ankleshwar unit aggregating to ₹ 114.83 Lakhs (as at 31st March 2022 ₹ 5.31 Lakhs) which is pending allocation to Fixed Assets on completion of the project.
- (ii) The Company has incurred direct expenditure and allocable Indirect expenditure up to 31st March 2023 in respect of "new product development and applied research" aggregating to ₹ 112.28 Lakhs (as at 31st March 2022 ₹ 150.82 Lakhs) which is carried forward under "Capital Work in Progress Intangibles", to be recognized as "Self-Generated Intangible Assets" upon successful development of respective products or to be charged to Statement of Profit and Loss in the year In which development is abandoned.

  During the year, the Company has capitalized ₹ 46.78 Lakhs (as at 31st March 2022 ₹ 422.55 Lakhs) as "Self-Generated Intangible Assets" upon successful development of respective products.

  During the year, the Company has charged ₹ 0.00 Lakhs (as at 31st March 2022 ₹ 238.14 Lakhs) to profit and loss account under "exceptional items" for products are abandoned for further development.
- (iii) On 21st December 2022, the Company executed BTA Agreement for acquisition of Animal healthcare business from Agilis Healthcare private limited as a going concern by way of slump sale with effect from closing date 1st January 2023. The deal comprised transfer of assets and assumed obligations along with Brand/Trademark for cash consideration of Rs. 325 lakhs. The transaction is accounted as business combination under Ind As 103. The transaction is undertaken with an objective of entering into the animal healthcare business with an established brand. As at 31st March 2023 consideration of Rs. 86.23 lakhs is payable which was classified as other financial liability.
- 40 During the year, inventories Include slow / non-moving raw-material and packing materials procured during the earlier years amounting to ₹ 88.84 Lakhs (as at 31st March 2022 ₹ 74.91 Lakhs), which are valued at lower of net realisable value or cost whichever is lower. The Company is evaluating to utilize / realize the same.





## Notes to the Standalone Financial Statements for the Year Ended 31st March, 2023

## 41 Employment and Retirement Benefits

(i) The actuarlal valuation of the present value of the defined benefit obligation in respect of Gratulty has been carried out as at 31st March, 2023. The following tables set out the amounts recognized in the financial statements as at 31st March, 2023 for the defined benefit plans.

Estimated amounts of commitments remaining to be executed as on 31st March, 2023 are as follows:

Ştin	nated amounts of commitments remaining to be executed as on 31st March, 2023	are as follows:	(₹ <u>in lakr</u>
Sr.	Particulars	For the year ended	For the year ende
No.		31st March, 2023	31st March, 202
a)	Liability recognized in Balance Sheet		
	Change in Benefit Obligation		
	Opening Balance of Present Value of Obligations	249.36	322.3
	Service Cost	17.12	13,3
	Interest Cost	17.70	20.3
	Liability Transferred in / Acquisitions	17.06	
	Actuarial Loss / (Gain) on Obligations	6.27	(12.6
	Benefits Paid	(44.61)	(93.8
	Closing Balance of Present Value of Obligations	262.90	249.
	Less : Fair Value of Plan Assets		
	Opening Balance of Plan Assets	14.55	1.
	Expected Return on Plan assets	1.03	0.
	Employer's Contribution	24.91	13.
	Return on plan assets, excluding amount recognised in net interest expenses	(0.01)	0.
	Closing Balance of Plan Assets	40.48	14.
	Net Liability	222.42	234.
b)	Expense during the year		
	Service Cost	17.12	13.
	Interest Cost	17.70	20.
	Expected Return on Plan Assets	(1.03)	(0.0
	Actuarial Loss / (Gain) on Obligations	6.28	(12.0
_	Total	40.07	20
:)	Principal Actuarial Assumptions		
•	Rate of Discounting	7.46%	7.10
	Rate of Return on Plan Assets	7.46%	<b>7</b> .50
	Salary Growth Rate	5.00%	3.00
	,		





(₹ in lakh)

# Notes to the Standalone Financial Statements for the Year Ended 31st March, 2023

(ii) The actuarial valuation of the present value of the defined benefit obligation in respect of Compensated Absence Liabilities has been carried out as at 31st March, 2023. The following tables set out the amounts recognized in the financial statements as at 31st March, 2023 for the defined benefit plan.

(₹ In lakh)

			(3 111 14 K1)
Sr.	Particulars	For the year ended	,
No.		31st March, 2023	31st March, 2022
a)	Liability recognized in Balance Sheet		
u,	Change In Benefit Obligation		
	Opening balance of present value of obligations	91.23	105.8
	Service Cost	12.16	6.2
	Interest Cost	6.48	6.6
	Liability Transferred In / Acquisitions	2.98	
	Actuarial (Galn) on Obligations	(0.56)	(6.11
	Benefits Paid	(12.55)	
	Closing balance of present value of obligations	99.75	91.2
	Less : Fair Value of Plan Assets		
	Opening Balance of Plan Assets	16.58	37.0
	Expected Return on Plan Assets	1.16	0.6
	Employer's Contribution	2.90	5.0
	Return on plan assets, excluding amount recognised in net interest expenses	_	0.1
	AdJustment to the Opening Value of Plan Assets	-	(26.22
	Closing Balance of Plan Assets	20.64	16.5
	Net Liability	79.10	74.6
b)	Expense during the year		
	Service Cost	12.16	
	Interest Cost	6.48	
	Expected Return on Plan Assets	(1.16)	'
	Actuarlal (Gain) / Loss on Obligations	(0.56)	·
	Return on plan assets, excluding amount recognised in net interest expenses		(0.12
	Total	16.92	5.9
c)	Principal Actuarial Assumptions		
	Rate of Discounting	7.46%	7.109
	Rate of Return on Plan Assets	7.46%	7.50%
	Salary Growth Rate	5.00%	3.00%



## Sensitivity Analysis:

Significant actuarial assumptions for the determination of the defined benefit obligation are discount rate, expected salary increase and mortality. The sensitivity analysis below have been determined based on reasonably possible changes of the assumptions occurring at the end of the reporting period, while holding all other assumptions constant. The result of sensitivity analysis is given below:

Particulars	For the year ended	For the year ended	
	31st March, 2023	31st March, 2022	
Defined Benefit Obligation (Base)	262.90	249.36	
	For the year ended	For the year ended	
Particulars	31ct March 2023	21ct March 2022	

Particulars	For the yea	For the year ended		ar ended
Particulars	31st Marc	h, 2023	31st Marc	ch, 2022
	Decrease	Increase	Decrease	Increase
				ľ
Discount Rate (- / + 1%)	273.41	253.22	262.64	237.50
(% change compared to base due to sensitivity)	4.0%	-3.7%	5.3%	-4.8%
Salary Growth Rate (- / + 1%)	249.2	268.5	236.94	263.06
(% change compared to base due to sensitivity)	-5 <b>.2</b> %	2.1%	-5.0%	5.5%
Attrition Rate (- / + 50% of attrition rates)	260.00	268.89	255.04	256,47
(% change compared to base due to sensitivity)	-1.1%	2.3%	-2.9%	2.3%

Please note that the sensitivity analysis presented above may not be representative of the actual change in the defined benefit obligation as It is unlikely that the change in assumptions would occur in isolation of one another as some of the assumptions may be correlated.



42 Assets taken on operating lease:

(₹ In lakh)

Particulars	As at 31st March,	As at 31st March,
	2023	2022
Not later than one year Later than one year but not later than five years	90.55 267.23	66.25
Total	357.78	66.25

## 43 Segment Disclosures

## (a) Segment information for primary segment reporting (by business segments):

Based on guiding principles given in the Indian Accounting standard on 'Operating Segments' (IndAS-108), the primary segment of the Company is business segment, which comprises of pharmaceutical products/ pharma related services. As the Company operates in a single primary business segment, no segmental information thereof is given.

## (b) Segment information for secondary segment reporting (by geographical segments)

The Board of Directors evaluates the Group's performance and allocates resources based on an analysis of various performance indicators by reportable segments.

(₹ In lakh)

Particulars	As at 31st March,	As at 31st March,
	2023	2022
Revenue by Geography		
India	3,749.80	12,119.12
Rest of world	3,881.27	3,357.96
Total	7,631.07	15,477.08





# Notes to the Standalone Financial Statements for the Year Ended 31st March, 2023

44 Disclosure of related parties/ related party transactions pursuant to Ind AS 24 "Related Party Disclosures":

Sr. No.	Name of the Related Party	Relationship
1	Lyka BDR International Limited Lyka Export Limited	Subsidiaries
2	Ipca Laboratories Limited Resonance Specialities Limited Makers Laboratories Limited Trophic Wellness Private Limited	Entity Exercising Significant Influence
3	Mr. Kunal Gandhi - Managing Director & Chief Executive Officer Mr. Yogesh Shah - Executive Director & Chief Flnancial Officer Mr. Kishore P. Shah - Company Secratory & Compaliance officer (w.e.f. 9th November 2022) Mrs. Dhara P. Shah - Independent Director Mr. Sandeep. P. Parikh - Independent Director Mr. Babu Lal Jain - Chaiman & Independent Director Mr. Prashant Godha - Non Executive Director Mr. Shashil Mendonsa - Non Executive Director Mr. Vinod. S. Shanbhag - Independent Director (upto 1st August 2022) Mr. Piyush G. Hindia - Company Secretary (upto 8th November 2022)	Key Management Personnei (KMP)
4	Mrs. Nehal N. Gandhi - Non - Executive Director (up to 8th August 2022)	Relative of KMP
5	Enai Trading & Investment Private Limited Lyka Generics Limited Hiralaxmi Business Finance Private Limited	Entities owned by / over which KMP is able to exercise significant influence





(b)	Disclosure of related party transactions:	1	Entity Exercising	-		Entities	(天 in lakh)
Sr. No.	Description	Subsidiaries	Significant Influence	КМР	Relative of KMP	Owned by KMP	Tota
1	Sale of Goods & Services	367.93 (837.84)	1, <b>51</b> 0.35 (673.08)	-		-	1,878.28 (1,510.92)
2	Purchases of Goods / Machinery		34.80	-	-	48.49 (607.20)	83,29 (607,20)
3	Purchases of Service	-	0.07 (0.18)	-	-	- -	0.07 (0.18)
4	Rent Expenses		-	9.00	9,00	31.50 (4.50)	49.50 (4.50)
5	Rent Income	14.92 (39.60)	-	-	-	- -	14.92 (39.60)
6	Other Income	1.08 (3.76)	-	- -	<u>.</u>		1.08 (3.76)
7	Rémuneration (Payments / Provisions) to	-	- -	194.03 (154.40)		- -	194.03 (154.40)
8	Commission Income	61.54 (58.90)		<u>-</u>	- -	-	61.54 (58.90)
9	Directors Sitting Fees	-		11.90 (6.60)	- (0.90)		11.90 (7.50)
10	Interest Income	15.42 (28.34)		-	-	-	15.42 (28.34)
11	Interest Expenses	-	948.15 (175.74)	2.45 (6.29)	5 <b>7</b> .48 (78.78)	44.88 (41.48)	1,052.97 (302.29)
1.2	Loan Received	-	9,800.00 (6,600.00)	10.00 (23.12)	(124.14)	188.00 (565.54)	9,998.00 (7,312.80)
13	Loan Repaid	-	10,500.00 (100.00)	50.00 (100.00)	300.00 (50.00)	183.00 {155.00}	11,033.00 (405.00)
14	Loan Given	662.35 (147.75)		-	-	-	662.35 (147.75)
15	Loan (Principle) Received Back	108.35 (147.75)		-	- -	-	108.35 (147.75)
16	Issue of Equity Shares		200.00	-	-	-   -	200.00
17	Issue of Security Premium		2,590.00	-	-	-	2,590.00 -
18	Issue of Share Warrant	-	1,743.75		-		1,743.75

() Indicate previous year figures



(c) Balance for the year ended

Sr. No.	Description	Subsidiaries	Entity Exercising Significant Influence	КМР	Relative of KMP	Entities Owned by KMP	Total
1	Security Deposit given		-	251.25 (251.25)	251.25 (251,25)	-	502.50 (502.50)
2	Security Deposit Received	13.95 (13.95)	-	-		-	13.95 (13.95)
3	Loan Given	554.00 -		-	-	-	554.00 -
4	Loan Taken	- -	5,800.00 (6,500.00)	(40.00)	375.00 (675.00)	500.00 (495.00)	6,675.00 (7,710.00)
5	Sundry Debtors	43.11 (136.61)	50.75 (196.93)	-	-	-	93.86 (333.54)
6	Sundry Creditors	- (72.00)	- (0.63)	-	-	2.58 (38.35)	2,58 (110.98)
7	Other Payable (Interest)	<i>-</i> -	217.15	(0.37)	7.33 (6.19)	3.66 {4.83}	228.13 (11.39)
8	Other Payable (Remuneration)	- -	- -	9.94			9.9 <b>4</b> -
9	Other Receivable (Interest)	3.69 (1.03)		-			3.69 (1.03)
10	Investments	3,240.30 (3,240.30)	-	-	-		3,240.30 (3,240.30)

() indicate previous year figures

Note: Related party information is as identified by the Company and relied upon by the Auditor.





## 45 Earnings per Share (EPS):

(₹ in lakh)

Particulars	As at 31st March, 2023	As at 31st March,
		2022
Adjusted (Loss)/Profit for the year (र in lakh) (A)	(0.01)	0.04
Weighted Average number of Equity Shares (8)	2,87,83,151	2,86,90,000
Face Value per Equity Share (₹) (C)	10.00	10.00
Basic and Diluted Earnings per Share (₹) (D = A/B)	(0.00)	0.00

### 46 Taxation:

## Deferred Tax :

Reconciliation of tax expenses and accounting profit multiplied by India's domestic tax rate for the year ended 31st March 2023 and 31st March 2022.

(₹ in lakh)

Particulars	As at 31st March, 2023	As at 31st March,
<u> </u>		2022
A	42.23	
Accounting profit before tax (after exceptional items)	(0.01)	0.06
At India's statutory income tax rate of 25.168% (P.Y. 25.168%)	(0.00)	0.02
Deferred Tax impact on:		
On Account of Property, Plant and Equipment	510.68	<b>1</b> 76.92
On Account of Section 43B Disallowances	(82.99)	1,437.90
On Account of IndAS Adjustments	(8.11)	7.26
Less: Deferred Tax Assets not recognised in current year	(0.00)	0.02
Income tax expenses reported in the Statement of Profit and loss	419.57	1,622.07

## 47 Disclosures on Financials Instruments

## (a) Financial instruments by category

The following table presents the carrying amounts of each category of financial assets and liabilities as at 31st March, 2023.

(₹ in lakh)

Particulars	Measured a	t Measured at	Cost / Amotrised Cost	Total Carrying Amount
	FVTOC	T FVTPL		
Financial Assets				
Investment in subsidiaries		-	0.03	0.03
Other Investments	_	0.00	-	0.00
Other Financial Assets	-	_	1,819.13	1,819.13
Trade Receivables	_	-	1,715.97	1,715.97
Loans	-	-	561,44	561.44
Total	-	0,00	4,096.57	4,096.57
Financial Liabilities				
Other Financial Liabilities	-	-	1,154.71	1,154.71
Borrowings	-		7,104.15	7,104.15
Trade Payable	-	-	822.94	822.94
Total	-	-	9,081.80	9,081.80





The following table presents the carrying amounts of each category of financial assets and liabilities as at 31st March, 2022.

(₹ in lakh)

Particulars	Measured at	Measured at	Cost / Amotrised Cost	Total Carrying Amount
	FVTOCI	FVTPL		
Financial Assets				
Investment in subsidiaries	-	-	0.03	0.03
Investment	-	0,00	-	0.00
Other Financial Assets	-	-	0.02	0.02
Trade Receivables	-	-	0.02	0.02
Loans	·   -	-	0.00	0.00
Total	-	0.00	0.06	0.07
Financial Liabilities				
Other Financial Liabilities	-	-	0.01	0.01
Borrowings	-	-	0.13	0.13
Trade Payable	-	-	0.01	0.01
Total		-	0.14	0.14

### (b) Fair value hierarchy

All assets and liabilities for which fair value is measured or disclosed in the financial statements are categorised within the fair value hierarchy, described as follows:

Level 1 - Quoted (unadjusted) market prices in active markets for identical assets or liabilities.

Level 2 - Valuation techniques for which the lowest level input that is significant to the fair value measurement is directly or indirectly observable.

Level 3 - Valuation techniques for which the lowest level input that is significant to the fair value measurement is unobservable.

The following table provides the fair value measurement hierarchy of the Company's financials assets and liabilities that are measured at fair value or where fair value disclosure is required:

(₹ in lakh)

Particulars		As at 31st March, 2023				
	Fair	Fair Value Measurement Using				
	Quoted Price in active markets		Significant unobservable inputs			
	Level 1	Level 2	Level 3			
Assets measured at fair value FVTPL financial investments	·					
Mutual Funds	-	0.00	-	0.00		
Total		0.00	-	0.00		

(₹ In lakh)

Particulars		As at 31st March, 2022				
	Fall	r Value Measuremen	it Using			
	Quoted Price In		Significant unobservable inputs			
	Level 1	Level 2	Level 3			
Assets measured at fair value FVTPL financial investments						
Mutual Funds	-	0.00		0.00		
Total		0.00	-	0.00		





### (c) Valuation technique to determine fair value

The following methods and assumptions were used to estimate the fair values of financial instruments:

- The management assesses that fair value of cash and cash equivalents, trade receivables, trade payables, bank overdrafts and other current financial assets and liabilities approximate their carrying amounts largely due to the short-term maturities of these instruments.
  - The fair values of the equity investment which are quoted, are derived from quoted market prices in active markets. The investments measured at fair value and falling under fair value hierarchy Level 3 are valued on the basis of valuation reports
- (II) provided by external valuers with the exception of certain investments, where cost has been considered as an appropriate estimate of fair value because of a wide range of possible fair value measurements and cost represents the best estimate of fair values within that range. The carrying value of those investments are individually immaterial.

### (d) Financial risk management objectives

The Company is exposed to market risk (including currency risk, interest rate risk and other price risk), credit risk and liquidity risk. The Company's risk management strategies focus on the un-predictability of these elements and seek to minimise the potential adverse effects on its financial performance. The Company's senior management which is supported by a Treasury Management Group ('TMG') manages these risks with a six monthly rolling basis due to which a natural hedge exist. TMG advises on financial risks and the appropriate financial risk governance framework for the Company and provides assurance to the Company's senior management that the Company's financial risk activities are governed by appropriate policies and procedures and that financial risks are identified, measured and managed in accordance with the Company's policies and risk objectives.

All hedging activities are carried out by specialist teams that have the appropriate skills, experience and supervision. The Company's policy is not to trade in derivatives for speculative purposes.

#### Market Risk

Market risk is the risk that the fair value of future cash flows of a financial instrument will fluctuate because of changes in market prices. Market prices comprises of risks relating to interest rate risk and other price risks such as equity price risk and commodity price risk. Financial instruments affected by market risks mainly include borrowings, deposits and investments.

#### Foreign currency risk management

Foreign exchange risk arises on future commercial transactions and on all recognised monetary assets and liabilities, which are denominated in a currency other than the functional currency of the Company. The Company's management has set policy wherein exposure is identified, benchmark is set and monitored closely, and accordingly suitable hedges are undertaken. Policy also includes mandatory initial hedging requirements for exposure above a threshold.

The Company's foreign currency exposure arises mainly from foreign exchange imports, exports and other income/expenses in foreign currency, primarily with respect to USD.

As at the end of the reporting period, the carrying amounts of the company's foreign currency denominated monetary assets and liabilities in respect of the primary foreign currency i.e. USD and derivative to hedge the exposure, are as follows:

Particulars of unhedged foreign currency exposure and Derivatives (Outstanding) as at Balance Sheet date:

Particulars	Currency	As at 31st March, 2023	As at 31st March, 2022
Trade Receivable	USD \$	910,694.51	375,048.05
Trade Receivable - Advance	USD \$	(5,292.04)	(45,314.91)
Trade Payable	USD \$	(40,000.00)	(41,971.13)
Net Exposure (\$)	U\$D \$	865,402,47	287,762.01
Trade Receivable	EURO€	_	10,090.41
Trade Receivable - Advance	EURO €	(2,771.28)	(12,915.33)
Net Exposure (€)	EURO €	(2,771.28)	(2,824.92)
Trade Payable	Jb.A.#.	(1,023,000.00)	(1,023,000.00)
Net Exposure (¥)	J₽Y ¥	(1,023,000.00)	(1,023,000.00)

The company's exposure to foreign currency changes for all other currencles is not material.



### Foreign currency sensitivity analysis

The following table demonstrate the sensitivity to a reasonable possible change in USD exchange rate, with all other variables held constant.

(₹ In lakh)

Particulars	As at 31st March, 2023	As at 31st March, 2022
Impact on profit before tax INR / USD - Increase by 5% INR / USD - Decrease by 5%	1.80 (1.80)	1.76 (1.76)

#### Interest rate risk management

Interest rate risk is the risk that the fair value or future cash flows of a financial instrument will fluctuate because of changes in market interest rates. The Company exposure to the risk of changes in market interest rates relates primarily to the Company's debt obligations and investments in debt instruments including debt mutual fund.

#### Interest rate sensitivity

The below table demonstrate the sensitivity of the company's profit before tax to a reasonable possible change in interest rate with all other variables being constant.

(₹ in lakh)

Particulars	Increase / Decrease	Change in Interest rate	For the year ended 31st March, 2023	
Interest expense	Increase Decrease	100 basis point 100 basis point	10.53 (10.53)	

#### (e) Credit risk

Credit risk is the risk that counterparty will not meet its obligations under a financial instrument or customer contract, leading to a financial loss. The Company is exposed to credit risk from its operating activities (primarily trade receivables) and from its financing activities, including deposits with banks and other financial instruments.

### Trade Receivable

Customer credit risk is managed by SCM team subject to the company's established policy, procedures and control relating to customer credit risk management. Outstanding customer receivables are regularly monitored and followed up Financial instruments and cash deposits

Credit risk from balances with banks is managed by the Company's treasury department in accordance with the Company's policy. Investments of surplus funds are made only with approved counterparties and within credit limits assigned to each counterparty. The limits are set to minimise the concentration of risks and therefore mitigate financial loss through counterparty's potential failure to make payments.

### Liquidity risk

Liquidity risk is defined as the risk that the Company will not be able to settle or meet its obligations on time or at reasonable price. The Company's objective is to at all times maintain optimum levels of liquidity to meet its cash and flquidity requirements. The Company closely monitors its liquidity position and deploys a robust cash management system. It maintains adequate source of financing through the use of bank deposits and cash credit facilities. Processes and policies related to such risks are overseen by senior management. Management monitors the Company's liquidity position through rolling forecasts on the basis of expected cash flows. The Company assessed the concentration of risk with respect to its debt and concluded it to be low.

The table below summarises the maturity profile of the company's financial liabilities based on contractual undiscounted payments.

(₹ in lakh)

Particulars	Year	Less than 1 Year	More than 1 Year	Total	
Financial Liabilities					
Trade Payable	31st March 2023	0.01	0.00	0.01	
	31st March 2022	0.01	0.00	0.01	
Borrowings	31st March 2023	763.89	6,340.26	7,104.15	
	31st March 2022	0.07	0.06	0.13	
Other Financial Liabilities	31st March 2023	1,068.08	86.64	1,154.71	
	31st March 2022	0.01	0.00	0.01	

#### (f) Excessive risk concentration

Concentrations arise when a number of counter parties are engaged in similar business activities, or activities in the same geographical region, or have economic features that would cause their ability to meet contractual obligations to be similarly affected by changes in economic, political or other conditions. Concentrations indicate the relative sensitivity of the Company's performance to developments affecting a particular industry. Company believes that there is no such excessive risk concentration.

#### 48 Capital Management

The Company's objective when managing capital is to ensure the going concern operation and to maintain an efficient capital structure to reduce the cost of capital, support the corporate strategy and meet shareholders expectations. The policy of the company is to borrow through banks supported by committed borrowing facility to meet anticipated funding requirements. The capital structure is governed by policies approved by the Board of Directors.

The following table summarises the capital of the Company.

49	Payment:	s to	Auditors	
43	Pavilleliu	s Lu:	MUUILUIS	

(₹ in lakh)

Sr. No.	Particulars	For the year ended	For the year ended
		31st March, 2023	31st March, 2022
(i)	Audit Fees	16.00	16.60
(ii)	GST Compliance Fees	1.25	
(ii)	Tax Audit Fees	3.50	3.50
(iii)	For other services (certification work etc.)	2.70	-
(iv)	Due Dilligenec Fees	3.00	-
	Total	26.45	20.10

#### 50 Other Statutory Information

- (i) The Company do not have any Benami property, where any proceeding has been initiated or pending against the Company
- (ii) The Company do not have any transactions with companies struck off.
- (III) Company has created various charges in favour of Banks, Financial Institutions and Others for securing loan to the Company. The Company is in process of satisfaction of Charges and filling with the Registrar of Companies, Ahamadabad in respect of which dues are settled.
- (iv) The Company have not traded or Invested in Crypto currency or Virtual Currency during the financial year.
- (v) The Company have not advanced or loaned or invested funds to any other person(s) or entity(ies), including foreign entities (intermediaries) with the understanding that the intermediary shall:
  - (a) directly or Indirectly lend or invest in other persons or entitles identified in any manner whatsoever by or on behalf of the Company (Ultimate Beneficiaries) or
  - (b) provide any guarantee, security or the like to or on behalf of the Ultimate Beneficiarles.
- (vi) The Company have not received any fund from any person(s) or entity(ies), including foreign entities (Funding Party) with the understanding (whether recorded in writing or otherwise) that the Company shall:
  - (a) directly or indirectly lend or invest in other persons or entities identified in any manner whatsoever by or on behalf of the Funding Party (Ultimate Beneficiaries) or
  - (b) provide any guarantee, security or the like on behalf of the Ultimate Beneficiaries,
- (vii) The Company have no such transaction which is not recorded in the books of accounts that has been surrendered or disclosed as income during the year in the tax assessments under the income Tax Act, 1961 (such as, search or survey or any other relevant provisions of the income Tax Act, 1961).
- (viii) The Company has complied with the number of layers prescribed under clause (87) of section 2 of the Act read with the Companies (Restriction on number of Layers) Rules, 2017.
- (ix) The Company has not been declared as a Wilful Defaulter by any bank or financial institution or government or any government authority.



#### 51 Ratio Analysis

	nalysis				
Sr. No.	Ratio	As at 31st March, 2023	As at 31st March, 2022	1	Reason for variance
1	Current Ratio	1.41	0.50	180.16%	Repayment of Loans
2	Debt Equity Ratio	0.98	2.89	-66.14%	Ratio improved due to Repayment of Loans during the year and Issue of Equity Shares & application money received against warrants.
3	Debt Service Coverage Ratio	<b>0.41</b>	1.47	-71.71%	Profit for the year is lower than previous year as previous year higher realisation products are sold due to increase in demand,
4	Return on Equity Ratio	-0.22	1.63	-113.46%	Profit for the year is lower than previous year as previous year higher realisation products are sold due to increase in demand.
5	Inventory Turnover Ratio	4.32	5.57	-22.48%	
6	Trade Receivables Turnover Ratio	4.39	11.26	-61.00%	Delay in export realisation.
7	Trade Payables Turnover Ratio	3.86	3.36	14.97%	
8	Net Capital Turnover Ratio	6.19	-3.33	-285.88%	Due to repayment of loans ratio has Improved
9	Net Profit Ratio	-17.41%	25.78%	-167.53%	Profit for the year is lower than previous year as previous year higher realisation products are sold due to increase in demand.

### Lyka Labs Limited Notes to the Standalone Financial Statements for the Year Ended 31st March, 2023

10	Return on Capital employed	-1.06%	23.39%	-104.54%	Profit for the year is lower than previous year as previous year higher realisation products are sold due to increase in demand.
11	Return on Investment	7.66%	5.96%	28.60%	Fixed Deposits are created in last Qtr. Of FY 21-22, hence returm on lovestments is higher in current FY.

- 52 The Company has made an assessment of the impact of the continuing COVID-19 pandemic on its current and future operations, liquidity position and cash flow giving due consideration to the internal and external factors. The Company is continuously monitoring the situation and does not foresee any significant impact on its operations and the financials position as at March 31, 2023
- 53 The Company has regrouped / reclassified the previous years figures in order to confirm to the figures of the current year.

In terms of our report of even date,

For D. Kothary & Co. Chartered Addountants

Firm Registration No. 105335W

Mehul W. Patel

Partner

Membership No. 132650

Place: Mumbai

Date: 23rd May, 2023

For and on behalf of the Board of Directors of Lyka Lank Limited

Kunal Gandhi P

Managing Director DIN: 01516156

DIN: 01516156

Yogesh Shah Executive Director & CFO

DIN : 06396150

Company Secretary &

Director

DIN: 00012759

Compliance Officer





#### INDEPENDENT AUDITOR'S REPORT

To the Members of Lyka Labs Limited

Report on the Audit of the Consolidated Financial Statements

#### Opinion

We have audited the accompanying consolidated financial statements of Lyka Labs Limited (herein after referred as "the Holding Company") and its subsidiaries (the Holding Company and its subsidiaries together referred to as "the Group"), which comprise the Consolidated Balance Sheet as at 31st March, 2023, the Consolidated Statement of Profit and Loss (including Other Comprehensive Income), the Consolidated Statement of Cash Flow, the Consolidated Statement of Changes in Equity for the year then ended, and notes to the consolidated financial statements, including a summary of significant accounting policies and other explanatory information (herein after referred to as "the Consolidated Financial Statements")

In our opinion and to the best of our information and according to the explanations given to us, the aforesaid consolidated financial statements give the information required by the Companies Act, 2013 ("the Act") in the manner so required and give a true and fair view in conformity with the Indian Accounting Standards ("Ind AS") prescribed under section 133 of the Act read with the Companies (Indian Accounting Standards) Rules, 2015, as amended and other accounting principles generally accepted in India, of the consolidated state of affairs of the Group as at 31st March, 2023, and their consolidated loss, their consolidated total comprehensive income, their consolidated changes in equity and their consolidated cash flows for the year ended on that date.

#### Basis of Opinion

We conducted our audit in accordance with the Standards on Auditing (SAs) specified under section 143(10) of the Act. Our responsibilities under those Standards are further described in the Auditor's Responsibilities for the Audit of the Consolidated Financial Statements section of our report. We are independent of the Group, in accordance with the Code of Ethics issued by the Institute of Chartered Accountants of India ("ICAI") together with the ethical requirements that are relevant to our audit of the consolidated financial statements under the provisions of the Act and the Rules made there under, and we have fulfilled our other ethical responsibilities in accordance with these requirements and the ICAI's Code of Ethics. We believe that the audit evidence we have obtained is sufficient and appropriate to provide a basis for our opinion.

#### Key Audit Matters

Key audit matters are those matters that, in our professional judgment, were of most significance in our audit of the consolidated financial statements of the current period. These matters were addressed in the context of our audit of the consolidated financial statements as a whole, and in forming our opinion thereon, and we do not provide a separate opinion on these matters. There are no key audit matters to be disclosed.

#### Information Other than the Consolidated Financial Statements and Auditor's Report thereon

The Holding Company's Board of Directors is responsible for the preparation of the other information. The other information comprises the information included in the Management Discussion and Analysis, Board's Report, Shareholders' Information, but does not include the consolidated financial statements, standalone financial statements and our auditor's report thereon.

Our opinion on the consolidated financial statements does not cover the other information and we do not express any form of assurance conclusion thereon.





In connection with our audit of the consolidated financial statements, our responsibility is to read the other information and, in doing so, consider whether the other information is materially inconsistent with the consolidated financial statements or our knowledge obtained in the audit or otherwise appears to be materially misstated.

If, based on the work we have performed, we conclude that there is a material misstatement of this other information, we are required to report that fact. We have nothing to report in this regard.

#### Management Responsibility for the Consolidated Financial Statements

The Holding Company's management and Board of Directors are responsible for the preparation and presentation of these consolidated financial statements in terms of the requirements of the Act, that give a true and fair view of the consolidated financial position, consolidated financial performance including other comprehensive income, consolidated changes in equity and consolidated cash flows of the Group in accordance with the Ind AS and other accounting principles generally accepted in India. The respective Board of Directors of the companies included in the Group are responsible for maintenance of adequate accounting records in accordance with the provisions of the Act for safeguarding the assets of the Group and for preventing and detecting frauds and other irregularities; selection and application of appropriate accounting policies; making judgments and estimates that are reasonable and prudent; and the design, implementation and maintenance of adequate internal financial controls, that were operating effectively for ensuring accuracy and completeness of the accounting records, relevant to the preparation and presentation of the financial statements that give a true and fair view and are free from material misstatement, whether due to fraud or error, which have been used for the purpose of preparation of the consolidated financial statements by the Directors of the Holding Company, as aforesaid.

In preparing the consolidated financial statements, the respective Board of Directors of the companies included in the Group are responsible for assessing the ability of the Group to continue as a going concern, disclosing, as applicable, matters related to going concern and using the going concern basis of accounting unless the Board of Directors either intends to liquidate the Group or to cease operations, or has no realistic alternative but to do so.

The respective Board of Directors of the companies included in the Group are responsible for overseeing the financial reporting process of the Group.

#### Auditor's Responsibilities for the Audit of the Consolidated Financial Statements

Our objectives are to obtain reasonable assurance about whether the consolidated financial statements as a whole are free from material misstatement, whether due to fraud or error, and to issue an auditor's report that includes our opinion. Reasonable assurance is a high level of assurance, but is not a guarantee that an audit conducted in accordance with SAs will always detect a material misstatement when it exists. Misstatements can arise from fraud or error and are considered material if, individually or in the aggregate, they could reasonably be expected to influence the economic decisions of users taken on the basis of these consolidated financial statements.

As part of an audit in accordance with SAs, we exercise professional judgment and maintain professional scepticism throughout the audit. We also:

• Identify and assess the risks of material misstatement of the consolidated financial statements, whether due to fraud or error, design and perform audit procedures responsive to those risks, and obtain audit evidence that is sufficient and appropriate to provide a basis for our opinion. The risk of not detecting a material misstatement resulting from fraud is higher than for one resulting from error, as fraud may involve collusion, forgery, intentional omissions, misrepresentations, or the override of internal control.



- Obtain an understanding of internal control relevant to the audit in order to design audit procedures
  that are appropriate in the circumstances. Under section 143(3)(i) of the Companies Act, 2013, we are
  also responsible for expressing our opinion on whether the company has adequate internal financial
  controls system in place and the operating effectiveness of such controls.
- Evaluate the appropriateness of accounting policies used and the reasonableness of accounting estimates and related disclosures made by management.
- Conclude on the appropriateness of management's use of the going concern basis of accounting and, based on the audit evidence obtained, whether a material uncertainty exists related to events or conditions that may cast significant doubt on the ability of the Group to continue as a going concern. If we conclude that a material uncertainty exists, we are required to draw attention in our auditor's report to the related disclosures in the consolidated financial statements or, if such disclosures are inadequate, to modify our opinion. Our conclusions are based on the audit evidence obtained up to the date of our auditor's report. However, future events or conditions may cause the Group to cease to continue as a going concern.
- Evaluate the overall presentation, structure and content of the consolidated financial statements, including the disclosures, and whether the consolidated financial statements represent the underlying transactions and events in a manner that achieves fair presentation.
- Obtain sufficient appropriate audit evidence regarding the financial information of the entities or business activities within the Group to express an opinion on the consolidated financial statements. We are responsible for the direction, supervision and performance of the audit of the financial statements of such entities included in the consolidated financial statements of which we are the independent auditors. For the other entities included in the consolidated financial statements, which have been audited by other auditors, such other auditors remain responsible for the direction, supervision and performance of the audits carried out by them. We remain solely responsible for our audit opinion.

We communicate with those charged with governance of the Holding Company and such other entities included in the consolidated financial statements of which we are the independent auditors regarding, among other matters, the planned scope and timing of the audit and significant audit findings, including any significant deficiencies in internal control that we identify during our audit.

We also provide those charged with governance with a statement that we have complied with relevant ethical requirements regarding independence, and to communicate with them all relationships and other matters that may reasonably be thought to bear on our independence, and where applicable, related safeguards.

From the matters communicated with those charged with governance, we determine those matters that were of most significance in the audit of the consolidated financial statements of the current period and are therefore the key audit matters. We describe these matters in our auditor's report unless law or regulation precludes public disclosure about the matter or when, in extremely rare circumstances, we determine that a matter should not be communicated in our report because the adverse consequences of doing so would reasonably be expected to outweigh the public interest benefits of such communication.

#### Other Matter

We have audited the financial statements and other financial information in respect of two Subsidiaries whose financial statements reflect total assets of Rs. 1,125.55 lakhs as at 31st March, 2023, total revenues of Rs. 1,734.59 lakhs, net profit after tax of Rs. 13.43 lakhs, total comprehensive income of Rs. 19.17 lakhs and net cash inflow amounting to Rs. 134.77 lakhs for the year ended on that date, as considered in the consolidated financial statements. These financial statements have been audited by us whose reports have been furnished by us and our opinion on the consolidated financial statements, in so far as it relates to the amounts and disclosures



included in respect of these Subsidiaries, and our report in terms of sub-section (3) of Section 143 of the Act, in so far as it relates to the aforesaid Subsidiaries, is based solely on the reports furnished by us.

Our opinion above on the consolidated financial statements, and our report on other legal and regulatory requirements below, are not modified in respect of the above matter.

#### Report on Other Legal and Regulatory Requirements

- 1. As required by Section 143(3) of the Act, based on our audit and on the consideration of report of the other auditor on separate financial statements and the other financial information of a subsidiary as noted in the 'other matter' paragraph, we report, to the extent applicable, that:
  - (a) We have sought and obtained all the information and explanations which to the best of our knowledge and belief were necessary for the purposes of our audit of the aforesaid consolidated financial statements.
  - (b) In our opinion, proper books of account as required by law relating to preparation of the aforesaid consolidated financial statements have been kept so far as it appears from our examination of those books.
  - (c) The consolidated balance sheet, the consolidated statement of profit and loss (including other comprehensive income), the consolidated statement of changes in equity and the consolidated statement of cash flows dealt with by this report are in agreement with the relevant books of account maintained for the purpose of preparation of the consolidated financial statements.
  - (d) In our opinion, the aforesaid consolidated financial statements comply with the Ind AS specified under Section 133 of the Act, read with Rule 7 of the Companies (Accounts) Rules, 2014.
  - (e) On the basis of the written representations received from the directors of the Holding Company as on 31st March, 2023 taken on record by the Board of Directors of the Holding Company, none of the directors of the Group companies are disqualified as on 31st March, 2023 from being appointed as a director in terms of Section 164(2) of the Act.
  - (f) With respect to the adequacy of the internal financial controls with reference to financial reporting of the Group and the operating effectiveness of such controls, refer to our separate Report in "Annexure A".
  - (g) In our opinion and to the best of our information and according to the explanations given to us, the managerial remuneration for the year ended 31st March, 2023 has been paid/ provided by the Company to its directors in accordance with the provisions of section 197 read with Schedule V to the Act.
  - (h) With respect to the other matters to be included in the Auditor's Report in accordance with Rule 11 of the Companies (Audit and Auditor's) Rules, 2014, as amended in our opinion and to the best of our information and according to the explanations given to us and based on the consideration of the other financial information of the subsidiaries as noted in the "Other matter" paragraph:
    - i. The consolidated financial statements disclose the impact of pending litigations as at 31st March, 2023 on the consolidated financial position of the Group- Refer Note 36 to the consolidated financial statements.
    - ii. The Group did not have any long-term contracts including derivative contracts for which there were any material foreseeable losses.
    - iii. There has been no delay in transferring amounts to the Investor Education and Protection Fund by the Holding Company and its subsidiaries during the year ended 31st March, 2023.



## D. KOTHARY & CO.

### **Chartered Accountants**

- (a) The respective Managements of the Holding Company and its subsidiaries which are companies incorporated in India, whose financial statements have been audited under the Act, have represented to us that, to the best of their knowledge and belief, no funds (which are material either individually or in the aggregate) have been advanced or loaned or invested (either from borrowed funds or share premium or any other sources or kind of funds) by the Company or any of such subsidiaries to or in any other person or entity, including foreign entity ("Intermediaries"), with the understanding, whether recorded in writing or otherwise, that the Intermediary shall, directly or indirectly lend or invest in other persons or entities identified in any manner whatsoever by or on behalf of the Holding Company or any of such subsidiaries ("Últimate Beneficiaries") or provide any guarantee, security or the like on behalf of the Ultimate Beneficiaries.
- (b) The respective Managements of the Holding Company and its subsidiaries which are companies incorporated in India, whose financial statements have been audited under the Act, have represented to us that, to the best of their knowledge and belief, no funds (which are material either individually or in the aggregate) have been received by the Holding Company or any of such subsidiaries from any person or entity, including foreign entity ("Funding Parties"), with the understanding, whether recorded in writing or otherwise, that the Holding Company or any of such subsidiaries shall, directly or indirectly, lend or invest in other persons or entities identified in any manner whatsoever by or on behalf of the Funding Party ("Ultimate Beneficiaries") or provide any guarantee, security or the like on behalf of the Ultimate Beneficiaries.
- (c) Based on the audit procedures that have been considered reasonable and appropriate in the circumstances performed by us on the Holding Company and its subsidiaries which are companies incorporated in India whose financial statements have been audited under the Act, nothing has come to our notice that has caused us to believe that the representations under subclause (i) and (ii) of Rule 11(e), as provided under (a) and (b) above, contain any material misstatement.
- v. No dividend has been declared or paid during the year by the Holding Company and its subsidiaries, incorporated in India.
- 2. With respect to the matters specified in paragraphs 3(xxi) and 4 of the Companies (Auditor's Report) Order, 2020 (the "Order"/ "CARO") issued by the Central Government in terms of Section 143(11) of the Act, to be included in the Auditor's report, according to the information and explanations given to us, and based on the CARO reports issued by us for the Holding Company and its subsidiaries included in the consolidated financial statements of the Holding Company, to which reporting under CARO is applicable, we report that there are no qualifications or adverse remarks in these CARO reports

For D. Kothary& Co. Chartered Accountants

(Firm Registration No. 105335W)

Mehu N. Patel Partner

Membership No. 132650 UDIN: 23132650BGPYBA4174

Place: Mumbai Date: 23rd May, 2023



#### Annexure - A

To the Independent Auditor's Report on the Consolidated Ind AS Financial Statements of Lyka Labs Limited

Report on the Internal Financial Controls under Clause (i) of Sub-section 3 of Section 143 of the Companies Act, 2013 ("the Act")

We have audited the internal financial controls over financial reporting of Lyka Labs Limited ("the Company") as of 31st March, 2023 in conjunction with our audit of the Consolidated Ind AS Financial Statements of the Holding Company and its subsidiaries (the Holding Company and its subsidiaries together referred to as the "Group") for the year ended on that date.

#### Management's Responsibility for Internal Financial Controls

The respective Board of Directors of the Companies included in the Group, are responsible for establishing and maintaining internal financial controls based on the internal controls with reference to financial statements criteria established by the Holding Company considering the essential components of internal controls stated in the Guidance Note on Audit of Internal Financial Controls Over Financial Reporting ("the Guidance Note") issued by the Institute of Chartered Accountants of India ("ICAI"). These responsibilities include the design, implementation and maintenance of adequate internal financial controls that were operating effectively for ensuring the orderly and efficient conduct of its business, including adherence to the respective company's policies, the safeguarding of its assets, the prevention and detection of frauds and errors, the accuracy and completeness of the accounting records, and the timely preparation of reliable financial information, as required under the Act.

#### Auditors' Responsibility

Our responsibility is to express an opinion on the Holding Company, internal financial controls with reference to financial statements based on our audit. We conducted our audit in accordance with the Guidance Note issued by the ICAI and the Standards on Auditing, issued by ICAI and deemed to be prescribed under section 143(10) of the Act, to the extent applicable to an audit of internal financial controls, both issued by the ICAI. Those Standards and the Guidance Note require that we comply with ethical requirements and plan and perform the audit to obtain reasonable assurance about whether adequate internal financial controls with reference to financial statements was established and maintained and if such controls operated effectively in all material respects

Our audit involves performing procedures to obtain audit evidence about the adequacy of the internal financial control system with reference to financial statements and their operating effectiveness. Our audit of internal financial controls with reference to financial statements included obtaining an understanding of internal financial controls with reference to financial statements, assessing the risk that a material weakness exists, and testing and evaluating the design and operating effectiveness of internal control based on the assessed risk. The procedures selected depend on the auditor's judgement, including the assessment of the risks of material misstatement of the consolidated Ind AS financial statements, whether due to fraud or error.

We believe that the audit evidence we have obtained is sufficient and appropriate to provide a basis for our audit opinion on the Holding Company's internal financial control system with reference to financial statements.

#### Meaning of Internal Financial Controls over Financial Reporting

A company's internal financial controls with reference to financial statements is a process designed to provide reasonable assurance regarding the reliability of financial reporting and the preparation of financial statements for external purposes in accordance with generally accepted accounting principles. A company's internal financial controls with reference to financial statements includes those policies and procedures that (1) pertain



to the maintenance of records that, in reasonable detail, accurately and fairly reflect the transactions and dispositions of the assets of the company; (2) provide reasonable assurance that transactions are recorded as necessary to permit preparation of financial statements in accordance with generally accepted accounting principles, and that receipts and expenditures of the company are being made only in accordance with authorizations of management and directors of the company; and (3) provide reasonable assurance regarding prevention or timely detection of unauthorized acquisition, use, or disposition of the company's assets that could have a material effect on the financial statements.

#### Inherent Limitations of Internal Financial Controls over Financial Reporting

Because of the inherent limitations of internal financial controls with reference to financial statements, including the possibility of collusion or improper management override of controls, material misstatements due to error or fraud may occur and not be detected. Also, projections of any evaluation of the internal financial controls with reference to financial statements to future periods are subject to the risk that the internal financial control with reference to financial statements may become inadequate because of changes in conditions, or that the degree of compliance with the policies or procedures may deteriorate.

#### Opinion

In our opinion, the Group, have in all material respects, an adequate internal financial control system with reference to financial statements and such internal financial controls with reference to financial statements were operating effectively as at 31st March, 2023, based on the internal controls with reference to financial statements criteria established by the Holding Company, considering the essential components of internal controls stated in the Guidance Note issued by the ICAI.

For D. Kotharty & Co Chartered Accountants

(Firm Registration No. 105335W)

Partner

Membership No. 132650

UDIN: 23132650BGPYBA4174

Place: Mumbai Date: 23rd May, 2023

-	ka Labs L ce Sheet	as at 31st March, 2023	3
			(₹ in takh
Particulars	Notes	As at 31st March, 2023	As at 31st March, 2022
ASSETS			
Non-Current Assets			
(a) Property, Plant and Equipment	3	4,856.51	6,936.30
(b) Capital Work-In-Progress	3	1,510.37	1,623.49
(c) Intangible Assets	4	1,953.06	2,459.17
d) Intangible Assets Under Development	4	112.28	150.87
e) Financial Assets			
(1) Investments	5	3.99	0.89
(ii) Other Financial Assets	6	1,630.48	1,436.2
f) Other Non Current Assets	7	103.17	131.63
(g) Non Current Tax Assets	.8	562.04	602.98
		10,731.90	13,341.62
Current Assets			220 54
(a) Inventories	9	695.42	819.81
b) Financial Assets	_	0.04	0.00
(i) Investments	5	0.84	0,80
(ii) Trade Receivables	10	2,012.57	1,845.27
(iii) Cash and Cash Equivalents	11	1,171.08	1,705.05 4,45
(iv) Loans (v) Other Financial Assets	12 13	8.18 255.06	240.17
	14	255.06	604.27
(c) Other Current Assets	14	4,420.38	5,219.82
		4,420.36	3,219.02
Total Assets		15,152.28	18,561.44
EQUITY AND LIABILITIES		·	
Equity			
(a) Equity Share Capital –	15	3,069.00	2,869.00
(b) Other Equity	16	1,475.06	(1,535.19
Equity attributable to owners of the company		4,544.06	1,333.85
(c) Non - Controlling Interest	16	23.01	15,2
		4,567.07	1,349.10
Liabilitles			
Non-Current Liabilities			
(a) Financial Liabilities			
(i) Borrowings	17	6,378.85	6,248.60
(ii) Lease Liabilities		208.06	<u>.</u>
(ii) Other Financial Liabilities	18	93.69	258,25
b) Provisions	19	243.79	346.88
(c) Deferred Tax Llabilities (net)	20	401.02	423.34
Discourant Link Wildian		7,325.41	7,277.07
Current Liabilities			
(a) Financial Liabilities	21	791.63	6,711.86
(i) Borrowings	21	84.45	28.76
(ii) Lease Liabilities (iii) Trade Payables due to :		84.45	20./6
- Micro and Small Enterprise	22	<b>45</b> 3. <b>2</b> 1	i 557,42
- Other than Micro and Small Enterprise	22	487.35	542,12 542,12
(ly) Other Financial Liabilities	22 23	1,150.71	1,205.61
(b) Other Current Liabilities	24	172.01	684.81
(c) Provisions	25	120.44	104.69
C/ FTOVISIONS	""	3,259.80	9,935,27
		7,255,00	5,555,21
Total Equity and Liabilities		15,152.28	18,561.44
See accompanying notes to the consolidated fin	ancial stat		
72		For and on behalf	of the Board of

In terms of our report of even date, For D. Kothary & Co.

Chartered Accountants

No. 105335W

Mehu N Peset Partner

Membership No. 132650 Place : Mumbai

Date: 23rd May, 2023

Directors of Lyka Labs Limited

Karral Gandhl Managing Director DIN: 01516156

Yogesh Shah

Executive Director & CFO Company Secretary & DIN: 06396150

Prashant Godha

Director ON: 00012759

Kisnore P. Shah Compliance Officer



#### Lyka Labs Limited Consolidated Statement of Profit and Loss for the Year Ended 31st March, 2023

		For the Year Ended 31st	(₹ In lakh For the Year Ended
Particulars	Notes	March, 2023	31st March, 2022
INCOME			
ncome from Operations	26	8,833.90	18,358.59
Other Operating Income	27	473.38	1,049.89
		9,307.28	19,408.48
Other Income	28	340.10	209.42
Fotal Income	'	9,647.38	19,617.90
EXPENSES			
Cost of Materials Consumed	29	2,307.57	2,693.80
Purchases of Stock-In-Trade		<b>1,568.6</b> 9	2,644.56
Changes in Inventories of Finished Goods, Work in	30	(120.81)	(41.04
Progress and Stock in Trade			
Employee Benefits Expense	3.1	1,860.51	1,805.76
Finance Costs	32	1,187.03	2,012.88
Depreciation and Amortization Expense	3 & 4	1,414.73	1,734.94
Other Expenses	33	2,007.33	2,190.43
Total Expenses		10,225.05	13,041.33
Profit / (Loss) before Exceptional Items		(577.67)	6,576.57
exceptional items	34	739,44	651.88
Profit / (Loss) before tax		(1,317.11)	5,924.69
Tax Expense:			
Current Tax / Earlier Year Tax		20.45	22.43
Deferred Tax		(22.32)	2,057.94
Profit / (Loss) for the year		(1,315.24)	3,844.32
Other Comprehensive Income			
tems that will not be reclassified to profit or loss	1		
Remeasurement of defined benefit plans (net of tax)		(3.63)	14.01
air Value Changes of Investments in Equity Shares		3.09	
Total Other Comprehensive Income (Net of Tax) - Net	'	(0.54)	14.01
Credit / (Charge)  Total Comprehensive Income for the year		(1,315.78)	3,858.33
otal Comprehensive Income attributable to:			
Owners of the Parent		(1,323.54)	3,913.51
Non-controlling Interest		7.76	(55.18
Loss) attributable to:			
Owners of the Parent		(1,321.18)	3,899.98
Non-controlling interest		5.94	(55.65
Other Comprehensive Income attributable to:			
Owners of the Parent		(2.36)	13.54
Non-controlling Interest		1.82	0.47
Earnings per share (of Rs. 10 /- each):			
Basic / Diluted	45	(4.63)	13.57

See accompanying notes to the consolidated financial statements

In terms of our report of even date, For D. Kothary & Co.

Chartered Accountants

ion No. 105335W

Membership No. 132650 Place : Mumbai

Date: 23rd May, 2023

For and on behalf of the Board of Directors of Lyka Labs Limited

mal Gandhi Managing Director

DIN: 01516156


Yogesh Shah Executive Director & CFO

DIN: 06396150

Prashant Godha Director

DIN: 00012759

Kishore P. Shah Company Secretary & Compliance Officer



Consolidated Statement of Changes in Equity for the Year Ended 31st March, 2023 Lyka Labs Limited

A. Equity Share Capital (Refer Note No 15)				(₹ in lakh)				
Particulars	As at 31st March, 2023	larch, 2023	As at 31st	As at 31st March, 2022				
	No. of Shares	Amount (₹)	No. of Shares	Amount (₹)				
Balance at the beginning of the reporting	28,690,000	2,869.00	28,690,000	2,869.00				
vear Changes in equity share capital during the vear	2,000,000	200.00	,	•				
Balance at the end of reporting year	30,690,000	3,069.00	28,690,000	2,869.00				
B. Other Equity (Refer Note No. 16)								(₹ in lakh)
Particulars		Reserves and surplus	surplus		Items of Other	Non -	Money received	Total
					Comprehensive	Controlling	against share	
					Income	Interest	warrants	
	Retained Earnings	Securities Premium	Capital	General Reserve	(Remeasurement		(Refer Note No.	
		WCO SH	Nesei ve		benefit plan)		707	
Balance As at 31st March, 2022	(12,244.59)	9,743.97	49.13	952.57	(36.23)	15.25	,	(1,519.90)
Profit / (Loss) for the year	(1,321.18)		,	,	,	5.94	•	(1,315.24)
Add / (Less) : On Issue of Equity Shares /	,	2,590.00	,	,	•	,	1,743.75	4,333.75
Warrants Other Comprehensive Income for the			'	ı	(2.36)	1.82	•	(0.54)
vear (net of tax)								
Balance as at 31st March, 2023	(13,565.77)	12,333.97	49.13	952.57	(38.59)	23.01	1,743.75	1,498,07
In terms of our report of even date, For D. Kothany & Co. Chartered Accountants Firm Registration No. 105335W	STH4RV			The state of the s	For and on behalf of the Board of Directors of Lyka Labs Limited	f of the Board of a Labs Limited	Huhme Golden Prachant Golden	STATE OF THE PARTY

Managing Director DIN: 01516156

Membership No. 132650

Mehul N. Patel

Date: 23rd May, 2023

Place: Mumbai

Yogesh Shah Executive Director & CFO DIN: 06396,150

Kishore P. Shah

DIN: 00012759 Director

Company Secretary & Compliance Officer

Lyka Labs Limite Audited Consolidated Cash Flow Statement for		31st March	n, 2023	
The state of the s			7	(₹ in laki
Particulars	For the Year	Ended 31st	For the Year	Ended 31st
	March	, 2023	March	2022
A. Cash Flow from Operating Activities				
Profit / (Loss) for the year before tax		(1,317.11)	J	5,924.7
Adjusted for				
Depreciation	1,414.73		1,734.94	
Interest Income	(103.58)		(134.09)	
Finance Cost	1,187.03		2.012.88	
Provision for Doubtful Trade Receivables, Advances, Employee Benefits	53.13		53.26	
Exchange rate fluctuation	(40.19)		(\$3,08)	
Exceptional Items	666.68		579.09	
Return on Investment	(0.04)		(0.03)	
heroin on investment	(5.54)	3,177.76	(0.03)	4,192.9
Operating profit before working capital change		1,860.65		10,117.6
Changes in Working Capital :		,		,
(Increase) / Decrease In Other Non-Current Financial Assets	(169.44)		(398.12)	
(Increase) / Decrease in Other Non-Current Assets	28.46		9.82	
(Increase) / Decrease in Inventories	124.39		(389.19)	
(Increase) / Decrease in Trade and other receivables	(121,60)		(923.24)	
(Increase) / Decrease in Other Current Financial Assets	(14.89)		(82.91)	
(Increase) / Decrease in Other Current Assets	327.04	}	125.81	
(Increase) / Decrease in Non-Gurrent Loans	327.04		11.84	
•	(2.72)		2.29	
(Increase) / Decrease in Current Loans	(3.73)			
Increase / (Docrease) in Other Non-Current Financial Liabilities	(12.65)		(3.34)	
Increase / (Decrease) in Non-Current Provisions	(103.09)		(19.36)	
Increase / (Decrease) In Trade Payables	(258.98)		(271.58)	
Increase / (Decrease) in Other Current Financial Liabilities	(222.06)		(439.43)	
Increase / (Decrease) in Other Current Liabilities	(512.80)		382,42	
Increase / (Decrease) in Current Provisions	(46.52)	(000 00)	(106.34)	
		(985.87)		(2,101.3
Cash generated from operations		874.78		8,016.36
Net Income Tax Payment	20.48	20.48	(91.75)	[91.75
Net cashflow from operating activities (A)		895.26		7,924.61
B. Cashflow for Investing activities				
Purchase of Fixed Assets	(818.54)		(751.29)	
Sale of Fixed Assets	1,450.00			
Interest Received	103.58		134.09	
Net cash used in investing activities (B)		735,04		(617.20
C. Cashflow from Financing activities				
Proceed from / (Repayment) of Non Current Borrowings Net	(4,482.67)		(4,976,88)	
Proceed from / (Ropayment) of Current Borrowings Net	(1,195.48)		957.73	
Proceeds from Issue of Equity Shares and warrants (Including Premium)	4,533.75		-	
Interest Paid	(1,019.87)		(2,298.57)	
Net cash used in Financing activities (C)		(2,164.27)		(6,317.73
Net increase / (decrease ) in cash and cash equivalents (A+B+C)	[ [	(533.97)	Ī	989,69
Cash and Cash Equivalents at the beginning of the year			1	
Cash and Cash Equivalents		134.66		23.59
Earmarked Balances		1,570.39		691.77
		1,705.05		715.38
Cash and Cash Equivalents at the end of the year			Ì	
Cash and Cash Equivalents		274.19	I	134.66
Earmarked Balances		896.89	I	1,570.39
and the second s		1,171.08	ŀ	1,705.05

In terms of our report of even date,

For D. Kothary & Co. Chartered Accountants

n No. 105335W

Partne

Membership No. 132650 Place : Mumbai

Date : 23rd May, 2023

For and on behalf of the Board of Directors of Lyka Lans Limited

el Gandhi

Managing Director DIN: 01516156

Yogesh Shah Executive Director & CFO DIN: 06396150

Difector DIN: 00012759

Muhre Godha Prashant Godha

Kishore P. Shah Company Secretary & Compliance Officer



#### 1. CORPORATE INFORMATION

Lyka Labs Limited ("the Company") is a public company domiciled in India and incorporated under the provisions of the Companies Act, 1956 (as amended by the Companies Act, 2013). Its shares are listed on two stock exchanges in India. The Company is engaged in the business of pharmaceutical and related activities, including research.

### 2. SIGNIFICANT ACCOUNTING POLICIES, ACCOUNTING JUDGEMENTS, ESTIMATES AND ASSUMPTIONS:

#### A. SIGNIFICANT ACCOUNTING POLICIES:

#### 2.1A Basis of Preparation of Ind-AS Consolidated financial statements

These Ind-AS consolidated financial statements of Lyka Labs Limited("the Company") and its subsidiaries (hereinafter referred to as "the Group"), have been prepared in accordance with the relevant provisions of the Companies Act, 2013, the Indian Accounting Standards (Ind AS) notified under the Companies (Indian Accounting Standards) Rules, 2015 read with the Companies (Indian Accounting Standards) Amendment Rules, 2017 and the Guidance Notes and other authoritative pronouncements issued by the Institute of Chartered Accountants of India (ICAI).

For all periods up to and including the year ended 31 March 2017, the Group prepared its consolidated financial statements in accordance with Indian GAAP, including accounting standards notified under the Companies (Accounting Standards) Rules, 2006 (as amended). These consolidated financial statements for the year ended 31 March 2018 are the first the Group has prepared in accordance with Ind-AS. Refer to note 55 for information on how the Group adopted IndAS, including the details of the first time adoption exemptions availed by the Group.

The Ind-AS consolidated financial statements have been prepared on a historical cost basis, except for certain financial assets and financial liabilities measured at fair value (refer accounting policy no. 2.11 regarding financial instruments). Historical cost is generally based on the fair value of the consideration given in exchange for goods and services.

Fair value is the price that would be received to sell an asset or paid to transfer a liability in an orderly transaction between market participants at the measurement date. The fair value measurement is based on the presumption that the transaction to sell the asset or transfer the liability takes place either:

- . In the principal market for the asset or liability, or
- In the absence of a principal market, in the most advantageous market for the asset or liability.

The principal or the most advantageous market must be accessible by the Group.

The fair value of an asset or a liability is measured using the assumptions that market participants would use when pricing the asset or liability, assuming that market participants act in their economic best interest.

A fair value measurement of a non-financial asset takes into account a market participant's ability to generate economic benefits by using the asset in its highest and best use or by selling it to another market participant that would use the asset in its highest and best use.

The Group uses valuation techniques that are appropriate in the circumstances and for which sufficient data are available to measure fair value, maximizing the use of relevant observable inputs and minimizing the use of unobservable inputs.

#### 2.1B Accounting estimates, assumptions and judgements

The preparation of the Standalone Financial Statements requires management to make estimates, assumptions and judgments that affect the reported balances of assets and liabilities and disclosures as at the date of the Standalone Financial Statements and the reported amounts of income and expense for the periods presented.

The estimates and associated assumptions are based on historical experience and other factors that are considered to be relevant. Actual results may differ from these estimates considering different assumptions and conditions.

Estimates and underlying assumptions are reviewed on an ongoing basis. Revisions to accounting estimates are recognised in the period in which the estimates are revised and future periods are affected.

The estimates and assumptions that have a significant risk of causing a material adjustment to the carrying values of assets and liabilities within the next financial year are Deferred Income tax assets and liabilities, Useful lives of property, plant and equipment ('PPE') and intangible assets, Employee benefit obligations, Provisions and contingencies, Impairment of investment in subsidiaries and goodwill

#### 2.2 Principles of Consolidation:

#### Subsidiaries

Subsidiaries are all entities (including special purpose entities) that are controlled by the Company. Control exists when the Company is exposed to, or has rights, to variable returns from its involvement with the entity, and has the ability to affect those returns through power over the entity. In assessing control, potential voting rights are considered only if the rights are substantive. The financial statements of subsidiaries are included in these consolidated financial statements from the date that control commences until the date that control ceases. The financial statements of the Company and its subsidiaries and jointly controlled entity have been consolidated using uniform accounting policies for like transactions and other events in similar circumstances as mentioned in those policies.

Upon loss of control, the Group derecognizes the assets and liabilities of the subsidiary, any non-controlling interests and the other components of equity related to the subsidiary. Any surplus or deficit arising on the loss of control is recognized in the Consolidated Statement of Profit and





Loss. If the Company retains any interest in the previous subsidiary, then such interest is measured at fair value at the date that control is lost. Subsequently, it is accounted for as an equity accounted investee depending on the level of influence retained.

#### Transactions eliminated on consolidation

Intra-group balances and transactions, and any unrealized income and expenses arising from intra-group transactions, are eliminated in full while preparing these consolidated financial statements. Unrealized gains or losses arising from transactions with equity accounted investees are eliminated against the investment to the extent of the Company's interest in the investee.

#### Non-controlling interests ("NCI")

NCI are measured at their proportionate share of the acquiree's net identifiable assets at the date of acquisition. Changes in the Group's equity interest in a subsidiary that do not result in a loss of control are accounted for as equity transactions.

### 2.3 CURRENT AND NON-CURRENT CLASSIFICATION OF ASSETS AND LIABILITIES AND OPERATING CYCLE:

An asset is considered as current when it is:

- Expected to be realized or intended to be sold or consumed in normal operating cycle,
- · Held primarily for the purpose of trading,
- · Expected to be realized within twelve months after the reporting period, or
- Cash or cash equivalent unless restricted from being exchanged or used to settle a liability for at least twelve months after the reporting period

All other assets are classified as non-current.

A liability is considered as current when:

- · It is expected to be settled in normal operating cycle,
- · It is held primarily for the purpose of trading,
- . It is due to be settled within twelve months after the reporting period, or
- There is no unconditional right to defer the settlement of the liability for at least twelve months after the reporting period.

All other liabilities are classified as non-current.

Deferred tax assets and liabilities are classified as non-current assets and liabilities.

The Operating Cycle is the time between the acquisition of assets for business purposes and their realization into cash and cash equivalents.

#### 2.4 PROPERTY, PLANT AND EQUIPMENT:

Property, Plant and Equipment are recorded at their cost of acquisition, net of refundable taxes or levies, less accumulated depreciation and impairment losses, if any. The cost thereof comprises of its purchase price, including import duties and other non-refundable taxes or levies and any directly attributable cost for bringing the asset to its working condition for its intended use.





An item of property, plant and equipment and any significant part initially recognized is derecognized upon disposal or when no future economic benefits are expected from its use or disposal. Any gain or loss arising on DE recognition of the asset (calculated as the difference between the net disposal proceeds and the carrying amount of the asset) is included in the Statement of Profit or Loss when the asset is derecognized.

For transition to Ind AS, the Group has elected to continue with the carrying value of all its property, plant and equipment recognized as on 1st April, 2016 (date of transition) measured as per previous GAAP as its deemed cost on the date of transition.

#### 2.5 DEPRECIATION:

Depreciation on Property, Plant and Equipment is provided on different class of assets on the following basis:

Depreciation on Tangible Assets is provided on straight-line method at the rates and manner in accordance with Schedule II to the Companies Act, 2013.

Cost of Leasehold Land and Improvement is written off over the period of Lease.

Depreciation on additions to Property Plant and Equipment is provided on pro-rata basis from the date of acquisition or installation, and in case of new project from the date of commencement of commercial production.

Depreciation on Assets sold, discarded, demolished or scrapped, is provided up to the date on which the said Asset is sold, discarded, demolished or scrapped.

The residual values, useful lives and methods of depreciation of property, plant and equipment are reviewed at each financial year end and adjusted prospectively, if appropriate.

#### 2.6 CAPITAL WORK IN PROGRESS AND CAPITAL ADVANCES:

Expenses incurred for acquisition of capital assets outstanding at each balance sheet date are disclosed under capital work-in-progress. Advances given towards the acquisition of fixed assets are shown separately as capital advances under the head Other Non-Current Assets.

#### 2.7 INTANGIBLE ASSETS AND AMORTISATION THEREOF:

## 2.7.1 INTERNALLY GENERATED INTANGIBLE ASSETS (RESEARCH AND DEVELOPMENT):

- i) Research costs are expensed as incurred. Development expenditure incurred on an individual project is recognized as an intangible asset when the group can demonstrate all the following:
- a) The technical feasibility of completing the intangible asset so that it will be available for use or sale.
- b) Its intention to complete the asset.
- c) Its ability to use or sell the asset,
- d) How the asset will generate future economic benefits.
- e) The availability of adequate resources to complete the development and to use or sell the asset.
- f) The ability to measure reliably the expenditure attributable to the intangible asset during development.

#### 2.7.2 OTHER INTANGIBLE ASSETS:

An intangible asset is recognized if

- (a) it is probable that the expected future economic benefits that are attributable to the asset will flow to the entity; and
- (b) the cost of the asset can be measured reliably.

An item of Intangible Asset is derecognized upon disposal or when no future economic benefits are expected from its use or disposal. Any gain or loss arising on DE recognition of the asset (calculated as the difference between the net disposal proceeds and the carrying amount of the asset) is included in the Statement of Profit or Loss when the asset is derecognized.

The residual values, useful lives and methods of amortization of Intangible Assets are reviewed at each financial year end and adjusted prospectively, if appropriate.

#### 2.7.3. AMORTISATION OF INTANGIBLE ASSETS:

Amortization of the asset begins on a straight line basis over the period of expected future benefit from the related project. Amortization is recognized in the Statement of Profit and Loss. During the period of development, the asset is tested for impairment annually.

Estimated useful life of the following assets of Lyka BDR Limited, and Lyka Exports Limited (Subsidiary Companies)

Class of Assets	Useful life in years
Registration Rights	10
Technical and Marketing Know-How	10
Brands / Goodwill	10

The residual values, useful lives and methods of amortization of Intangible Assets are reviewed at each financial year end and adjusted prospectively, if appropriate.

For transition to Ind AS, the Group has elected to continue with the carrying value of all its Intangible Assets recognized as on 1st April, 2016 (date of transition) measured as per previous GAAP as its deemed cost on the date of transition.

#### 2.8 IMPAIRMENT OF PROPERTY PLANT & EQUIPMENT AND INTANGIBLE ASSETS

Carrying amount of tangible and intangible assets are reviewed at each Balance Sheet date. These are treated as impaired when the carrying cost thereof exceeds its recoverable value. Recoverable value is higher of the asset's net selling price or value in use. Value in use is the present value of estimated future cash flows expected to arise from the continuing use of an asset and from its disposal at the end of its useful life. Net selling price is the amount receivable from the sale of an asset in an arm's length transaction between knowledgeable, willing parties, less the cost of disposal. An impairment loss is charged for when an asset is identified as impaired. The impairment loss recognized in prior accounting period is reversed if there has been a change in the estimate of recoverable amount.



#### 2.9 INVENTORIES

- Raw Materials, Packing Materials, Work-in-Process and Finished Goods are valued at lower
  of cost or net realizable value. Cost is determined by using FIFO method. Cost comprises of all
  costs of purchases (net of CENVAT/GST credit, rebates, trade discount etc.), costs of conversion
  and cost incurred to bring the inventories to the present location and condition.
- Stores and Spares (excluding capital spares) are charged to consumption as and when purchased.

Net realizable value is the estimated selling price in the ordinary course of business.

#### 2.10 REVENUE RECOGNITION

Revenue is recognized to the extent that it is probable that the economic benefits will flow to the Group and the revenue can be reliably measured, regardless of when the payment is being made. Revenue is measured at the fair value of the consideration received or receivable, taking into account contractually defined terms of payment and excluding taxes or duties collected on behalf of the government, discounts and rebates.

- Revenue from Domestic sale is recognized on transfer of significant risks and rewards of ownership which is based on the dispatch of goods.
- Revenue from Export sale is recognized on transfer of significant risks and rewards of ownership based on Bill of lading date.
- Revenue in respect of other income/claims, etc. is recognized only when it is reasonably certain that ultimate collection will be made.

#### Interest Income:

For all financial instruments measured at amortized cost, interest income is measured using the Effective Interest Rate (EIR), which is the rate that exactly discounts the estimated future cash flows through the contracted or expected life of the financial instrument, as appropriate, to the net carrying amount of the financial asset.

#### • Dividend Income:

Dividend income is recognized when the Group's right to receive the payment is established, which is generally when shareholders approve the dividend.

#### 2.11 FINANCIAL INSTRUMENTS:

A financial instrument is any contract that gives rise to a financial asset of one entity and a financial liability or equity instrument of another entity.

#### FINANCIAL ASSETS:

Initial Recognition and Measurement:

All financial assets are recognized initially at fair value plus, in the case of financial assets not recorded at fair value through profit or loss, transaction costs that are attributable to the acquisition of the financial asset.

Subsequent Measurement:



For purposes of subsequent measurement, financial assets are classified in three categories:

- Financial assets at amortized cost
- Equity instruments measured at fair value through other comprehensive income (FVTOCI)
- Investments measured at fair value through Profit & Loss (FVTPL)

#### Financial Assets at Amortized Cost:

A financial asset is measured at the amortized cost if both the following conditions are met:

- a) The asset is held within a business model whose objective is to hold assets for collecting contractual cash flows, and
- b) Contractual terms of the asset give rise on specified dates to cash flows that are solely payments of principal and interest (SPPI) on the principal amount outstanding.

After initial measurement, such financial assets are subsequently measured at amortized cost using the effective interest rate (EIR) method. Amortized cost is calculated by taking into account any discount or premium on acquisition and any fees or costs that are an integral part of the EIR.

#### Equity Instruments at FVTOCI:

For equity instruments not held for trading, an irrevocable choice is made on initial recognition to measure it at FVTOCI. All fair value changes on such investments, excluding dividends, are recognized in the OCI. There is no recycling of the amounts from OCI to profit or loss, even on sale or disposal of the investment. However, on sale or disposal the Group may transfer the cumulative gain or loss within equity.

#### Financial Assets at FVTPL:

Even if an instrument meets the two requirements to be measured at amortized cost or fair value through other comprehensive income, a financial asset is measured at fair value through profit or loss if doing so eliminates or significantly reduces a measurement or recognition inconsistency (sometimes referred to as "accounting mismatch") that would otherwise arise from measuring assets or liabilities or recognizing the gains and losses on them on different bases. All other financial assets are measured at fair value through profit or loss.

#### **DERECOGNITION:**

A financial asset (or, where applicable, a part of a financial asset or part of a group of similar financial assets) is primarily derecognized (i.e. removed from the Group's statement of financial position) when:

- i) The rights to receive cash flows from the asset have expired, or
- ii) The Group has transferred its rights to receive cash flows from the asset or has assumed an obligation to pay the received cash flows in full without material delay to a third party under a "pass-through" arrangement and either;
  - a. The Group has transferred substantially all the risks and rewards of the asset, or
  - b. The Group has neither transferred nor retained substantially all the risks and rewards of the asset, but has transferred control of the asset.



#### IMPAIRMENT OF FINANCIAL ASSETS:

The Group applies the expected credit loss (ECL) model for measurement and recognition of impairment loss on the following financial assets and credit risk exposures:

- Financial assets at amortized cost.
- Trade Receivables

The Group follows 'simplified approach' for recognition of impairment loss allowance on trade receivables. Under this approach the Group does not track changes in credit risk but recognizes impairment loss allowance based on lifetime ECLs at each reporting date. For this purpose the Group uses a provision matrix to determine the impairment loss allowance on the portfolio of trade receivables. The said matrix is based on historically observed default rates over the expected life of the trade receivables duly adjusted for forward looking estimates.

For recognition of impairment loss on other financial assets and risk exposures, the Group determines whether there has been a significant increase in the credit risk since initial recognition. If credit risk has not increased significantly, 12-month ECL is used to provide for impairment loss. However, if credit risk has increased significantly, lifetime ECL is used. If, in a subsequent period, credit quality of the instrument improves such that there is no longer a significant increase in credit risk since initial recognition, then the Group reverts to recognizing impairment loss allowance based on 12-month ECL.

For assessing increase in credit risk and impairment loss, the Group combines financial instruments on the basis of shared credit risk characteristics with the objective of facilitating an analysis that is designed to enable significant increases in credit risk to be identified on a timely basis.

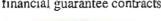
Lifetime ECL are the expected credit losses resulting from all possible default events over the expected life of a financial instrument. The 12-month ECL is a portion of the lifetime ECL which results from default events on a financial instrument that are possible within 12 months after the reporting date.

ECL is the difference between all contractual cash flows that are due to the Group in accordance with the contract and all the cash flows that the entity expects to receive (i.e., all cash shortfalls), discounted at the original EIR. The ECL impairment loss allowance (or reversal) recognized during the period in the statement of profit and loss and the cumulative loss is reduced from the carrying amount of the asset until it meets the write off criteria, which is generally when no cash flows are expected to be realized from the asset.

#### FINANCIAL LIABILITIES:

Initial Recognition and Measurement:

All financial liabilities are recognized initially at fair value and, in the case of loans and borrowings and payables, net of directly attributable transaction costs. The Group's financial liabilities include trade and other payables, loans and borrowings including bank overdrafts, financial guarantee contracts.





Subsequent Measurement:

This is dependent upon the classification thereof as under:

Loans and Borrowings:

After initial recognition, interest-bearing loans and borrowings are subsequently measured at amortized cost using the EIR method. Gains and losses are recognized in profit or loss when the liabilities are derecognized as well as through the EIR amortization process. Amortized cost is calculated by taking into account any discount or premium on acquisition and fees or costs that are an integral part of the EIR. The EIR amortization is included as finance costs in the statement of profit and loss.

#### DERECOGNITION:

A financial liability is derecognized when the obligation under the liability is discharged or cancelled or expires. When an existing financial liability is replaced by another from the same lender on substantially different terms, or the terms of an existing liability are substantially modified, such an exchange or modification is treated as the DE recognition of the original liability and the recognition of a new liability. The difference in the respective carrying amounts is recognized in the statement of profit or loss.

#### OFFSETTING OF FINANCIAL INSTRUMENTS:

Financial assets and financial liabilities are offset and the net amount is reported in the Balance Sheet if there is a currently enforceable legal right to offset the recognized amounts and there is an intention to settle on a net basis, to realize an asset and settle the liabilities simultaneously.

#### **EQUITY INSTRUMENTS:**

An equity instrument is any contract that evidences a residual interest in the assets of an entity in accordance with the substance of the contractual arrangements. These are recognized at the amount of the proceeds received, net of direct issue costs.

#### 2.12 EMPLOYEE BENEFITS

Defined Contribution Plan:

The Group's contribution paid / payable during the year to Provident Fund, ESIC, Superannuation Fund etc., are recognized as expenses in the Statement of Profit and Loss. These are approved / recognized schemes of the Group.

Defined Benefit Plan:

The Group's annual liability towards Gratuity is funded on the basis of actuarial valuation furnished by the Independent Actuarial Valuer / Life Insurance Corporation of India under Group Gratuity Scheme.

• The undiscounted amount of short-term employee benefit expected to be paid in exchange for the service rendered by employees is recognized during the period when the employee renders the service. These benefits include compensated absences such as paid annual leave and performance incentives and are determined using the Projected Unit Credit Method. Compensated absences which are not expected to occur within twelve months after the end of the period in which the



employee renders the related services are recognized as an actuarially determined liability at the present value of the defined benefit obligation at the Balance sheet date. Actuarial gains and losses are recognized immediately in the Balance Sheet with a corresponding effect in the Statement of Other Comprehensive Income. Past service cost is recognized immediately in the Statement of Profit or Loss.

#### 2.13 BORROWING COST

Borrowing costs comprising of interest and other costs that are incurred in connection with the borrowing of funds that are attributable to the acquisition or construction of qualifying assets are considered as a part of cost of such assets less interest earned on the temporary investment. A qualifying asset is one that necessarily takes substantial period of time to get ready for the intended use. All other borrowing costs are charged to Statement of Profit & Loss in the year in which they are incurred.

#### **2.14 LEASES:**

The determination of whether an arrangement is (or contains) a lease is based on the substance of the arrangement at the inception of the lease. The arrangement is, or contains, a lease if fulfillment of the arrangement is dependent on the use of a specific asset or assets and the arrangement conveys a right to use the asset or assets, even if that right is not explicitly specified in an arrangement.

#### (i) Company as a lessee

The Company's lease asset classes primarily consist of leases for land, buildings and furniture. The Company assesses whether a contract contains a lease, at inception of a contract. A contract is, or contains, a lease if the contract conveys the right to control the use of an identified asset for a period of time in exchange for consideration. To assess whether a contract conveys the right to control the use of an identified asset, the Company assesses whether: (i) the contract involves the use of an identified asset (ii) the Company has substantially all of the economic benefits from use of the asset through the period of the lease and (iii) the Company has the right to direct the use of the asset.

At the date of commencement of the lease, the Company recognises a right-of-use asset ("ROU") and a corresponding lease liability for all lease arrangements in which it is a lessee, except for leases with a term of twelve months or less (short-term leases) and low value leases. For these short-term and low value leases, the Company recognises the lease payments as an operating expense on a straight-line basis over the term of the lease.

Certain lease arrangements include the options to extend or terminate the lease before the end of the lease term. ROU assets and lease liabilities includes these options when it is reasonably certain that they will be exercised. The right of-use assets are initially recognised at cost, which comprises the initial amount of the lease liability adjusted for any lease payments made at or prior to the commencement date of the lease plus any initial direct costs less any lease incentives. They are subsequently measured at cost less accumulated depreciation and impairment losses.



Right-of-use assets are depreciated from the commencement date on a straight-line basis over the shorter of the lease term and useful life of the underlying asset. Right of use assets are evaluated for recoverability whenever events or changes in circumstances indicate that their carrying amounts may not be recoverable. For the purpose of impairment testing, the recoverable amount (i.e., the higher of the fair value less cost to sell and the value-in-use) is determined on an individual asset basis unless the asset does not generate cash flows that are largely independent of those from other assets. In such cases, the recoverable amount is determined for the Cash Generating Unit (CGU) to which the asset belongs.

The lease liability is initially measured at amortised cost at the present value of the future lease payments. The lease payments are discounted using the interest rate implicit in the lease or, if not readily determinable, using the incremental borrowing rates in the country of domicile of these leases. Lease liabilities are remeasured with a corresponding adjustment to the related right of use asset if the Company changes its assessment if whether it will exercise an extension or a termination option.

#### (ii) Company as a lessor

Leases for which the Company is a lessor is classified as a finance or operating lease. Whenever the terms of the lease transfer substantially all the risks and rewards of ownership to the lessee, the contract is classified as a finance lease. All other leases are classified as operating leases.

When the Company is an intermediate lessor, it accounts for its interests in the head lease and the sublease separately. The sublease is classified as a finance or operating lease by reference to the right of-use asset arising from the head lease. For operating leases, rental income is recognised on a straight-line basis over the term of the relevant lease.

#### 2.15 FOREIGN CURRENCY TRANSACTIONS:

Transactions in foreign currencies are initially recorded at their respective functional currency spot rates at the date the transaction first qualifies for recognition.

Monetary assets and liabilities denominated in foreign currencies are translated at the functional currency spot rates of exchange at the reporting date.

Differences arising on settlement or translation of monetary items are recognized as income or expenses in the period in which they arise.

Non-monetary items that are measured in terms of historical cost in a foreign currency are translated using the exchange rates at the dates of the initial transactions. Non-monetary items measured at fair value in a foreign currency are translated using the exchange rates at the date when the fair value is determined. The gain or loss arising on translation of non-monetary items measured at fair value is treated in line with the recognition of the gain or loss on the change in fair value of the item (i.e., translation differences on items whose fair value gain or loss is recognized in OCI or profit or loss are also recognized in OCI or profit or loss, respectively).





#### 2.16 TAXES ON INCOME:

#### Current Income Taxes:

Current income tax assets and liabilities are measured at the amount expected to be recovered from or paid to the taxation authorities. The tax rates and tax laws used to compute the amount are those that are enacted or substantively enacted, at the reporting date.

Current income tax relating to items recognized directly in equity is recognized in other comprehensive income / equity and not in the statement of profit and loss. Management periodically evaluates positions taken in the tax returns with respect to situations in which applicable tax regulations are subject to interpretation and establishes provisions where appropriate.

#### Deferred Taxes:

Deferred tax is provided using the liability method on temporary differences between the tax bases of assets and liabilities and their carrying amounts for financial reporting purposes at the reporting date.

Deferred tax liabilities are recognized for all taxable temporary differences, when the deferred tax liability arises from an asset or liability in a transaction that is not a business combination and, at the time of the transaction, affects neither the accounting profit nor taxable profit or loss.

Deferred tax assets are recognized for all deductible temporary differences, the carry forward of unused tax credits and any unused tax losses. Deferred tax assets are recognized to the extent that it is probable that taxable profit will be available against which the deductible temporary differences, and the carry forward of unused tax credits and unused tax losses can be utilized, except, when the deferred tax asset relating to the deductible temporary difference arises from the initial recognition of an asset or liability in a transaction that is not a business combination and, at the time of the transaction, affects neither the accounting profit nor taxable profit or loss.

The carrying amount of deferred tax assets is reviewed at each reporting date and reduced to the extent that it is no longer probable that sufficient taxable profit will be available to allow all or part of the deferred tax asset to be utilized. Unrecognized deferred tax assets are re-assessed at each reporting date and are recognized to the extent that it has become probable that future taxable profits will allow the deferred tax asset to be recovered.

Deferred tax assets and liabilities are measured at the tax rates that are expected to apply in the year when the asset is realized or the liability is settled, based on tax rates (and tax laws) that have been enacted or substantively enacted at the reporting date.

Deferred tax relating to items recognized outside profit or loss is recognized outside profit or loss. Deferred tax items are recognized in correlation to the underlying transaction either in OCI or directly in equity.

Deferred tax assets and deferred tax liabilities are offset if a legally enforceable right exists to set off current tax assets against current tax liabilities.

Minimum Alternate Tax (MAT):





MAT paid in accordance with the tax laws in India, which give rise to future economic benefits in the form of adjustment of future income tax liability, is considered as an asset if there is convincing evidence that the Company and its subsidiaries will pay normal income tax after the specified years. Accordingly, MAT is recognized as a deferred tax asset in the Balance Sheet when the asset can be measured reliably and it is probable that the future economic benefits associated with it will flow to the Group.

#### 2.17 PROVISIONS AND CONTINGENT LIABILITIES:

Provisions involving substantial degree of estimation in measurement are recognized when there is a present obligation as a result of past events and it is probable that there will be an outflow of resources.

When the Group expects some or all of a provision to be reimbursed, the same is recognized as a separate asset, but only when the reimbursement is virtually certain. The expense relating to a provision is presented in the statement of profit and loss net of any reimbursement. If the effect of the time value of money is material, provisions are discounted using a current pre-tax rate that reflects, when appropriate, the risks specific to the liability. When discounting is used, the increase in the provision due to the passage of time is recognized as a finance cost.

A Contingent Liability is a possible obligation that arises from past events and the existence of which will be confirmed only by the occurrence or non-occurrence of one or more uncertain future events not wholly within the control of enterprise or a present obligation that arises from past events that may, but probably will not, require an outflow of resources.

Both provisions and contingent liabilities are reviewed at each Balance Sheet date and adjusted to reflect the current best estimates. Contingent Liabilities are not recognized but are disclosed in the notes.

#### 2.18 EARNINGS PER SHARE:

Basic earnings per share is calculated by dividing the net profit or loss for the year attributable to equity shareholders by the weighted average number of equity shares outstanding during the year. The weighted average number of equity shares outstanding during the year are adjusted for events including a bonus issue, bonus element in right issue to existing shareholders, share split, and reverse share split (consolidation of shares).

For the purpose of calculating diluted earnings per share, the net profit or loss for the year attributable to equity shareholders and the weighted average number of equity shares outstanding during the year are adjusted for the effects of all dilutive potential equity shares.

#### 2.19 CASH AND CASH EQUIVALENT:

Cash and cash equivalent for the purpose of Cash Flow Statement comprise cash at bank and in hand and short term highly liquid investments which are subject to insignificant risk of changes in value.





#### 2.20 CASH FLOW STATEMENT:

Cash flows are reported using the indirect method, whereby profit / (loss) before extraordinary items and tax is adjusted for the effects of transactions of non-cash nature and any deferrals or accruals of past or future cash receipts or payments. The cash flows from operating, investing and financing activities of the Group are segregated based on the available information.

#### 2.21 COMMITMENTS:

Commitments are future liabilities for contractual expenditure. The commitments are classified and disclosed as follows:

- (a) The estimated amount of contracts remaining to be executed on capital accounts and not provided for; and
- (b) Other non-cancellable commitments, if any, to the extent they are considered material and relevant in the opinion of the Management.

#### 2.22 SEGMENT REPORTING:

Operating segments are reported in a manner consistent with the internal reporting provided to the chief operating decision-maker. The chief operating decision-maker, who is responsible for allocating resources and assessing performance of the operating segments, has been identified as the Board of Directors that makes strategic decisions.

#### 2.23 SIGNIFICANT ACCOUNTING JUDGEMENTS, ESTIMATES AND ASSUMPTIONS:

The preparation of Consolidated financial statements is in conformity with the recognition and measurement principles of Ind AS which requires the management to make judgements for estimates and assumptions that affect the amounts of assets, liabilities and the disclosure of contingent liabilities on the reporting date and the amounts of revenues and expenses during the reporting period and the disclosure of contingent liabilities. Differences between actual results and estimates are recognized in the period in which the results are known/materialize.

#### 2.24 ESTIMATES ASSUMPTIONS AND JUDGEMENTS:

The key assumptions concerning the future and other key sources of estimation uncertainty at the reporting date, that have a significant risk of causing a material adjustment to the carrying amounts of assets and liabilities within the next financial year, are described below. The Group based its assumptions and estimates on parameters available when the consolidated financial statements were prepared. Existing circumstances and assumptions about future developments, however, may change due to market changes or circumstances arising that are beyond the control of the Group. Such changes are reflected in the assumptions when they occur.

In the process of applying the Group's accounting policies, management has made the following judgements, which have the most significant effect on the amounts recognized in the consolidated financial statements:

#### a) Estimation of current tax expense and deferred tax:

The calculation of the Group's tax charge necessarily involves a degree of estimation and judgement in respect of certain items whose tax treatment cannot be finally determined until





resolution has been reached with the relevant tax authority or, as appropriate, through a formal legal process. The final resolution of some of these items may give rise to material profits/losses and/or cash flows. Significant judgments are involved in determining the provision for income taxes, including amount expected to be paid/recovered for uncertain tax positions.

#### b) Recognition of deferred tax assets/ liabilities:

The recognition of deferred tax assets/ liabilities is based upon whether it is more likely than not that sufficient and suitable taxable profits will be available in the future against which the reversal of temporary differences can be deducted. To determine the future taxable profits, reference is made to the latest available profit forecasts.

#### c) Estimation of Provisions & Contingent Liabilities:

The Group exercises judgement in measuring and recognizing provisions and the exposures to contingent liabilities which is related to pending litigation or other outstanding claims. Judgement is necessary in assessing the likelihood that a pending claim will succeed, or a liability will arise, and to quantify the possible range of the financial settlement. Because of the inherent uncertainty in this evaluation process, actual liability may be different from the originally estimated as provision

#### d) Estimated useful life of Property, Plant and Equipment:

Property, Plant and Equipment represent a significant proportion of the asset base of the Group. The charge in respect of periodic depreciation is derived after determining an estimate of an asset's expected useful life, its expected usage pattern and the expected residual value at the end of its life. The useful lives, usage pattern and residual values of Group's assets are determined by management at the time the asset is acquired and reviewed periodically, including at each financial year end. The lives are based on historical experience with similar assets as well as anticipation of future events, which may impact their life, such as changes in technology etc.

#### e) Estimation of Provision for Inventory:

The Group writes down inventories to net realizable value based on an estimate of the realisability of inventories. Write downs on inventories are recorded where events or changes in circumstances indicate that the balances may not be realized. The identification of write-downs requires the use of estimates of net selling prices of the down-graded inventories. Where the expectation is different from the original estimate, such difference will impact the carrying value of inventories and write-downs of inventories in the periods in which such estimate has been changed.

#### f) Estimation of Defined Benefit Obligation:

The present value of the defined benefit obligations depends on a number of factors that are determined on an actuarial basis using a number of assumptions. The assumptions used in determining the net cost (income) for post-employment plans include the discount rate. Any changes in these assumptions will impact the carrying amount of such obligations.

g) The Group determines the appropriate discount rate at the end of each year. This is the





interest rate that should be used to determine the present value of estimated future cash outflows expected to be required to settle the defined benefit obligations. In determining the appropriate discount rate, the Group considers the interest rates of government bonds of maturity approximating the terms of the related plan liability.

#### h) Estimated fair value of Financial Instruments.

The fair value of financial instruments that are not traded in an active market is determined using valuation techniques. The Management uses its judgement to select a variety of methods and make assumptions that are mainly based on market conditions existing at the end of each reporting period.



Lyka Labs Limited Notes to the Consolidated Financial Statements for the Year Ended 31st March, 2023

3 Property Plant and Equipment

As	(₹ in lakh)	As at 31st March, As at 31st March,	20 36			1,099.01	12.14 9.86	132.18 230.80	112.09	9.58	294.77 38.00
----	-------------	-------------------------------------	-------	--	--	----------	------------	---------------	--------	------	--------------

Particulars	Land	Buildings	Plant and	Computers	Vehicles	Furnitures and	Office	Right To Use	Total
			Machinery			Fixtures	Equipments	Property	
Gross Block									
(Cost or Deemed Cost):								SWEDING.	
Balance at 31st March, 2022	3,113.31	4,181.47	3,843.96	39.30	287.89	266.29	15.27	262.22	12,009.73
Additions	•	237.60	57.55	8.36	20.55	6.16	3.00	314.42	687.63
Deletion	(1,361.32)	(1,480.59)	(17.06)	,	(139.56)	•		,	(2,998.53)
Balance at 31st-March, 2023	1,751,99	2,938.48	3,924,46	47.67	168.88	272.45	18.27	576.63	9,698.84
Accumulated Depreciation and									
Impairment:							191		
Balance at 31st March, 2022	379,99	1,650.01	2,588.62	29.45	57.10	138.45	5.53	224.22	5,073.37
Depreciation for the year	40.43	131.60	246.06	4.78	31.26	21.91	3.16	52,65	536.84
Deletion	•	(526.52)	(1.55)	,	(51.65)	,	•	1	(579:73)
Disposals / Written Off /	(181.78)	(0.00)	(7.68)	1.30		•	1	•	(188.16)
Adjustment									
Balance at 31st March, 2023	238.63	1,255.09	2,825.45	35.53	36.71	160.36	8.69	281.87	4,842.33
Carrying amounts of :									
Balance at 31st March, 2022	2,733.33	2,531,46	1,255.34	98'6	230.80	127.85	9,74	38.00	6,936.36
Balance at 21st March 2002	1 513 36	1 682 20	1 000 01	A1 C1	137 18	112 00	87.0	77 296	4 846 51
Balance at 31st March, 2023	1,513.36	1,683,39	1.099.01	12.14	132.18	112.09	9.58	294	77

The Company has not revalued its Property, Plant and Equipment (including Right of Use assets) or intangible assets or both during the year.



Notes to the Consolidated Financial Statements for the Year Ended 31st March, 2023 Lyka Labs Limited

(₹ in lakh)

3.1 Details of Tangible Capital Work in Progress:

		III IOI III )		
Particulars	As at 31st March, 2023	As at 31st March, 2022		
Onemine balance	1 632 48	1 639 19		
	1.00cm	07.010.1		
Capitansed Additions designed	(306.43)	,		
Additions during the year	193.31	5.31		
Closing Balance	1,510.37	1,623.49		
<ol> <li>Capital Work in Progress (CWIP) Tangible Ageing Schedule: As at 31st March, 2023</li> </ol>	ible Ageing Schedule :			
Particulars		<1 Year	1-2 Year	2-3 Years
Projects in Progress Projects temporarily suspended		114.83	5.31	10.80
Total		114.83	5.31	10.80
Expected Completion schedule of Capital Work in Progress ;	oital Work in Progress		,	
				กลาสต์แกาลกาก
		<1 Year	1-2 Year	2-3 Years
Project - I Project - II		30.00 1,911.33		
Project - III		•	•	•
Total		1,941.33		,
As at 31st March, 2022				
Particulars		<1 Year	1-2 Year	2-3 Years
Projects in Progress Projects temporarily suspended		5.31	10.80	, (
Total		1 E 3	Coor	
		100	20,01	
Expected Completion schedule of Capital Work in Progress:	ital Work in Progress :			
Particulars				To be completed
		<1 Year	1-2 Year	2-3 Years

30.00 1,911,33 521,18

521.18 521.18

989.19 521.18

858.25 521.18

(₹ in lakh)

Total

> 3 Years

1,510,37

1,379.44

(₹in lakh)

Total

> 3 Years

2,462,52

(₹ in lakh) Total

> 3 Years

1,093.96 529.53

1,077.85

1,623.49

1,607.38

(₹ In lakh)

Total

>3 Years



529,53 529.53

Project ·· i Project ·· III Project · IIII

Total

Lyka Labs Limited Notes to the Consolidated Financial Statements for the Year Ended 31st March, 2023

4 Intangible Assets

(₹ in lakh)	As at 31st March, As at 31st March,	2023 2022	474.02 570.16		8:41 9.34	1,141.06 1,473.07	22.06	305.95 401.66	70 7
Carrying amounts of :	Particulars		Internally Developed Intangible Assets	(Research and development expenditure)	Computer Software	Intangible Assets (Trade Mark / Brand)	Intangible Assets (Goodwill)	Technical and Marketing Knowhow	Registration Rights

							(₹ in lakh)
Particulars	Internally	Computer	Intangible Assets	Intangible Assets	Technical and	Registration Rights	Total
	Developed	Software	(Trade Mark /	(Goodwill)	Marketing		
	Intangible Assets		Brand)		Knowhow		
	(Research and						
	development						
Gross Block (Cost or Deemed Cost):	ON LAW STORY						
Balance at 31st March, 2022	1,243.17	148.63	3,688.50	,	609.50	35.89	5,725.68
Additions	46.78	t	302.41	22.59	•	1	371.78
Balance at 31st March, 2023	1,289.95	148,63	3,990.91	22.59	609.50	35.89	6,097.46
Accumulated Amortisation and Impairment:							
Balance at 31st March, 2022	673.01	139.29	2,215,43	,	207.84	30.95	3,266.52
Amortisation for the year	142.92	0.93	634.42	0.53	95.72	3.37	877.88
Balance at 31st March, 2023	815,93	140.22	2,849,85	0.53	303.55	34.32	4,144.40
Carrying amounts of : Balance at 31st March, 2022	570,16	9.34	1,473.07	,	401.66	4,94	2,459.17
Balance at 31st March, 2023	474.02	8.41	1,141.06	22.06	305,95	1.57	1,953.06





Lyka Labs Limited Notes to the Consolidated Financial Statements for the Year Ended 31st March, 2023

4.1 Details of Intangible Assets under Development :As at 31st March, ParticularsAs at 31st March, As at 31st March, 2023Opening balance Capitalised Disposals / Written Off / Adjustment Closing Balance150.82 (46.78) (558.11) (548.39)

 Capital Work In Progress (CWIP) Intangible Ageing Schedule: As at 31st March. 2023

AS AL 3131 IVIAI CI), 2023					( A MI I GENERAL)
Particulars	<1 Year	1-2 Year	2-3 Years	> 3 Years	Total
Projects in Progress	8.24	•	•	31.22	39.46
Projects temporarily suspended	'	1	ı	72.82	72.82
Total	8.24			104.04	112.28

As at 31st March, 2022         As at 31st March, 2022         (\$\frac{1}{3}\$ light)           Particulars         <1.2 Year         2-3 Years         Total           Projects in Progress         -         8.27         69.73         78.00           Projects temporarily suspended         -         55.35         17.47         72.82           Total         -         63.73         87.20         150.82						
ulars         <1 Year         1-2 Year         2-3 Years         > 3 Years         Tot           Ats in Progress         -         8.27         69.73         17.47           Ats temporarily suspended         -         -         63.62         87.20	As at 31st March, 2022					(₹ in lakh)
ts in Progress 8.27 69.73	Particulars	<1 Year	1-2 Year	2-3 Years	> 3 Years	Total
- 63.62 87.20	Projects in Progress Projects temporarily suspended	, ,	1 1	8.27	69.73	78.00
	Total	-	-	63.62	87.20	150.82





Particulars	As at 31st M	arch, 2023	As at 31st Ma	rch, 2022
	No of Shares /	Amount	No of Shares /	Amount
	units		units	
Investments:				
(a) Other Investments (Quoted) - FVTOCI :				
Equity Shares of Rs. 10 each fully paid up in Paramount	10,000.00	0.08	10,000.00	0.0
Printpackaging Ltd				
Equity Shares of Rs. 10 each fully paid up in Themis	334.00	3.90	334.00	0.80
Medicare Ltd				
c) Other Investments (Unquoted)- FVTPL :				
Janata Sahakari Bank Ltd	10.00	0.01	1.0.00	0.0
		3.99		0.8

Particulars	As at 31st M	arch, 2023	As at 31st Ma	arch, 2022
	No of Shares /	Amount	No of Shares /	Amount
	units		units	
Investments at FVTPL:				
Investments in Mutual Fund :				
Debt Mutual Fund:				
Birla Sun Life Plus Collection A/c	12.66	0.05	12.6 <b>6</b>	0.04
HDFC Liquid Fund Post IPO Collection	18.15	0.80	18.15	0.75
Total		0.84		0.80





6 Other Financial Assets			(考 in lakh)
Particulars		As at 31st	As at 31st
		March, 2023	March, 2022
(Unsecured, considered	good)		
Security Deposit		598.03	403,83
Others - Deposit with Dr	ug Price Equalisation Account	1,032.45	1,032.45
Total		1,630.48	1,436.28

Other	Ion - Current Assets		(₹ in lakh)
Particu	lars	As at 31st	As at 31st
		March, 2023	March, 2022
(Unsecu	ured, considered good)		
Capital	Advances	8.81	37.27
Balance	e with Government Authorities	94.36	94.36
Total		103.17	131,63

8 Non-Current Tax Assets		(र in lakh)
Particulars	As at 31st	As at 31st
	March, 2023	March, 2022
Advance Tax and Tax deducted at source	562.04	602.98
Total	562.04	602.98

Inventories		(₹ in lakh)
Particulars	As at 31st	As at 31st
	March, 2023	March, 2022
Raw Materials (Refer Note No. 39)	228.84	313,04
Packing Material (Refer Note No. 39)	259.06	420.06
Work-in-Progress	70.81	38.79
Finished Goods	136.71	47.93
Total	695.42	819.81

Inventory write down is accounted, considering the nature of inventory, age, Ilquidation plan and net realisable value. Write down of inventories during the year amount to \$38.07 lakh (Previous year \$10.72 lakh). The effect of these write down were recognised in cost of materials consumed, and changes in value of inventories of work-in-progress, stock-in-trade and finished goods in the Statement of Profit and Loss.

Trade Receivables		(₹ in lakh)
Particulars	As at 31st	As at 31st
	March, 2023	March, 2022
(Unsecured)		
Considered Good	2,023.53	1,873.87
Considered Doubtful	335.39	323.26
Less: Provision for Expected Credit Loss	(45.46)	(50.97)
Less: Provision for Doubtful Debt	(300.89)	(300.89)
Total	2,012.57	1,845.27





#### 10.1 Trade receivables ageing:

As at 31st March, 2023						(₹ in lakh
Particulars	Outstanding for following periods from due date of payment					
	Less than 6 months	6 months-1 year	1-2 years	2-3 years	More than 3 Years	Total
(i) Undisputed Trade receivables - considered good	1,713.37	197.10	47.87	-	11.09	1,969.43
(ii) Undisputed Trade receivables - considered doubtful		-			300.89	300.89
(iii) Disputed Trade receivables - considered good	-	•	-	4.32	84.28	88.61
Total : Trade receivables	1,713.37	197.10	47.87	4.32	396.27	2,358.92

As at 31st March, 2022 (₹ in (akh)

Particulars	Outstanding for following periods from due date of payment					
	Less than 6	6 months-1 year	1-2 years	2-3 years	More than 3	Total
	months				Years	
(l) Undisputed Trade receivables - considered good	1,692.12	81.90	23.35	10.27		1,807.64
(ii) Undisputed Trade receivables - considered doubtful				52.43	248.47	300.89
(iii) Disputéd Trade receivables - considered good	-	-	4.32		84.28	88.61
Total: Trade receivables	1,692.12	81.90	27.67	62.70	332.75	2,197.14

11 Cash and Cash Equivalents (₹ in lakh) As at 31st As at 31st Particulars March, 2023 March, 2022 (A) Cash and Cash Equivalents 266,79 133.12 Balances with Banks Cash on hand 7.40 1.54 (B) Bank Balances other than Cash and Cash Equivalents Deposits with Banks (Lien against OD) (Refer Note No. 21) 896.89 1,570.39 Totai 1,171.08 1,705.05

 12 Current Loans
 Fin lakh)

 Particulars
 As at 31st March, 2023

 (Unsecured, considered good)
 Loan to Employees

 Total
 8.18

 4.45

13 Other Current Financial Assets (₹ In lakh) As at 31st **Particulars** As at 31st March, 2023 March, 2022 (Unsecured, considered good) 21.94 96.12 Deposits Advance payment of taxes 2.22 230.90 144.05 Others 255.06 240,17 Total

14	Other Current Assets		(考 in lakh)
	Particulars	As at 31st March, 2023	As at 31st March, 2022
	Trade Advances	25.06	154.38
	Prepaid Expenses	61.84	142.96
	Balance with Government Authorities	190.32	306.93
	Total	277.23	604.27

252

15

Share Capital				(₹ in lakh)	
Particulars	As at 31st i	As at 31st March, 2023		As at 31st March, 2022	
=	Number of shares	Amount (₹)	Number of shares	Amount (₹)	
Authorised					
Equity Shares of ₹ 10/- each	48,000,000	4,800.00	48,000,000	4,800.00	
Redeemable Preference \$hares of ₹ 100/- each	200,000	200.00	200,000	200.00	
	48,200,000	5,000.00	48,200,000	5,000,00	
Issued, Subscribed and Fully Paid			30.00		
Equity Shares of ₹ 10/- each	30,690,000	3,069.00	28,690,000	2,869.00	
Redeemable Preference Shares of ₹ 100/- each	108,570	108.57	108,570	108.57	
Total	30,798,570	3,177.57	28,798,570	2,977.57	

#### 15.1 Rights, preferences and restriction attached to equity shares:

The Company has only one class of equity shares having par value of ₹ 10 per share. Each holder of equity share is entitled to one vote per share.

In the event of liquidation of the Company, the holders of the equity shares will be entitled to receive remaining assets of the Company after distribution of all preferential amounts. The distribution will be in the proportion to the number of equity shares held by the shareholders.

During the year ended 31st March 2023, Company has allotted 20,00,000 Equity shares to IPCA Laboratories Ltd at a price of Rs. 139.50 (including premium), hence our equity capital and securities premium shall stand increased.

15.2 Reconciliation of number of shares outstanding as at the beginning and end of the year

Particulars	As at 31s	As at 31st March, 2023		March, 2022
	Equity Shares	Preference Shares	Equity Shares	Preference Shares
Balance as at the beginning of the Year Add: Issued during the Year	28,690,000 2,000,000	108,570	28,690,000	108,570
Balance as at the end of the Year	30,690,000	108,570	28,690,000	108,570

15.3 Details of Shares held by the Shareholders holding more than 5% shares in the Company (₹ in lakh)

Name of the shareholders	As at 31st March, 2023		As at 31st N	farch, 2022
	No of	% of Shares	No of	% of Shares
	Shares held		Shares held	
Equity Shares of ₹ 10/- each				
Ipca Laboratories Limited	9,624,923	31.36%	7,624,463	26.58%
Nehal Narendra Gandhi	2,265,082	7.38%	1,157,453	4.03%
10% Cumulative Redeemable Preference Shares Dr. D. 8. Parikh	108,570	100.00%	108,570	100.00%





15.4 Details of shares held by promoter / promoter group

Name of the promoter /			As at 31st Marc	ch, 2023	
promoter group	No. of shares	Change during	No. of shares	% of Total shares	% Change during the
,	at the	the year	at the end of		year
	beginning of	'	the year		,
	the year		,		
Equity Shares of ₹ 10/- each					
Kunal Narendra Gandhi	1,018,376	50,776	1,069,152	3.48%	4.99%
Nehal Narendra Gandhi	1,157,453	1,107,629	2,265,082	7.38%	95.70%
Narendra Ishwarlał Gandhi	1,167,629	(1,167,629)		0.00%	-100.00%
Narendra Ishwarlai Gandhi HUF	1,400,776	(50,776)	1,350,000	4.40%	-3.62%
Enai Trading & Investment Pvt. Ltd.	993,827	-	993,827	3.24%	0.00%
Bhawna Godha	6,000	-	6,000	0.02%	0.00%
Neetu Godha	10,000	-	10,000	0.03%	0.00%
Usha Premchand Godha	10,686	-	10,686	0.03%	0.00%
Premchand Godha	10,900	-	10,900	0.04%	0.00%
Pranay Godha	300,000	-	300,000	0.98%	0.00%
Lyka Generics Limited	12,100	.	12,100	0.04%	0.00%
Ipca Laboratories Limited	7,624,463	2,000,460	9,624,923	31.36%	26.24%

Name of the promoter /	As at 31st March, 2022				
promoter group	No. of shares	Change during	No. of shares	% of Total shares	% Change during the
	at the	the year	at the end of		year
	beginning of		the year		
	the year				
Equity 5hares of ₹ 10/- each					
Kunal Narendra Gandhi	1,006,642	11,734	1,018,376	3.55%	1.17%
Nehal Narendra Gandhi	1,144,803	12,650	1,157,453	4.03%	1.10%
Narendra Ishwarial Gandhi	1,167,629	-	1,167,629	4.07%	0.00%
Narendra Ishwarlal Gandhi HUF	1,400,776	_	1,400,776	4.88%	0.00%
Enai Trading & Investment Pvt. Ltd.	982,415	11,412	993,827	3.46%	1.16%
Bhawna Godha	-	6,000	6,000	0.02%	100.00%
Neetu Godha	-	10,000	10,000	0.03%	100.00%
Usha Premchand Godha	-	10,686	10,686	0.04%	100.00%
Premchand Godha	-	10,900	10,900	0.04%	100.00%
Pranay Godha	-	300,000	300,000	1.05%	100.00%
Lyka Generics Limited (formerly					
known as Lyka Animal Healthcare	-	12,100	12,100	0.04%	100.00%
Limited)					
Ipca Laboratoriés Limited-Buyba¢k					
Account Operated by Ms Arihant	-	<b>7</b> ,624,463	7,624,463	26.58%	100.00%
Capital Markets Ltd					

16 Other Equity (₹ in lakh)

		1
Particulars	As at 31st March,	As at 31st March,
	2023	2022
Retained Earning	(13,565.77)	(12,244.59
Securities Premium Account	12,333.97	9,743.97
Capital Reserve	49.13	49.13
General Reserve	952.57	952.57
Items of Other Comprehensive Income	(38.59)	(36.23
Non Controlling Interest	23.01	15.25
Money received against share warrants	1,743,75	-
Total	1,498.07	(1,519.90



#### 16.1 Nature of Reserves:

#### Capital Reserves

The Capital reserve is created from the of forfelture of equity warrants and receipts of subsidy for setting up the factories in backward areas for performing research on critical medicines for the betterment of the society.

#### Securities Premium

Securities Premium account comprises of the premium on Issue of shares. The reserve is utilised in accordance with the specific provision of the Companies Act, 2013.

#### General Reserves

The General reserve is used from time to time to transfer profits from retained earnings for appropriation purposes. As the General reserve is created by a transfer from one component of equity to another and is not an item of other comprehensive income, items included in the General reserve will not be reclassified subsequently to the statement of profit and loss.

16.2 During the year ended 31st March 2023, the Company has issued 50,00,000 Warrants convertible into Equity Shares to Ipca Laboratories Ltd at a price of Rs. 139.50 per warrant, against which the Company has received 25% of the amount and shown under other equity, Each Warrant is convertible into One (1) Equity Share and the conversion can be exercised at any time during the period of Eighteen (18) months from the date of allotment of Warrants, In one or more tranches, as the case may be, on such terms and conditions as applicable.





18

Non Current Borrowings (₹ in lakh) **Particulars** As at 31st March, As at 31st March. 2023 2022 Secured Loan: Finance Lease Obligations 38.59 85.86 Unsecured Loan: 10% Redeemable Preference Shares of Rs. 100/- each 107.76 77,74 Loans and Advances from related parties 6,232.50 6,085.00 Total 6,378.85 6,248.60

Details of terms of repayment and security provided for in respect of the Long-Term Borrowings as follows:

- 17.1 108570 10% Cumulative Redeemable Preference Shares of Rs.100 each fully paid up were issued on 30th September 2005 redeemable at the option of the company but not later than 20 years from the date of allotment.
- 17.2 Interst on Loan and Advances from related parties ranges between 9% p.a. to 11% p.a. (simple interest).
- 17.3 Lease obligations repayable in equated monthly installments upts October 2024 and June 2025 secured by respective Vechicles. Rate of interest ranges between 8.75% to 9.50% p.a.

Other Non-current Financial Liabilities (₹ in lakh) **Particulars** As at 31st March, As at 31st March, 2023 2022 92.88 Security Deposit 105.52 Interest Accured and not Due on Borrowings 0.81 152.73 Total 93,69 258.25

 Lease Liabilities
 (₹ in lakh)

 Particulars
 As at 31st March, 2023
 As at 31st March, 2022

 Lease Liabilities - Non Current
 208.06

 Lease Liabilities - Current
 84.45
 28.76

 Total
 292.51
 28.76

19 Non Current Provisions (ব in lakh) Particulars As at 31st March. As at 31st March, 2023 2022 Employee Benefits: Provision for Leave Encashment 64.46 67,18 Provision for Gratuity 179.32 213.99 Provision for Taxation 65.72 Total 243.79 346.88

 Deferred Tax Liabilities (net)
 (₹ in lakh)

 Particulars
 As at 31st March, 2023

 Deferred Tax Liabilities
 401.02

 423.34

 Total
 401.02

 423.34





Deferred Tax (Assets) / Liabilities in relation to:		(考 in lakh)
Particulars	As at 31st March,	As at 31st March,
	2023	2022
On Account of Property, Plant and Equipment	502.12	736.65
On Account of Section 438 Disallowances	(85.75)	(300.71)
On Account of IndAS Adjustments	(15.34)	(12.60)
Total	401.02	423.34

Current Borrowings		(목 in lakh)
Particulars	As at 31st March, 2023	As at 31st March, 2022
Secured Loans:		
From Bank		
Loans repayable on demand (Secured Against Fixed Deposits with AU Small	321.39	381.55
Finance Bank) (Refer Note No. 11)		
From Others		
Finance Lease Obligations	27.74	36.25
Current Maturities of Long-Term Borrowings	-	4,669.06
Unsecured:		,
Loans and Advances from related parties	442.50	1,625.00
Total	791.63	6,711.86

### Details of terms of repayment in respect of Short -Term Borrowings:

- 21.1 Interest on Loans repayable on demand ranges from 5.90% p.a. to 7.50% p.a. (simple Interest).
- 21.2 Interest on Loans from related parties ranges from 9% p.a. to 11% p.a. ( simple Interest ).
- 21.3 Lease obligations repayable in equated monthly installments upts October 2024 and June 2025 secured by respective Vechicles. Rate of interest ranges between 8.75% to 9.50% p.a.

2	Trade Payables		(₹ in lakh)
	Particulars	As at 31st March,	As at 31st March,
		2023	2022
	(I) Total outstanding dues of Micro Enterprises and Small Enterprises	453.21	557.42
	(ii) Total outstanding dues of Creditors other than Micro Enterprises and Small	487.35	642.12
	Enterprises		
	Total	940.56	1,199.54

## 22.1 Details of dues to Micro, Small and Medium Enterprises as per MSMED Act, 2006 as per the records of the Company.

		(₹ in lakh)
Particulars	As at 31st March,	As at 31st March,
	2023	2022
Principal Amount outstanding to suppliers under MSMED Act, 2006 beyond the appointed date	278,70	341.99
Interest accrued on the dues to suppliers under MSMED Act, 2006 on the above	2.72	3.80
amount Payment made to suppliers (Other than interest) beyond the appointed date,	NIL	NIL
during the year Interest paid to suppliers under MSMEO Act, 2006 (other than Section 16)	NIL	NIL
Interest paid to suppliers under MSMED Act, 2006 (Section 16)	NIL	NIL
Interest due and payable to suppliers under MSMED Act, 2006 for payments already made	NIL	NR
Interest accrued and remaining unpaid at the end of the year to suppliers under MSMED Act, 2006	NIL	NIL





## 22.2 Trade payables ageing:

As at 31st March, 2023					(₹ In laƙ <u>h)</u>
Particulars	Out	standing for follo	wing periods from	n due	Total
	Less than 1	1-2 years	2-3 years	More than	
	vear			3 vears	
MSME	453.21	_	_	J	453.21
Others	383.98	0.70	7,68	94.99	487.35
Total	837.19	0.70	7.68	94.99	940.56

As at 31st March, 2022				(₹ in lakh)	
Particulars	Ou	tstanding for follo	wing periods from a	due	Total
·	Less than 1 vear	1-2 years	2-3 years	More than 3 years	
MSME	553.00	3.01	0.02	1.37	557.40
Others Disputed dues - Others	356.90	15.25	4.67	119.46 145.86	496.27 145.86
Total	909.89	18.26	4.69	266,69	1,199.53

Particulars	As at 31st March,	(ই in lakh) As at 31st March.
Fai ticalars	2023	2022
Current Maturities of Long-Term Debt;	2025	2022
Debantures - Privately Placed Non Convertible	13.00	13.00
Fixed Deposits	34.23	41.55
Interest Accrued and due	248.17	81.01
Employee dues	182.99	169.03
Payable Against Acquisition	86.23	-
Creditors for:		
Expenses	197.39	194.38
Capital Expenditure	8.47	15.14
Trade Acceptances	-	193.73
Other Outstanding Liabilities	380.24	49 <b>7.</b> 7 <b>7</b>
Total	1,150.71	1,205.61

24	Other Current Liabilities		(₹ in lakh)
	Particulars	As at 31st March,	As at 31st March,
		2023	2022
	Other Payables:		
	Statutory dues	75.35	193.34
	Advance from Customers	96.66	166.47
	Advance Received for Sale of Assets	-	325.00
	Total	172.01	684.81

Particulars	As at 31st March,	As at 31st March,
	2023	2022
Employee Benefits:		
Provision for Bonus	28.24	28.11
Provision for Gratuity	66.50	47.12
Provision for Leave Encashment	25.69	21.16
Provision for Superannuation	-	8.31
Total	120.44	104.69



6 Revenue from Operations		(₹ in lakh)
Particulars	For the Year Ended 31st March, 2023	For the Year Ended 31st March, 2022
Sale of Products	8,833.90	18,358.59
Total	8,833.90	18,358.59

Details of Sales of Proc	ducts		(₹ in lakh)
	Particulars	For the Year Ended 31st March, 2023	For the Year Ended 31st March, 2022
Bulk Drugs Formulations		282.63 8,551.27	3,698.56 14,660.04
Total		8,833.90	18,358.59

Other Operating Revenue		(考 in lakh)
Particulars	For the Year Ended	For the Year Ended
	31st March, 2023	31st March, 2022
Processing Charges Received	226.85	792,19
Export Incentives Royalty	43.60 64.22	50.47 37.69
Commssion Income	100.90	168.79
Other Operating Income	37.80	0.75
Total	473.38	1,049.89

Other Income		(₹ In lakh)
Particulars	For the Year Ended	For the Year Ended
	31st March, 2023	31st March, 2022
Interest from Banks on Deposits	97.10	67.84
Other Interest	118.30	66.25
Foreign Exchange Fluctuation	40.19	53.08
Miscellaneous Income	79.01	19.00
ECL Provision Income	5.50	1.75
Total	340.10	209.42

Cost of Material Consumed		(₹ in lakh)
Particulars	For the Year Ended	For the Year Ended
	31st March, 2023	31st March, 2022
Opening stock of raw material and packing material	733.09	384.94
Add: Purchases	2,062.39	3,041.95
Less: Closing stock of raw material and packing material	(487.91)	(733.09)
Total	2,307.57	2,693.80





Changes in Inventories of Finished Goods, Work-In-Progress and Stock-in-Trade		(₹ In lakh)
Particulars	For the Year Ended	For the Year Ended
	31st March, 2023	31st March, 2022
As at the beginning of the year:		
Finished Goods	47.93	18.90
Work-in-Progress	38.79	26.77
Total Opening Stock (a)	86.71	45.67
As at the end of the year:		- "
Finished Goods	136.71	47.93
Work-in-Progress	70.81	38.79
Total Closing Stock (b)	207.52	86.71
Net decrease in Finished Goods, work-in-progress and stock in trade (a) - (b)	(120.81)	_(41.04)

Employee Benefit Expenses		(₹ in lakh)
Particulars	For the Year Ended	For the Year Ended
	31st March, 2023	31st March, 2022
Salarles and Wages	1,622.18	1,525.21
Contribution to Provident and Other Funds :		
Provident / ESI Fund	84.18	94,13
Provision for Gratuity	37.39	25.25
Provision for Leave Encashment	21.24	29.76
Staff Welfare Expenses	95.52	131.42
Total	1,860.51	1,805.76

Finance Costs		(र in lakh
Particulars	For the Year Ended	For the Year Ended
	31st March, 2023	31st March, 2022
Intérest Expenses on :		_
Borrowings From Banks :		
Working Capital	36.54	11.70
Borrowing Others :		
Bill Discounting charges	2.33	7.34
Bank Charges	12.34	<b>16.7</b> 0
Term Loans	38.44	1,453.73
Others	1,097.38	523.42
Total	1,187.03	2,012.88





Other Expenses		(₹ in lakh
Particulars	For the Year Ended	For the Year Ended
	31st March, 2023	31st March, 2022
Consumption of Stores and Spare Parts	31.36	32.92
Power and Fuel	360.42	391.64
Processing Charges	34.24	0.42
Rent including Lease Rentals	148,70	77.10
Repairs and Maintenance - Buildings	30.04	32.53
Repairs and Maintenance - Machinery	103.43	90.87
Repairs and Maintenance - Others	37.01	29,57
nsurance	36.75	30.81
Rates and Taxes	24.65	13.70
Commission & Discount	30.50	298.16
	5.00	

	- 1 1 -	
Exceptional items		(₹ in laki
Total	2,007.33	2,190.4
Freight & Forwarding Expeses	197.21	213.2
Directors Fees	13.40	8.8
Miscellaneous Expenses	89.68	174.4
Printing and Stationery	17.16	15.8
aboratory Chemicals & Expenses	222.71	188.3
Security Service Expenses	33.12	32.3
Fees & Subscription	63.20	65.4
Factory Expenses	50.41	45.6
Payments to Auditors (Refer Note No. 48)	26.25	27.€
Legal and Professional Charges	215.64	255.1
Advertisement and Sales Promotion	31.02	63.5
Travelling and Conveyance	201.48	95.6
Communication Expenses	8.96	6.4
commostor a biscoant	35.50	270.

Exceptional items		(弋 in lakh)
Particulars	For the Year Ended	For the Year Ended
	31st March, 2023	31st March, 2022
Sales Tax Paid	30.42	72.78
Other Balance / Claims Written Off / Written Back	(24.76)	338.05
Loss on Sale of Non operative Fixed Assets	683.61	-
Loss on Sale of Fixed Assets	20.04	-
CWIP Written Off - Intangible	-	238.14
Fixed Assets Discarded	7.83	2.90
Compounding Charges	22.30	-
Total	739.44	651.88



#### Notes to the Consolidated Financial Statements for the Year Ended 31st March, 2023

#### Other Notes:

35 Estimated amounts of commitments remaining to be executed as on 31st March, 2023 are as follows:

(₹ in lakh)

Particulars	As at 31st March,	As at 31st March,
	2023	2022
Against Purchase of Capital Goods Against Purchase of RM and PM	257.74 48.27	47.07 186.28
Total	306.01	233.35

- 36 Contingent Liabilities are not provided for in respect of following:
- (I) Demands were raised against the Holding Company aggregating to ₹ 680.62 Lakhs (as at 31st March 2022 ₹ 680.62 Lakhs) plus interest thereon under the Drug Price Control Order 1979 by the Government of India and the same was contested by the Holding Company. In the earlier years, the Holding Company had received recovery notices for recovery of ₹ 2,094.41 Lakhs (as at 31st March 2022 ₹ 2,094.41 Lakhs) to be deposited into "Drug Price Equalisation Account".
  - The Holding Company has challenged the said notices in the writ petitions before the Hon'ble High Court of Gujarat. The Hon'ble High Court has admitted the writ petitions subject to the Holding Company depositing certain amounts against the said demands. Accordingly, the Holding Company has deposited ₹ 1,032.45 Lakhs (as at 31st March 2022 ₹ 1,032.45 Lakhs).
  - The Holding Company expects favourable outcome in the said writ petitions and hence, the amounts paid have been treated as advances which are considered by the Holding Company as good and recoverable.
- (ii) (a) The Holding Company has received an Order from the Gujarat Sales Tax Commissioner (Appeals) Baroda, dated 24th January, 2011 in respect of Holding Company's appeal against the demand for Gujarat Sales Tax of ₹ 1,324.08 Lakhs for the financial year 2002-2003 for non-submission of proof of export. The Commissioner of Sales Tax (Appeals) based on the facts as submitted, has revised the demand to ₹ 85.44 Lakhs (as at 31st March 2022 ₹ 85.44 Lakhs) against which Holding Company has made payment of ₹ 45.81 Lakhs (as at 31st March 2022 ₹ 45.81 Lakhs) under protest. The Holding Company has further contested this demand before the Sales Tax Tribunal. The matter is sub-judice and the payments of ₹ 45.81 Lakhs (as at 31st March 2022 ₹ 45.81 Lakhs) are considered by the Holding Company as good and recoverable.
  - (b) There are disputed Sales Tax demands from state of Maharashtra in respect of prior years amounting to ₹ 412.41 Lakhs (as at 31st March 2022 ₹ 1176.93 Lakhs) against which the Holding Company has made payment of ₹ 20.78 Lakhs (as at 31st March 2022 ₹ 56.99 Lakhs) under protest. The Holding Company has further contested these demands before the Sales Tax Commissioner / Tribunal. The matters are sub-judice and the payments of ₹ 20.78 Lakhs for the Maharashtra state demand (as at 31st March 2022 ₹ 56.99 Lakhs) are considered by the Holding Company as good and recoverable.
- (iii) The Holding Company has received notices from Central Excise department raising demands for ₹ 108.75 Lakhs (as at 31st March 2022 ₹ 108.75 Lakhs) against which the Holding Company has paid ₹ 25.00 Lakhs (as at 31st March 2022 ₹ 25.00 Lakhs). The matter is sub-judice and the payment of ₹ 25.00 Lakhs (as at 31st March 2022 ₹ 25.00 Lakhs) is considered by the Holding Company as good and recoverable.
- (iv) The Holding Company has received orders from Income Tax Department raising demands aggregating to ₹ 463,91 Lakhs (as at 31st March 2022 ₹ 463.91 Lakhs) relating to prior years against which the Holding Company has paid ₹ 15.44 Lakhs (as at 31st March 2022 ₹ 15.44 Lakhs). The matter is sub-judice and the payment of ₹ 15.44 Lakhs (as at 31st March 2022 ₹ 15.44 Lakhs) is considered by the Holding Company as good and recoverable.
- (v) Employees (Including Ex-Employees) Claims relating to ex-gratia and other benefits aggregating to ₹ 433.66 Lakhs (as at 31st March 2022 ₹ 433.66 Lakhs) as the matter is sub-judice.



#### Notes to the Consolidated Financial Statements for the Year Ended 31st March, 2023

- (vi) Arrears of dividend on 10% Cumulative Redeemable Preference Shares aggregates to ₹ 190.00 Lakhs (as at 31st March 2022 ₹ 179:15 Lakhs).
- (vii) The Holding Company has received order from Income Tax Department raising demand aggregating to ₹ 100.76 Lakhs (as at 31st March 2022 ₹ 100.76 Lakhs) relating to prior years against which the Holding Company has paid ₹ 20.00 Lakhs (as at 31st March 2022 ₹ 20.00 Lakhs). The matter is sub-judice and the payment of ₹ 20.00 Lakhs (as at 31st March 2022 ₹ 20.00 Lakhs) is considered by the Holding Company as good and recoverable.
- (viii) Lyka BDR International Ltd. (Subsidiary Company) has filed income tax appeal against the income tax assessment order for Assessment year 2014-15 for disallowance of claim of ₹ 68.00 lacs due to reduction in Brand Value. As the matter is sub-judice, no liability is provided.

#### 37 Fixed Deposits:

During the year, the Holding Company has repaid deposits that were claimed aggregating to ₹ 5.07 Lakhs and transferred to IEPF ₹ 2.25 lakhs. As regards the balance of unclaimed deposits ₹ 34.23 Lakhs (as at 31st March 2022 ₹ 41.55 Lakhs) the same shall be paid as and when claimed.

#### 38 Debentures:

Debenture of ₹ 13.00 Lakhs (as at 31st March 2022 ₹ 13.00 Lakhs) is outstanding due to cheques returned undelivered / Unclaimed.

#### 39 Capital Expenditure:

- (i) Tangible Project Capital Work-in-Progress ₹ 1510.37 Lakhs as at 31st March 2023, (as at 31st March 2022 ₹ 1623.49 Lakhs) includes allocable indirect expenditure in respect of modernization/expansion of Ankleshwar unit aggregating to ₹114.83 Lakhs (as at 31st March 2022 ₹ 5.31 lakhs) which is pending allocation to Fixed Assets on completion of the project.
- (ii) The Holding Company has incurred direct expenditure and allocable Indirect expenditure up to 31st March 2023 in respect of "new product development and applied research" aggregating to ₹ 112.28 Lakhs (as at 31st March 2022 ₹ 150.82 Lakhs) which is carried forward under "Capital Work in Progress Intangibles", to be recognized as "Self-Generated Intangible Assets" upon successful development of respective products or to be charged to Statement of Profit and Loss in the year in which development is abandoned.
  - During the year, the Holding Company has capitalized ₹ 46.78 Lakhs (as at 31st March 2022 ₹ 422.55 Lakhs) as "Self-Generated Intangible Assets" upon successful development of respective products.
  - During the year, the Holding Company has charged ₹ 0.00 Lakhs (as at 31st March 2022 ₹ 238.14 Lakhs) to profit and loss account under "exceptional items" for products are abandoned for further development.
- (iii) On 21st December 2022, the Company executed BTA Agreement for acquisition of Animal healthcare business from Agilis Healthcare private limited as a going concern by way of slump sale with effect from closing date 1st January 2023. The deal comprised transfer of assets and assumed obligations along with Brand/Trademark for cash consideration of Rs. 325 lakhs. The transaction is accounted as business combination under Ind As 103. The transaction is undertaken with an objective of entering into the animal healthcare business with an established brand. As at 31st March 2023 consideration of Rs. 86.23 lakhs is payable which was classified as other financial liability.
- 40 During the year, inventories include slow / non-moving raw-material and packing materials procured during the earlier years amounting to ₹ 88.84 Lakhs (as at 31st March 2022 ₹74.91 Lakhs), which are valued at lower of net realisable value or cost whichever is lower. The Holding Company is evaluating to utilise / realise the same.





## Notes to the Consolidated Financial Statements for the Year Ended 31st March, 2023

### 41 Employment and Retirement Benefits

(i) The actuarial valuation of the present value of the defined benefit obligation in respect of Gratuity has been carried out as at 31st March, 2023. The following tables set out the amounts recognized in the financial statements as at 31st March, 2023 for the defined benefit plans.

Estimated amounts of commitments remaining to be executed as on 31st March, 20		(र in lakh
Particulars	For the year ended	For the year ende
	31st March, 2023	31st March, 202
a) Liability recognized in Balance Sheet		
Change In Benefit Obligation		
Opening Balance of Present Value of Obligations	275.65	345.5
Service Cost	19.20	16.34
Interest Cost	19.57	21.70
Liability Transferred In/ Acquisitions	13.43	-
Actuarial Loss / (Gain) on Obligations	3.65	(14.04
Benefits Paid	(44.61)	(93.86
Closing Balance of Present Value of Obligations	286.91	275.6
Less : Fair Value of Plan Assets		
Opening Balance of Plan Assets	15.06	1.5
Expected Return on Plan assets	1.07	0.1
Employer's Contribution	24.91	13.4
Return on plan assets, excluding amount recognised in net interest expenses	0.02	(0.03
Closing Balance of Plan Assets	41.07	15.0
Net Liability	245.84	260.6
b) Expense during the year		
Service Cost	19.20	16.3
Interest Cost	19.57	21.6
Expected Return on Plan Assets	(1.07)	
Actuarial Loss / (Gain) on Obligations	3.63	(14.01
Total	41.34	23.9
c) Principal Actuarial Assumptions		
Rate of Discounting	7.46%	7.109
Rate of Return on Plan Assets	7.46%	7.509
Salary Growth Rate	5.00%	3.009





## Notes to the Consolidated Financial Statements for the Year Ended 31st March, 2023

(II) The actuarial valuation of the present value of the defined benefit obligation in respect of Compensated Absence Liabilities has been carried out as at 31st March, 2023. The following tables set out the amounts recognized in the financial statements as at 31st March, 2023 for the defined benefit plan.

Par	ticulars	For the year ended	For the year ended
		31st March, 2023	31st March, 2022
Ι.			
(s	Liability recognized in Balance Sheet		
	Change in Benefit Obligation	404.00	433.00
	Opening balance of present value of obligations	104.92	123.02
	Service Cost	13.40	7.71
	Interest Cost	7.45	7.77
	Actuarial (Gain) on Obligations	1.18	(11.00)
	Benefits Paid	(16.14)	(22.57)
	Closing balance of present value of obligations	110.80	104.91
	  Less : Fair Value of Plan Assets		
	Opening Balance of Plan Assets	16.58	37.00
1	Expected Return on Plan Assets	1.16	0.67
	Employer's Contribution	2.90	5.00
	Return on plan assets, excluding amount recognised in net interest expenses		0.12
	Adjustment to the Opening Value of Plan Assets	-	(26.21)
	Closing Balance of Plan Assets	20.64	16.58
	Net Liability	90.16	88.33
ы	Expense during the year		
- '	Service Cost	13.40	7.71
	Interest Cost	7.45	7.10
	Expected Return on Plan Assets	(1.16)	-
	Actuarial (Gain) / Loss on Obligations	1.18	(11.00)
	Return on plan assets, excluding amount recognised in net interest expenses	-	(0.12)
	Total	20.87	3.68
دے	Principal Actuarial Assumptions		
l c)	Rate of Discounting	7.46%	7.10%
	Rate of Return on Plan Assets	7.46%	7.10% 7.50%
	Salary Growth Rate	5.00%	7.50% 3.00%
	Salary Growth Rate	3.00%	3,00%





## Notes to the Consolidated Financial Statements for the Year Ended 31st March, 2023

#### (III) Sensitivity Analysis:

Significant actuarial assumptions for the determination of the defined benefit obligation are discount rate, expected salary increase and mortality. The sensitivity analysis below have been determined based on reasonably possible changes of the assumptions occurring at the end of the reporting period, while holding all other assumptions constant. The result of sensitivity analysis is given below:

Particulars	For the year ended	For the year ended
	31st March, 2023	31st March, 2022
Defined Benefit Obligation (Base)	286.90	275.65

Decrease 298.16	Increase 276.49		arch, 2022 Increase 262.45
298.16			
	276.49	290.43	262.45
	I		
3.9%	-3.6%	5.4%	-4.8%
272.80	293.02	261.83	290.90
-4.9%	2.1%	-5.0%	5.5%
283.87	293.02	267.92	281.80
-1.1%	2.1%	-2.8%	2.2%
	-4.9% 283.87	-4.9% 2.1% 283.87 293.02	-4.9% 2.1% -5.0% 283.87 293.02 267.92

Please note that the sensitivity analysis presented above may not be representative of the actual change in the defined benefit obligation as it is unlikely that the change in assumptions would occur in isolation of one another as some of the assumptions may be correlated.





## Notes to the Consolidated Financial Statements for the Year Ended 31st March, 2023

42 Assets taken on operating lease:

(축 in lakh)

Particulars	As at 31st March,	As at 31st
	2023	March, 2022
Not later than one year Later than one year but not later than five years	90.55 267.23	66.25
Total	357.78	66.25

#### 43 Segment Disclosures

### (a) Segment information for primary segment reporting (by business segments):

Based on guiding principles given in the Indian Accounting standard on 'Operating Segments' (IndAS-108), the primary segment of the Company is business segment, which comprises of pharmaceutical products/ pharma related services. As the Company operates in a single primary business segment, no segmental information thereof is given.

### (b) Segment information for secondary segment reporting (by geographical segments)

The Board of Directors evaluates the Group's performance and allocates resources based on an analysis of various performance indicators by reportable segments.

Particulars	As at 31st March,	As at 31st
	2023	March, 2022
Revenue by Geography		
India	4,173.00	13,004.48
Rest of world	4,660.90	5,354.11
Total	8,833.90	18,358.59





## Notes to the Consolidated Financial Statements for the Year Ended 31st March, 2023

44 Disclosure of related parties/ related party transactions pursuant to Ind AS 24 "Related Party Disclosures":

(a) List of related parties over which control exist and status of transactions entered during the year:

(d)	List of related parties over which control exist and status of transactions entered during the year	
Sr.	Name of the Related Party	Relationship
No.		
1	Ipca Laboratories Limited Resonance Specialities Limited Makers Laboratories Limited Trophic Wellness Private Limited	Entity Exercising Significant Influence
	Mr. Kunal Gandhi - Managing Director & Chief Executive Officer Mr. Yogesh Shah - Executive Director & Chief Financial Officer Mr. Kishore P. Shah - Company Secratory & Compaliance officer (w.e.f. 9th November 2022) Mrs. Dhara P. Shah - Independent Director Mr. Sandeep. P. Parikh - Independent Director Mr. Babu Lal Jain - Chalman & Independent Director Mr. Prashant Godha - Non Executive Director Mr. Shashil Mendonsa - Non Executive Director Mr. Vinod, S. Shanbhag - Independent Director (upto 1st August 2022) Mr. Piyush G. Hindía - Company Secretary (upto 8th November 2022)	Keγ Management Personnel (KMP)
- 32	Mrs. Nehal N. Gandhl - Non - Executive Director (up to 8th August 2022) Mrs. Alisha K. Gandhī	Relative of KMP
4	Enal Trading & Investment Private Limited Lyka Generics Limited Hiralaxmi Business Finance Private Limited	Entities owned by / over which KMP is able to exercise significant Influence





## Notes to the Consolidated Financial Statements for the Year Ended 31st March, 2023

(b)	Disclosure of related party transactions: (₹ in lakh)					
Sr. No.	Description	Entity Exercising Significant Influence	кмр	Relative of KMP	Dwnad by	Total
1	Sales of Goods	1,530.61 (673.08)	-	-	-	1,530.61 (673.08)
2	Purchases of Goods / Machinery	34.80 -	- -	-	.48.49 (607.20)	83.29 (607.20)
3	Purchases of Service	0.07 (0.18)	-	-	18.00 (4.50)	18.07 (4.68)
4	Rent Expenses	- -	9.00	9.00	31.50 (23.25)	49.50 (23.25)
5	Remuneration (Payments / Provisions) to	- -	194.03 (154.40)	30.93 (29.47)	-	224.97 (183.87)
6	Consultancy Fee	- -	6.67 (6.75)	-	-	6;67 (6.75)
7	Directors Sitting Fees	-	12.50 (6.60)	- (0.90)	-	12.50 (7.50)
8	Interest Expenses	948.15 (175.74)	2.45 (6.29)	57.48 (80.11)	45.27 (43.37)	1,053.35 (305.51)
9	Loan Received	9,800.00 (6,600.00)	10.00 (23.12)	- (124.14)	203.00 (765.54)	10,013.00 (7,512.80)
10	Loan Repaid	10,500.00 (100.00)	50.00 (100.00)	300.00 (50.00)	198.00 (355.00)	11,048.00 (605.00)
11	Loan Given	-		-	(1.59)	- (1.59)
12	Issue of Equity Shares	200.00	<u>.</u> -	-	-	200.00
13	Issue of Security Premium	2,590.00		-	- -	2,590.00 -
14	Issue of Share Warrant	1,743.75 -	- -	-	-	1, <b>7</b> 43.75

() indicate previous year figures





(c)						(₹ in lakh)
Sr. No.	Description	Entity Exercising Significant Influence	КМР	Relative of KMP	I Dwned hy	Total
1	Security Deposit given		251.25 (251.25)	251.25 (251.25)	-	502.50 (502.50)
2	Loan Given	- -	-	-	(1.59)	- (1.59)
3	Loan Taken	5,800.00 (6,500.00)	_ (40.00)	375.00 (675.00 <u>)</u>	\$00.00 (495.00)	6,675.00 (7,710.00)
4	Sundry Debtors	50.75 (196.93)	-	-	-	50.75 (196.93)
5	Sundry Creditors	(0.63)	0.23 (0.53)	-	4.12 (39.90)	4.35 (41.06)
6	Other Payable (Interest)	217.15	(0.37)	7.33 (6.19)	3.66 (4.83)	228.13 (11.39)
7	Other Payable (Remuneration)	-	9.94	-	-	9.94

() indicate previous year figures

Note: Related party information is as identified by the Group Companies and relied upon by the Auditors.





## Notes to the Consolidated Financial Statements for the Year Ended 31st March, 2023

	arningsper Share (EPS) : articulars	As at 31st March, 2023	As at 31st March, 2022
V F	djusted (Loss)/Profit for the year (₹ in lakh) (A) Velghted Average number of Equity Shares (B) ace Value per Equity Share (₹) (C) asic and Diluted Earnings per Share (₹) (D = A/B)	(1,332.04) 2,87,83,151 10.00 (4.63)	2,86,90,000 10.00

#### 46 Taxation:

#### Deferred Tax:

Reconciliation of tax expenses and accounting profit multiplied by India's domestic tax rate for the year ended 31st March 2023 and 31st March 2022.

Particulars	As at 31st March, 2023	As at 31st March, 2022
Accounting profit before tax (after exceptional items)	(1,317.12)	5,924.70
At India's statutory income tax rate of 25.168% (P.Y. 25.168%)	(331.49)	1,491.13
Deferred Tax impact on:		
On Account of Property, Plant and Equipment	(214.09)	(936.82)
On Account of Section 43B Disallowances	214.96	(1,139.32)
On Account of IndAS Adjustments	(2.74)	(4.23)
Less: Deferred Tax Assets not recognised in current year	(331.49)	1,491.13
Income tax expenses reported in the Statement of Profit and loss	(1.87)	(2,080.37)

## 47 Disclosures on Financials Instruments

## (a) Financial Instruments by category

The following table presents the carrying amounts of each category of financial assets and liabilities as at 31st March, 2023.

(독 in lakh)

Particulars	Measured at	Measured at	6-4/6-40-46-4	
	FVTOCI	FVTPL	Cost / Amotrised Cost	Total Carring Amount
Financial Assets				
Investment	3,98	0.85	-	4.83
Other Financial Assets	-	-	1,885.53	1,885.53
Trade Receivables	-	-	2,012.57	2,012.57
Loans	-	-	8.18	8.18
Total	3.98	0.85	3,906.28	3,911.11
Financial Liabilities				
Other Financial Liabilities	- 1	-	1,244.40	1,244.40
Borrowings	-	-	7,170.48	7,170.48
Trade Payable	-	-	940.56	940.56
Total	-	-	9,355.44	9,355.44





## Notes to the Consolidated Financial Statements for the Year Ended 31st March, 2023

The following table presents the carrying amounts of each category of financial assets and liabilities as at 31st March, 2022

(₹ in lakh)

Particulars	Measured at	Measured at	Cost / Amotrised Cost	Total Cassing Amount
	FVTQCI	FVTPL	Cost / Amothsed Cost	Total Carring Amount
Financial Assets				
Investment	0.88	0.81		1.69
Other Financial Assets	-	-	1,676.45	1,676.45
Trade Receivables	-	-	1,845.27	1,845.27
Loans	-	-	4.45	4.45
Total	0.88	0.81	3,526.17	3,527.86
Financial Liabilities				
Other Financial Liabilities	-	-	1,463.86	1,463.86
Borrowings		-	12,960,47	12,960.47
Trade Payable	-	-	1,199.53	1,199.53
Total	-		15,623.85	15,623.85

#### (b) Fair value hierarchy

All assets and liabilities for which fair value is measured or disclosed in the financial statements are categorised within the fair value hierarchy, described as follows:

Level 1 - Quoted (unadjusted) market prices in active markets for identical assets or liabilities.

Level 2 - Valuation techniques for which the lowest level input that is significant to the fair value measurement is directly or indirectly observable.

Level 3 - Valuation techniques for which the lowest level input that is significant to the fair value measurement is unobservable.

The following table provides the fair value measurement hierarchy of the Company's financials assets and liabilities that are measured at fair value or where fair value disclosure is required:

(₹ in lakh)

				(Till lakil)		
Particulars		As at 31st March	1, 2023	Total		
	F	Fair Value Measurement Using				
	Quoted Price in	Significant	Significant unobservable			
	active markets	observable input	Inputs			
	Level 1	Level 2	Level 3			
Assets measured at fair value						
Quoted equity instruments  FVTPL financial investments	3.98	-		3.98		
Unquoted equity instruments		0.01	-	0.01		
Mutual Funds	-	0.84	-	0.84		
Total	3.98	0.85		4.83		

				(₹ in lakh)
Particulars		Total		
	F	air Value Measurem	nent Using	
	Quoted Price in active markets		Significant unobservable Inputs	
	Level 1	Level 2	Level 3	
Assets measured at fair value FVTOCI financial investments				
Quoted equity instruments FVTPL financial investments	0.88	-	,	0.88
Unquoted equity Instruments		0.01	-	0.01
Mutual Funds	_	0.80	•	0.80
Total	0.88	0.81		1.69



#### Notes to the Consolidated Financial Statements for the Year Ended 31st March, 2023

#### (c) Valuation technique to determine fair value

The following methods and assumptions were used to estimate the fair values of financial instruments;

The management assesses that fair value of cash and cash equivalents, trade receivables, trade payables, bank overdrafts and

- other current financial assets and liabilities approximate their carrying amounts largely due to the short-term maturities of these instruments.
  - The fair values of the equity investment which are quoted, are derived from quoted market prices in active markets. The investments measured at fair value and falling under fair value hierarchy Level 3 are valued on the basis of valuation reports
- (ii) provided by external valuers with the exception of certain investments, where cost has been considered as an appropriate estimate of fair value because of a wide range of possible fair value measurements and cost represents the best estimate of fair values within that range. The carrying value of those investments are individually immaterial.

#### (d) Financial risk management objectives

The Company is exposed to market risk (including currency risk, Interest rate risk and other price risk), credit risk and Ilquidity risk. The Company's risk management strategies focus on the un-predictability of these elements and seek to minimise the potential adverse effects on its financial performance. The Company's senior management which is supported by a Treasury Management Group ('TMG') manages these risks with a six monthly rolling basis due to which a natural hedge exist. TMG advises on financial risks and the appropriate financial risk governance framework for the Company and provides assurance to the Company's senior management that the Company's financial risk activities are governed by appropriate policies and procedures and that financial risks are identified, measured and managed in accordance with the Company's policies and risk objectives.

All hedging activities are carried out by specialist teams that have the appropriate skills, experience and supervision. The Company's policy is not to trade in derivatives for speculative purposes.

#### Market Risk

Market risk is the risk that the fair value of future cash flows of a financial instrument will fluctuate because of changes in market prices. Market prices comprises of risks relating to interest rate risk and other price risks such as equity price risk and commodity price risk. Financial instruments affected by market risks mainly include borrowings, deposits and investments.

#### Foreign currency risk management

Foreign exchange risk arises on future commercial transactions and on all recognised monetary assets and liabilities, which are denominated in a currency other than the functional currency of the Company. The Company's management has set policy wherein exposure is identified, benchmark is set and monitored closely, and accordingly suitable hedges are undertaken. Policy also includes mandatory initial hedging requirements for exposure above a threshold.

The Company's foreign currency exposure arises mainly from foreign exchange imports, exports and other income/expenses in foreign currency, primarily with respect to USD.

As at the end of the reporting period, the carrying amounts of the company's foreign currency denominated monetary assets and liabilities in respect of the primary foreign currency i.e. USD and derivative to hedge the exposure, are as follows:

Particulars of unhedged foreign currency exposure and Derivatives (Outstanding) as at Balance Sheet date:

Particulars	Currency	As at 31st March, 2023	As at 31st March, 2022
Trade Recelvable	USD	1 220 262 54	CC4 224 AF
,,,,,,,,,,,,,,,,,,,,,,,,,,,,,,,,,,,,,,,		1,328,362.51	664,334.05
Trade Recelvable - Advance	USD	(35,810.04)	(122,632.88)
Trade Payable	l usb	(46,761.00)	(71,986.80)
Net Exposure (\$)	USD	1,245,791.47	469,714.37
Trade Receivable	EURO'€	_	10.090.41
Trade Receivable - Advance	EURO€	(2,771.28)	(12,915.33)
Net Exposure (€)	EURO €	(2,771.28)	(2,824.92)
Trade Payable	JPY ¥	(1,029,761.00)	(1,023,000.00)
Net Exposure (¥)	JPY ¥	(1,029,761.00)	(1,023,000.00)

The company's exposure to foreign currency changes for all other currencies is not material.

## Foreign currency sensitivity analysis

The following table demonstrate the sensitivity to a reasonable possible change in USD exchange rate, with all other variables held constant.

(₹ in lakh)

		VIII (distri)
Particulars	As at 31st March, 2023	As at 31st March, 2022
Impact on profit before tax INR / USD - Increase by 5% INR / USD - Decrease by 5%	2.01 (2.01)	2.65 (2.65)

#### Interest rate risk management

Interest rate risk is the risk that the fair value or future cash flows of a financial instrument will fluctuate because of changes in market Interest rates. The Company exposure to the risk of changes in market interest rates relates primarily to the Company's debt obligations and investments in debt Instruments including debt mutual fund.

#### Interest rate sensitivity

The below table demonstrate the sensitivity of the company's profit before tax to a reasonable possible change in interest rate with all other variables being constant.

(₹ In lakhi

Particulars	Increase / Decrease	Change in interest rate	For the year ended 31st March, 2023	As at 31st March, 2022
Interest expense	Increase Decrease	100 basis point 100 basis point	10.53 (10.53)	· ·

#### (e) Credit risk

Credit risk is the risk that counterparty will not meet its obligations under a financial instrument or customer contract, leading to a financial loss. The Company is exposed to credit risk from its operating activities (primarily trade receivables) and from its financing activities, including deposits with banks and other financial instruments.

#### Trade Receiveble

Customer credit risk is managed by SCM team subject to the company's established policy, procedures and control relating to customer credit risk management. Outstanding customer receivables are regularly monitored and followed up. Financial instruments and cash deposits

Credit risk from balances with banks is managed by the Company's treasury department in accordance with the Company's policy. Investments of surplus funds are made only with approved counterparties and within credit limits assigned to each counterparty. The limits are set to minimise the concentration of risks and therefore mitigate financial loss through counterparty's potential fallure to make payments.

#### Liquidity risk

Liquidity risk is defined as the risk that the Company will not be able to settle or meet its obligations on time or at reasonable price. The Company's objective is to at all times maintain optimum levels of liquidity to meet its cash and liquidity requirements. The Company closely monitors its liquidity position and deploys a robust cash management system. It maintains adequate source of financing through the use of bank deposits and cash credit facilities. Processes and policies related to such risks are overseen by senior management. Management monitors the Company's liquidity position through rolling forecasts on the basis of expected cash flows. The Company assessed the concentration of risk with respect to its debt and concluded it to be low.

The table below summarises the maturity profile of the company's financial liabilities based on contractual undiscounted payments.

(₹in lakh)

Particulars	Year	Less than 1 Year	More than 1 Year	Total
Financial Liabilities				
Trade Payable	31st March 2023	837.19	103.37	940.56
	31st March 2022	909.89	289.64	1,199.53
Borrowings	31st March 2023	791.63	6,378.85	7,170.48
	31st March 2022	6,711.86	6,248.60	12,960.47
Other Financial Liabilities	31st March 2023	1,150.71	9:3.69	1,244.40
	31st March 2022	1,205.61	258.25	1,463.86





## Notes to the Consolidated Financial Statements for the Year Ended 31st March, 2023

#### (f) Excessive risk concentration

Concentrations arise when a number of counter parties are engaged in similar business activities, or activities in the same geographical region, or have economic features that would cause their ability to meet contractual obligations to be similarly affected by changes in economic, political or other conditions. Concentrations indicate the relative sensitivity of the Company's performance to developments affecting a particular industry. Company believes that there is no such excessive risk concentration.

#### 48 Capital Management

The Company's objective when managing capital is to ensure the going concern operation and to maintain an efficient capital structure to reduce the cost of capital, support the corporate strategy and meet shareholders expectations. The policy of the company is to borrow through banks supported by committed borrowing facility to meet anticipated funding requirements. The capital structure is governed by policies approved by the Board of Directors.

The following table summarises the capital of the Company,

49 Payments to Auditors :	(₹in lakh)

Sr. No.	Particulars	For the year ended 31st	As at 31st March, 2022	
		March, 2023	As at 515t Warch, 2022	
(i)	Audit Fees	20.75	21.60	
(11)	GST Compliance Fees	2.75	-	
(ii)	Tax Audit Fees	5.50	6.25	
(iii)	For other services (certification work etc.)	3.20	-	
(iv)	Due Dilligenec Fees	3.00		
' '				
	Total	35.20	27.85	

#### 50 Other Statutory Information

- (i) The Group do not have any Benami property, where any proceeding has been initiated or pending against the Group for holding any Benami property.
- (ii) The Group do not have any transactions with companies struck off.
- (Iii) The Holding Copmany has created various charges in favour of 8anks, Financial Institutions and Others for securing ioan to the Group. The Group is in process of satisfaction of Charges and filing with the Registrar of Companies, Ahamadabad in respect of which dues are settled.
- (iv) The Group have not traded or invested in Crypto currency or Virtual Currency during the financial year.
- (v) The Group have not advanced or loaned or Invested funds to any other person(s) or entity(les), including foreign entities (Intermediaries) with the understanding that the Intermediary shall:
  - (a) directly or indirectly lend or invest in other persons or entitles identified in any manner whatsoever by or on behalf of the Group (Ultimate Beneficiarles) or
  - (b) provide any guarantee, security or the like to or on behalf of the Ultimate Beneficiaries.
- (vI) The Group have not received any fund from any person(s) or entity(les), including foreign entities (Funding Party) with the understanding (whether recorded in writing or otherwise) that the Group shall:
  - (a) directly or indirectly lend or invest in other persons or entities identified in any manner whatsoever by or on behalf of the Funding Party (Ultimate Beneficiaries) or
  - (b) provide any guarantee, security or the like on behalf of the Ultimate Beneficiaries,
- (vii) The Group have no such transaction which is not recorded in the books of accounts that has been surrendered or disclosed as income during the year in the tax assessments under the income Tax Act, 1961 (such as, search or survey or any other relevant provisions of the income Tax Act, 1961).
- (vill) The Group has complied with the number of layers prescribed under clause (87) of section 2 of the Act read with the Companies (Restriction on number of Layers) Rules, 2017.
- (ix) The Group has not been declared as a Wilful Defaulter by any bank or financial institution or government or any government authority.



### Notes to the Consolidated Financial Statements for the Year Ended 31st March, 2023

- 51 The Company has made an assessment of the impact of the continuing COVID-19 pandemic on its current and future operations, iliquidity position and cash flow giving due consideration to the internal and external factors. The Company is continuously monitoring the situation and does not foresee any significant impact on its operations and the financials position as at March 31, 2023.
- 52 The Company has regrouped / reclassified the previous years figures in order to confirm to the figures of the current year.

In terms of our report of even date,

For D. Kothary & Co. Chartered Accountants

Firm Registration No. 105335W

Mehul M. Patel Partner

Membership No. 132650

Place : Mumbal Date : 23rd May, 2023 For and or/behalf of the Board of Directors of Lyka Aba Limited

kumat Gandhi Prash

Managing Director DIN: 01516156

Yogesh Shah Executive Director & CFO

DIN: 06396150

Director DIN : 00012759

Company Secretary & Compliance Officer





#### INDEPENDENT AUDITOR'S REPORT

To the Members of Lyka Exports Limited

Report on the Financial Statements

#### Opinion

We have audited the accompanying financial statements of Lyka Exports Limited ("the Company"), which comprise the Balance Sheet as at 31st March, 2023, the Statement of Profit and Loss (including Other Comprehensive Income), the Cash Flow Statement, the Statement of Changes in Equity for the year then ended, and notes to the financial statements, including a summary of significant accounting policies and other explanatory information.

In our opinion and to the best of our information and according to the explanations given to us, the aforesaid standalone financial statements give the information required by the Companies Act, 2013 in the manner so required and give a true and fair view in conformity with the accounting principles generally accepted in India, of the state of affairs of the Company as at 31st March, 2023, and its loss, total comprehensive income, its cash flows and changes in equity for the year ended on that date.

### Basis of Opinion

We conducted our audit in accordance with the Standards on Auditing (SAs) specified under section 143(10) of the Companies Act, 2013. Our responsibilities under those Standards are further described in the Auditor's Responsibilities for the Audit of the Financial Statements section of our report. We are independent of the Company in accordance with the Code of Ethics issued by the Institute of Chartered Accountants of India together with the ethical requirements that are relevant to our audit of the financial statements under the provisions of the Companies Act, 2013 and the Rules thereunder, and we have fulfilled our other ethical responsibilities in accordance with these requirements and the Code of Ethics. We believe that the audit evidence we have obtained is sufficient and appropriate to provide a basis for our opinion.

#### Key Audit Matters

Key audit matters are those matters that, in our professional judgment, were of most significance in our audit of the financial statements of the current period. These matters were addressed in the context of our audit of the financial statements as a whole, and in forming our opinion thereon, and we do not provide a separate opinion on these matters. There are no key audit matters to be disclosed.

## Information Other than the Financial Statements and Auditor's Report Thereon

The Company's Board of Directors is responsible for the other information. The other information comprises the information included in the Annual report, but does not include the standalone Ind AS financial statements and our auditor's report thereon.

Our opinion on the standalone Ind AS financial statements does not cover the other information and we do not express any form of assurance conclusion thereon.

In connection with our audit of the standalone Ind AS financial statements, our responsibility is to read the other information and, in doing so, consider whether such other information is materially inconsistent with the financial statements or our knowledge obtained in the audit or otherwise appears to be materially misstated. If, based on the work we have performed, we conclude that there is a material misstatement of this other information, we are required to report that fact. We have nothing to report in this regard.



Responsibilities of Management and Those Charged with Governance for the Standalone Financial Statements

The Company's Board of Directors is responsible for the matters stated in Section 134(5) of the Companies Act, 2013 ("the Act") with respect to the preparation of these standalone financial statements that give a true and fair view of the financial position, financial performance including other comprehensive income, cash flows and changes in equity of the Company in accordance with the accounting principles generally accepted in India, including the Indian Accounting Standards (Ind AS) specified under Section 133 of the Act read with the Companies (Indian Accounting Standard) Rules, 2015, as amended. This responsibility also includes maintenance of adequate accounting records in accordance with the provisions of the Act for safeguarding of the assets of the Company and for preventing and detecting frauds and other irregularities; selection and application of appropriate accounting policies; making judgments and estimates that are reasonable and prudent; and design, implementation and maintenance of adequate internal financial controls, that were operating effectively for ensuring the accuracy and completeness of the accounting records, relevant to the preparation and presentation of the financial statements that give a true and fair view and are free from material misstatement, whether due to fraud or error.

In preparing the financial statements, the Board of Directors is responsible for assessing the Company's ability to continue as a going concern, disclosing, as applicable, matters related to going concern and using the going concern basis of accounting unless the Board of Directors either intends to liquidate the Company or to cease operations, or has no realistic alternative but to do so.

Those Board of Directors are also responsible for overseeing the Company's financial reporting process.

## Auditor's Responsibilities for the Audit of the Financial Statements

Our objectives are to obtain reasonable assurance about whether the financial statements as a whole are free from material misstatement, whether due to fraud or error, and to issue an auditor's report that includes our opinion. Reasonable assurance is a high level of assurance, but is not a guarantee that an audit conducted in accordance with SAs will always detect a material misstatement when it exists. Misstatements can arise from fraud or error and are considered material if, individually or in the aggregate, they could reasonably be expected to influence the economic decisions of users taken on the basis of these financial statements.

As part of an audit in accordance with SAs, we exercise professional judgment and maintain professional skepticism throughout the audit. We also:

- Identify and assess the risks of material misstatement of the financial statements, whether due to
  fraud or error, design and perform audit procedures responsive to those risks, and obtain audit
  evidence that is sufficient and appropriate to provide a basis for our opinion. The risk of not
  detecting a material misstatement resulting from fraud is higher than for one resulting from error,
  as fraud may involve collusion, forgery, intentional omissions, misrepresentations, or the override
  of internal control.
- Obtain an understanding of internal control relevant to the audit in order to design audit procedures that are appropriate in the circumstances. Under section 143(3)(i) of the Companies Act, 2013, we are also responsible for expressing our opinion on whether the company has adequate internal financial controls system in place and the operating effectiveness of such controls.
- Evaluate the appropriateness of accounting policies used and the reasonableness of accounting estimates and related disclosures made by management.
- Conclude on the appropriateness of management's use of the going concern basis of accounting
  and, based on the audit evidence obtained, whether a material uncertainty exists related to events
  or conditions that may cast significant doubt on the Company's ability to continue as a going
  concern. If we conclude that a material uncertainty exists, we are required to draw attention in our
  auditor's report to the related disclosures in the financial statements or, if such disclosures are



inadequate, to modify our opinion. Our conclusions are based on the audit evidence obtained up to the date of our auditor's report. However, future events or conditions may cause the Company to cease to continue as a going concern.

Evaluate the overall presentation, structure and content of the financial statements, including the
disclosures, and whether the financial statements represent the underlying transactions and
events in a manner that achieves fair presentation.

We communicate with those charged with governance regarding, among other matters, the planned scope and timing of the audit and significant audit findings, including any significant deficiencies in internal control that we identify during our audit.

We also provide those charged with governance with a statement that we have complied with relevant ethical requirements regarding independence, and to communicate with them all relationships and other matters that may reasonably be thought to bear on our independence, and where applicable, related safeguards.

## Report on Other Legal and Regulatory Requirements

- As required by the Companies (Auditor's Report) Order, 2020 ("the Order"), issued by the Central Government of India in terms of sub-section (11) of Section 143 of the Act, we give in the "Annexure A", a statement on the matters specified in paragraphs 3 and 4 of the Order.
- 2. As required by Section 143 (3) of the Act, we report that:
- (a) We have sought and obtained all the information and explanations which to the best of our knowledge and belief were necessary for the purposes of our audit.
- (b) In our opinion, proper books of account as required by law have been kept by the Company so far as it appears from our examination of those books and proper returns adequate for the purposes of our audit have been received from the branch not visited by us.
- (c) The reports on the accounts of the branch offices of the Company audited under Section 143(8) of the Act by branch auditor have been sent to us and have been properly dealt with by us in preparing this report.
- (d) The Balance Sheet, the Statement of Profit and Loss including Other Comprehensive Income, the Cash Flow Statement and Statement of Changes in Equity dealt with by this report are in agreement with the books of account and with the returns received from the branch not visited by us.
- (e) In our opinion, the aforesaid standalone financial statements comply with the Indian Accounting Standards specified under Section 133 of the Act, read with Rule 7 of the Companies (Accounts) Rules, 2014.
- (f) On the basis of the written representations received from the directors as on 31st March, 2023 taken on record by the Board of Directors, none of the directors are disqualified as on 31st March, 2023 from being appointed as a director in terms of Section 164 (2) of the Act.
- (g) With respect to the adequacy of the internal financial controls over financial reporting of the Company and the operating effectiveness of such controls, refer to our separate report in "Annexure B"; and
- (h) In our opinion, the managerial remuneration for the year ended 31st March, 2023 has been paid/ provided by the Company to its directors in accordance with the provisions of section 197 read with Schedule V to the Act.



## D. KOTHARY & CO.

## Chartered Accountants

- (i) With respect to the other matters to be included in the Auditor's Report in accordance with Rule 11 of the Companies (Audit and Auditors) Rules, 2014, in our opinion and to the best of our information and according to the explanations given to us:
  - The Company has disclosed the pending litigations which has impact on its financial position in its financial statements - Refer Note 32 to the standalone financial statements.
  - The Company has made provisions, as required under the applicable Law or accounting standards, for material foreseeable losses, if any on long-term contracts including derivative contracts for which there were any material foreseeable losses.
  - iii. There has been no delay in transferring of amounts required to be transferred to the Investor Education and Protection Fund by the Company during the year ended 31st March, 2023.
  - iv. (a) The management has represented that, to the best of its knowledge and belief, as disclosed in Note 38(v) to the standalone financial statements, no funds have been advanced or loaned or invested (either from borrowed funds or share premium or any other sources or kind of funds) by the Company to or in any other person or entity, including foreign entities ("Intermediaries"), with the understanding, whether recorded in writing or otherwise, that the Intermediary shall, whether, directly or indirectly lend or invest in other persons or entities identified in any manner whatsoever by or on behalf of the Company ("Ultimate Beneficiaries") or provide any guarantee, security or the like on behalf of the Ultimate Beneficiaries;
    - (b) The management has represented that, to the best of its knowledge and belief, as disclosed in Note 38(vi) to the Standalone financial statements, no funds have been received by the Company from any person or entity, including foreign entity ("Funding Parties"), with the understanding, whether recorded in writing or otherwise, that the Company shall, whether, directly or indirectly, lend or invest in other persons or entities identified in any manner whatsoever by or on behalf of the Funding Party ("Ultimate Beneficiaries") or provide any guarantee, security or the like on behalf of the Ultimate Beneficiaries;
    - (c) Based on such audit procedures that have been considered reasonable and appropriate in the circumstances, nothing has come to our notice that has caused us to believe that the representations under sub-clause (a) and (b) contain any material misstatement.

v. The dividend has not been declared or paid during the year by the Company.

For D. Kothary & Co Chartered Accountants Firm Regn No. 105335W

Mehu N. Patel (Partner)

Membership No. 132650

UDIN: 23132650BGPYBB1956

Place: Mumbai Date: 18th May, 2023



## Annexure A to Independent Auditors' Report

(Referred to in Paragraph 1 under the heading of "Report on Other Legal and Regulatory Requirements" of our report of even date)

- In respect of its property, plant & equipment:
- (A) The Company has maintained proper records showing full particulars including quantitative details and situation of property, plant & equipment on the basis of available information;
  - (B) The company has maintained proper records showing full particulars of intangible assets;
- As explained to us, all the property, plant & equipment have been physically verified by the management in a phased periodical manner, which in our opinion is reasonable, having regard to the size of the Company and nature of its assets. No material discrepancies were noticed on such physical verification;
- According to the information and explanations given to us, the title deeds of immovable properties including leasehold land, as disclosed in Note 3 on property, plant and equipment to the Financial Statements, are held in the name of the Company;
- According to the information and explanations given to us the Company has not revalued its property, plant and equipment (including right-of-use assets) or intangible assets during the year;
- e) There are no proceedings initiated and are pending against the company for holding any benami property under the Benami Transactions (Prohibition) Act, 1988 (45 of 1988) and rules made thereunder;
- a) The Company does not have any inventory and hence reporting under clause 3(ii)(a) of the Order is not applicable.
  - b) The Company has not been sanctioned working capital limits in excess of ₹. 5 crore, in aggregate, at any points of time during the year, from banks or financial institutions on the basis of security of current assets and hence reporting under clause 3(ii)(b) of the Order is not applicable.
- iii. In respect of loans and advances, guarantee or security provided:
  - a) In our opinion and according to the information and explanations given to us, the company has
    provided loans or provided advances in the nature of loans, or stood guarantee, or provided security
    to any other entity
    - (A) The aggregate amount during the year is ₹. 490 lakhs, and balance outstanding at the balance sheet date with respect to such loans or advances and guarantees or security is Nil.
  - b) The investments made, guarantees provided, security given and the terms and conditions of the grant of all loans and advances in the nature of loans and guarantees provided during the year are not prejudicial to the company's interest
  - c) In respect of loans granted or advances in the nature of loans provided by the Company, the schedule of repayment of principal and payment of interest has been stipulated and the repayments of principal amounts and receipts of interest are regular as per stipulation.
  - d) According to information and explanations given to us and based on the audit procedures performed, in respect of loans granted and advances in the nature of loans provided by the Company, there is no overdue amount remaining outstanding as at the balance sheet date.



- e) No loan or advance in the nature of loan granted which has fallen due during the year, has been renewed or extended or fresh loans granted to settle the overdues of existing loans given to the same parties.
- f) According to information and explanations given to us and based on the audit procedures performed, the Company has not granted any loans or advances in the nature of loans either repayable on demand or without specifying any terms or period of repayment during the year. Hence, reporting under clause (iii)(f) is not applicable.
- iv. In our opinion and according to the information and explanations given to us, the Company has complied with the provisions of section 185 and 186 of the Act, with respect to the loans granted, investments made and guarantees and securities provided.
- v. According to the information and explanations given to us, the Company has neither accepted any deposits from the public nor accepted any amounts which are deemed to be deposits within the meaning of sections 73 to 76 of the Companies Act and the rules made thereunder, to the extent applicable. Accordingly, the requirement to report on clause 3(v) of the Order is not applicable to the Company.
- vi. The maintenance of cost records has not been specified by the Central Government under section 148(1) of the Companies Act, 2013 for the business activities carried out by the company and hence clause (vi) of paragraph 3 of the Order is not applicable to the Company.
- vii. In respect of statutory dues:
  - a) Undisputed statutory dues, including Goods and Service tax, Provident Fund, Employees' State Insurance, Income-tax, Sales Tax, Service Tax, duty of Custom, duty of Excise, Value Added Tax, cess and other material statutory dues applicable to the Company have been regularly deposited by it with the appropriate authorities in all cases during the year.
    - There were no undisputed amounts payable in respect of Goods and Service tax, Provident Fund, Employees' State Insurance, Income-tax, Sales Tax, Service Tax, duty of Custom, duty of Excise, Value Added Tax, cess and other material statutory dues in arrears as at 31st March, 2023 for a period of more than six months from the date they became payable.
  - There are no statutory dues pending to be deposited on account of disputes pending with various forums.
- viii. There are no transactions which are not recorded in the books of account have been surrendered or disclosed as income during the year in the tax assessments under the Income Tax Act, 1961 (43 of 1961).
  - ix.
    - a) Based on our audit procedures and as per the information and explanations given by management, the Company has not defaulted in repayment of dues to any lender.
    - The Company has not declared wilful defaulter by any bank or financial institution or government or any government authority.
    - c) The Company has not taken any term loan during the year and there are no unutilised term loans at the beginning of the year and hence, reporting under clause (ix)(c) of the Order is not applicable.
    - d) On an overall examination of the financial statements of the Company, funds raised on short-term basis have, prima facie, not been used during the year for long term purposes by the Company.



## D. KOTHARY & CO.

## **Chartered Accountants**

- e) The company does not have any subsidiaries hence reporting under clause (ix) (e) & (f) are not applicable.
- a) The Company did not raise any money by way of initial public offer or further public offer (including debt instruments) and term loans during the year. Accordingly, paragraph 3(x) of the Order is not applicable.
  - b) The Company has not made any preferential allotment or private placement of shares or convertible debentures (fully, partially or optionally convertible) during the year.
- xi.
   a) To the best of our knowledge, no material fraud by the Company or on the Company by its officers or employees has been noticed or reported during the course of our audit.
  - b) To the best of our knowledge, no report under Sub-section (12) of Section 143 of the Companies Act has been filed in Form ADT-4 as prescribed under rule 13 of Companies (Audit and Auditors) Rules, 2014 with the Central Government, during the year and up to the date of this report.
  - c) As represented to us by the Management, there were no whistle blower complaints received by the Company during the year and up to the date of this report.
- xii. The Company is not a nidhi company. Accordingly, paragraph 3(xii) of the Order is not applicable.
- xiii. In our opinion, the Company is in compliance with Section 177 and 188 of the Companies Act, where applicable, for all transactions with the related parties and the details of related party transactions have been disclosed in the financial statements etc. as required by the applicable accounting standards.
- xiv. The provisions of section 138 are not applicable to the Company. Accordingly, paragraph 3(xiv) of the Order is not applicable.
- xv. In our opinion during the year the Company has not entered into non-cash transactions with any of its directors or directors of it's holding company, subsidiary company or persons connected with such directors and hence provisions of Section 192 of the Companies Act, 2013 are not applicable to the Company.
- xvi. The Company is not required to be registered under section 45-IA of the Reserve Bank of India Act 1934.
- xvii. The company has not incurred cash losses in the financial year covered by our audit and in the immediately preceding financial year.
- xviii. There has not been any resignation of the statutory auditors during the year.
- xix. On the basis of the financial ratios, ageing and expected dates of realisation of financial assets and payment of financial liabilities, other information accompanying the financial statements, our knowledge of the Board of Directors and management plans and based on our examination of the evidence supporting the assumptions, nothing has come to our attention, which causes us to believe that any material uncertainty exists as on the date of the audit report indicating that Company is not capable of meeting its liabilities existing at the date of balance sheet as and when they fall due within a period of one year from the balance sheet date. We, however, state that this is not an assurance as to the future viability of the Company. We further state that our reporting is based on the facts up to the date of the audit report and we neither give any guarantee nor any assurance that all liabilities failing due within a period of one year from the balance sheet date, will get discharged by the Company as and when they fall due.



xx. The provisions of section 135 are not applicable to the Company. Accordingly, paragraph 3(xx) of the Order is not applicable.

For D. Kothary & Co Chartered Accountants Firm Regn No. 105335W

Mehul N. Patel

(Partner)

Membership No. 132650 UDIN: 23132650BGPYBB1956

Place: Mumbai Date: 18th May, 2023



Annexure - B to the Auditors' Report

To the Members of Lyka Exports Limited

Report on the Internal Financial Controls under Clause (i) of Sub-section 3 of Section 143 of the Companies Act, 2013 ("the Act")

We have audited the internal financial controls over financial reporting of Lyka Exports Limited ("the Company") as of 31st March, 2023 in conjunction with our audit of the standalone financial statements of the Company for the year ended on that date.

### Management's Responsibility for Internal Financial Controls

The Company's management is responsible for establishing and maintaining internal financial controls based on the internal control over financial reporting criteria established by the Company considering the essential components of internal control stated in the Guidance Note on Audit of Internal Financial Controls over Financial Reporting issued by the Institute of Chartered Accountants of India ('ICAI'). These responsibilities include the design, implementation and maintenance of adequate internal financial controls that were operating effectively for ensuring the orderly and efficient conduct of its business, including adherence to company's policies, the safeguarding of its assets, the prevention and detection of frauds and errors, the accuracy and completeness of the accounting records, and the timely preparation of reliable financial information, as required under the Companies Act, 2013.

#### Auditors' Responsibility

Our responsibility is to express an opinion on the Company's internal financial controls over financial reporting based on our audit. We conducted our audit in accordance with the Guidance Note on Audit of Internal Financial Controls over Financial Reporting (the "Guidance Note") and the Standards on Auditing, issued by ICAI and deemed to be prescribed under section 143(10) of the Companies Act, 2013, to the extent applicable to an audit of internal financial controls, both applicable to an audit of Internal Financial Controls and, both issued by the Institute of Chartered Accountants of India. Those Standards and the Guidance Note require that we comply with ethical requirements and plan and perform the audit to obtain reasonable assurance about whether adequate internal financial controls over financial reporting was established and maintained and if such controls operated effectively in all material respects.

Our audit involves performing procedures to obtain audit evidence about the adequacy of the internal financial controls system over financial reporting and their operating effectiveness. Our audit of internal financial controls over financial reporting included obtaining an understanding of internal financial controls over financial reporting, assessing the risk that a material weakness exists, and testing and evaluating the design and operating effectiveness of internal control based on the assessed risk. The procedures selected depend on the auditor's judgment, including the assessment of the risks of material misstatement of the financial statements, whether due to fraud or error.

We believe that the audit evidence we have obtained is sufficient and appropriate to provide a basis for our audit opinion on the Company's internal financial controls system over financial reporting.

## Meaning of Internal Financial Controls over Financial Reporting

A company's internal financial control over financial reporting is a process designed to provide reasonable assurance regarding the reliability of financial reporting and the preparation of financial statements for external purposes in accordance with generally accepted accounting principles. A company's internal financial control over financial reporting includes those policies and procedures that (1) pertain to the maintenance of records that, in reasonable detail, accurately and fairly reflect the transactions and dispositions of the assets of the company; (2) provide reasonable assurance that transactions are recorded as necessary to permit preparation of financial statements in accordance with generally accepted accounting principles, and that receipts and expenditures of the company are being made only in

r



accordance with authorisations of management and directors of the company; and (3) provide reasonable assurance regarding prevention or timely detection of unauthorised acquisition, use, or disposition of the company's assets that could have a material effect on the financial statements.

## Inherent Limitations of Internal Financial Controls Over Financial Reporting

Because of the inherent limitations of internal financial controls over financial reporting, including the possibility of collusion or improper management override of controls, material misstatements due to error or fraud may occur and not be detected. Also, projections of any evaluation of the internal financial controls over financial reporting to future periods are subject to the risk that the internal financial control over financial reporting may become inadequate because of changes in conditions, or that the degree of compliance with the policies or procedures may deteriorate.

## Opinion

In our opinion, the Company has, in all material respects, an adequate internal financial controls system over financial reporting and such internal financial controls over financial reporting were operating effectively as at 31st March, 2023, based on the internal control over financial reporting criteria established by the Company considering the essential components of internal control stated in the Guidance Note on Audit of Internal Financial Controls Over Financial Reporting issued by the Institute of Chartered Accountants of India.

For D. Kothary & Co Chartered Accountants Firm/Regn No. 105335W

Mehul N. Patel

(Partner)

Membership No. 132650 UDIN: 23132650BGPYBB1956

Place: Mumbai Date: 18th May, 2023

#### Lyka Exports Limited Balance Sheet as at 31st March, 2023 (₹ in lakh) As at 31st March, 2023 **Particulars** Notes As at 31st March, 2022 ASSETS Non-Current Assets 126.00 (a) Property, Plant and Equipment 3 218.58 (b) Intangible assets 129,44 160.73 4 (c) Financial Assets 3.99 0.89 (i) Investments 5 6 (ii) Other Financial Assets 0.45 0.45 (d) Other Non Current Assets 7 72.00 (e) Non Current Tax Assets 8 5.65 74.40 527.05 265.54 Current Assets (a) Financial Assets 10.80 34.11 (i) Trade Receivables 9 (ii) Cash and Cash Equivalents 10 298.92 161.45 0.74 (iii) Loans 11 4.68 (b) Other Current Assets 12 2.68 0.35 (c) Current tax Assets 13 15.51 27.64 330.27 226.62 **Total Assets** 595.81 753.68 **EQUITY AND LIABILITIES** 739.54 739.54 (a) Equity Share capital 14 (b) Other Equity 15 (287.05)(272.60)452.49 466.95 LIABILITIES Non-Current Liabilities (a) Financial Liabilities (i) Borrowings 16 38.59 85.86 (ii) Other Financial Liabilities 17 21.00 51.00 (b) Provisions 18 6.36 69.32 (c) Deferred Tax Liabilty (Net) 19 15.30 31.99 81.25 238.16 **Current Liabilities** (a) Financial Liabilities (i) Borrowings 20 27.74 36.25 (ii) Trade Payable 21 - Micro and Small Enterprise - Otherthan Micro and Small Enterprise 30.83 (iii) Other Financial Liabilities 22 7.66 (b) Other Current Liabilities 2.79 23 4.49 (c) Provisions 24 0.16 0.69 62.06 48.57 **Total Equity and Liabilities** 595.81 753.68

See accompanying notes to the financial statements

EREDACS

In terms of our report of even date,

For D. Kothary & Co. Chartered Accountants

Firm Registration No. 105335W

( MehuHN. Patel)

Partner

Membership No. 132650

Place : Mumbai

Date: 18th May, 2023

For and on behalf of the Board of Directors of Lyka Exports Limiter

2 Maria 192

(Yogesh B. Shah)

DIN: 06396150

( Narendra C. Rathod )

Director DIN: 09719860

(Ameya T. Masurkar) Company Secretary

## Lyka Exports Limited Statement of Profit and Loss for the period ended 31st March, 2023

			(₹ in lakh)
Particulars	Notes	For the Year Ended 31st March, 2023	For the Year Ended 31st March, 2022
INCOME	15		
Income from Operations	25	423.21	1,723.09
Other Operating Income	26	100.90	142.92
	00000	524.11	1,866.01
Other Income	27	28.18	6.40
Total Income		552.29	1,872.40
EXPENSES			11.71707-0000
Cost of Materials Consumed	28		
Purchases of Stock-in-Trade		403.05	1,641.01
Changes in Inventories of Finished Goods, Work in	29		A 2
Progress and Stock in Trade	2.5	estatus.	200000
Employee Benefits Expense	28	40.08	40.53
Finance Costs	29	21.15	11.33
Depreciation and Amortization Expense	3 & 4	59.72	59.75
Other Expenses	30	24.50	26.33
Total Expenses	0.00	548.50	1,778.94
Profit/ (Loss) before Exceptional items		3.79	93.47
Exceptional items	31	37.46	
Profit/ (Loss) before tax	1001174	(33.67)	93.47
Prior Period Adjustments (Net)			
Tax Expense:			1500,000
Deferred Tax		(16.69)	28.64
Earlier Year Tax		(0.25)	
Profit / (Loss) for the year		(16.74)	64.82
Other Comprehensive Income			
Items that will not be reclassified to profit or loss		i	8
Remeasurement of defined benefit plans (net of tax)		(0.81)	(0.18
Fair Value Changes of Investments in Equity Shares		3.09	
Total Other Comprehensive Income		2.28	(0.18
Total Comprehensive Income for the year		(14.45)	64.64
Earnings per share (of Rs. 10 /- each):			
Basic / Diluted	34	(2.26)	0.88

See accompanying notes to the financial statements

In terms of our report of even date,

For D. Kothary & Co. Chartered Accountants

Firm Registration No. 105335W

( Mehul N. Patel )

Partner

Membership No. 132650

Place: Mumbai Date: 18th May, 2023 For and on behalf of the Board of Directors

Lyka Exports Limited

(Yogesh B. Shah Director

DIN: 06396150

( Narendra C. Rathod)

Director

DIN: 09719860

(Ameya T. Masurkar) (Company Secretary)

# Lyka Exports Limited Statement of Changes in Equity for the period ended 31st March, 2023

Equity Share Capital (Refer note 14)				(R in lakh)
Particulars	As at 31st Ma	rch,2023	As at 31st March, 2022	
	No. of Shares	Amount	No. of Shares	Amount
Balance at the beginning of the reporting year	73,95,424	739.54	73,95,424	739.54
Balance at the end of reporting year	73,95,424	739.54	73,95,424	739.54

Other Equity (Refer note 15)						(₹ in lakh)
Particulars		Reserves and surplus				Total
	Retained Earnings	Securities Premium Account	Capital Reserve	General Reserve	(Remeasurement of the defined benefit plan)	
Balance as at 31st March, 2022	(1,336.37)	1,063.67	-	S. S.	0.11	(272.60)
Profit / (Loss) for the	(16.74)		\$ <b>.</b>	13 <b>*</b> 14	8	(16.74)
Other Comprehensive Income for the year, net of income tax	*	588	•	*	2.28	2.28
Balance as at 31st March, 2023	(1,353.11)	1,063.67		•	2.39	(287.05)





#### Lyka Exports Limited Statement of Cash Flow for the period ended 31st March, 2023 (K in takh) For the Year ended 31st March, For Period ended 31st March, 2022 **Particulars** 2023 A. Cash Flow from Operating Activities Profit / (Loss) for the year before tax 93.47 (33.67)Adjusted for 59.72 Depreciation 59.75 Interest Income (28.18)(5.73)(Profit) / Loss on sale of fixed assets (net) 16.78 21.15 11.33 Finance Cost Provision for Doubtful Trade Receivables / Advances / Deposits / 24.79 Gratuity / Leave Encashment Provision/ Credit Balance no longer required Written Back (13.85)80.42 65.35 Operating profit before working capital change 46.74 158.81 Changes in Working Capital: (Increase) / Decrease in Other Non-Current Financial Assets 37.66 (Increase) / Decrease in Other Non-Current Assets 72.00 33.90 (Increase) / Decrease in Trade and other receivables (14.35) (3.18)(Increase) / Decrease in Other Current Assets (0.88) 2.33 (Increase) / Decrease in Loans & Advances (3.94)0.30 Increase / (Decrease) in Other Non-Current Financial Liabilities 21.00 1.24 Increase / (Decrease) in Non-Current Provisions (65.72)Increase / (Decrease) in Other Current Financial Liabilities 0.86 (38.78) Increase / (Decrease) in Other Current Liabilities 1.14 (1.19)Increase / (Decrease) in Current Provisions 0.06 10.99 31.47 Cash generated from operations 57.73 190.29 81.12 Net Income Tax Payment 81.12 [17.16] (17.16)Net cashflow from operating activities (A) 138.86 173.13 B. Cashflow for Investing activities Purchase of fixed assets 1159.261 Proceeds from sale of fixed assets 47.37 Change in Loan 11.84 Interest Received 28.18 5.73 Net cash used in Investing activities (B) 75.54 (141.70)C. Cashflow from Financing activities Proceed from / (Repayment) of Non Current Borrowings Net (55.77) 81.48 Interest Paid (21.15)(11.33) (76.92) Net cash used in Financing activities (C) 70.16 Net (decrease ) / increase in cash and cash equivalents (A+B+C) 101.59 137.48 Cash and Cash Equivalents at the beginning of the year Cash and Cash Equivalents 101.35 0.86 Earmarked Balances 60.10 50.00 161.45 59.86 Cash and Cash Equivalents at the end of the year Cash and Cash Equivalents 213.82 101.35 Earmarked Balances 85.10 60.10 298.92 See accompanying notes to the financial statements In terms of our report of even date, For and on behalf of the Board of Directors For D. Kethary & Co. Chartered Accountants Lyka Exports Limited Firm Registration No. 105335W WN (Yogesh B. Shah) ( Narendra C. Rathod ) ( Meha N. Pater) Director Director

DIN: 06396150

Partner

Membership No. 132650

Place : Mumbai Date : 18th May, 2023

290

DIN: 09719860

(Ameya T. Masurkar)

(Company Secretary)

## Lyka Exports Limited

## Notes to the Financial Statements for the Year Ended 31st March, 2023

## 3 Property Plant and Equipment

As at 31st March,	(₹ in lakh) As at 31st
2023	March, 2022
0.86	0.89
	0.02
125.14	217.67
	2023 0.86

				(飞in lakh)
Particulars	Buildings	Plant and Machinery	Vehicles	Total
Gross Block (Cost or Deemed Cost):	11			
Balance at 31st March, 2022	1.60	1.59	270.09	273.28
Disposals	-	* 1	(110.83)	(110.83)
Balance at 31st March, 2023	1.60	1.59	159.26	162.46
Accumulated Depreciation and Impairment :				
Balance at 31st March, 2022	0.71	1.57	52.42	54.70
Depreciation for the year	0.03	0.02	28.39	28.43
Disposals			(46.68)	(46.68)
Balance at 31st March, 2023	0.74	1.59	34.12	36.45
Carrying amounts of :				
Balance at 31st March, 2022	0.89	0.02	217.67	218.58
Balance at 31st March, 2023	0.86	2	125.14	126.00





## Lyka Exports Limited Notes to the Financial Statements for the Year Ended 31st March, 2023

## 4 Intangible Assets

Carrying amounts of :	(₹ in lakh		
Particulars	As at 31st March, 2023	As at 31st March, 2022	
Intangible Assets (Trade Mark/Brand)	129.44	160.73	

(₹ in lakh)

	3000	(₹ in lakh)
Particulars	Intangible Assets (Trade Mark/Brand)	Total
Gross Block (Cost or Deemed Cost):		
Balance at 31st March, 2022	238.50	238.50
Balance at 31st March, 2023	238.50	238.50
Accumulated Amortisation and Impairment :		- 1000000
Balance at 31st March, 2022	77.77	77.77
Amortisation for the year	31.29	31.29
Balance at 31st March, 2023	109.06	109.06
Carrying amounts of :		
Balance at 31st March, 2022	160.73	160.73
Balance at 31st March, 2023	129.44	129.44





## Lyka Exports Limited

## Notes to the Financial Statements for the Year Ended 31st March, 2023

Particulars	7,777	As at 31st March, 2023		As at 31st March, 2022	
	No of Shares / units	Amount	No of Shares / units	Amount	
Investments:					
(a) Investments in Equity Shares (Unquoted) (At cost):	1 1				
(i) Equity Shares of Rs. 100 each fully paid up in Janata	10	0.01	10	0.01	
Sahakari Bank Ltd		86883			
(b) Other Investments (Quoted) - FVTPL:	1 1				
Equity Shares of Rs. 10 each fully paid up in Paramount	10,000	0.08	10,000	0.08	
Printpackaging Ltd	E. 6,02555	9333353	140.500000000000000000000000000000000000		
Equity Shares of Rs. 10 each fully paid up in Themis	334	3.90	334	0.80	
Medicare Ltd		1290030140	11.00.00		
	10.344	3.00	10.344	0.89	





## Lyka Exports Limited

## Notes to the Financial Statements for the Year Ended 31st March, 2023

Other Non- current Financial Assets		(₹ in lakh
Particulars	As at 31st March, 2023	As at 31st March, 2022
(Unsecured, considered good) Security Deposit	0.45	0.4
Total	0.45	0.45

Other Non-Current Assets			(* in lakh)
	Particulars	As at 31st March, 2023	As at 31st March, 2022
(Unsecured, considered good) Capital Advances	36		72.00
Total		-	72.00

Non-Current Tax Assets	(₹ in lakh)	
Particulars	As at 31st March, 2023	As at 31st March, 2022
Advance Tax and Tax deducted at source	5.65	74.40
Total	5.65	74.40

9	Trade Receivables		(₹in lakh)
		 	The second secon

	Particulars		As at 31st March, 2023	As at 31st March, 2022
(Unsecured) Considered Good		20	10.80	34.11
Total			10.80	34.11

10 Cash and Cash Equivalents

(₹ in lakh)

Particulars	As at 31st March, 2023	As at 31st March, 2022
(A) Cash and Cash Equivalents		
Balances with Banks	213.82	101.34
Cash on hand	0.00	0.00
(B) Bank Balances other than Cash and Cash Equivalents	490.00.00	2000
Deposits with Banks held as margin money including interest accrued	85.10	60.10
Total	298.92	161.45

11 Current Loans

(₹ in lakh)

Current Loans		[2:10:tak0]
Particulars	As at 31st March, 2023	As at 31st March, 2022
(Unsecured, considered good) Loan to Employees Loan to Related Party	0.74 3.94	0.74
Total	4.68	0.74

12 Other Current Assets

(3 in lakh)

Particulars	As at 31st March, 2023	As at 31st March, 2022
Trade Advances Prepaid Expenses	0.35	0.20 2.48
Total	0.35	2.68

13 Current Tax Assets

(₹ in lakh)

Particulars	As at 31st March, 2023	As at 31st March, 2022
Advance Tax Paid TDS and TCS Receivable	3.70 11.81	12.16 15.48
Total	15.51	27.64

## Lyka Exports Limited

### Notes to the Financial Statements for the Year Ended 31st March, 2023

14 Share Capital (₹ in lakh)

Particulars	As at 31st f	As at 31st March, 2023		farch, 2022
9723.069.0297009	Number of shares	Amount (₹)	Number of shares	Amount (₹)
Authorised Equity Shares of Rs. 10/- each	90,00,000	900.00	90,00,000	900.00
	90,00,000	900.00	90,00,000	900.00
Issued, Subscribed and Fully Paid Equity Shares of Rs. 10/- each	73,95,424	739.54	73,95,424	739.54
Total	73,95,424	739.54	73,95,424	739.54

### 14.1 Rights, preferences and restriction attached to equity shares:

The Company has only one class of equity shares having par value of Rs. 10 per share. Each holder of equity share is entitled to one vote per share.

In the event of liquidation of the Company, the holders of the equity shares will be entitled to receive remaining assets of the Company after distribution of all preferential amounts . The distribution will be in the proportion to the number of equity shares held by the shareholders.

14.2 Reconciliation of number of shares outstanding as at the beginning and end of the year (₹ in lakh)

Particulars	As at 31st March, 2023		As at 31st March, 2022	
	Equity Shares	Preference Shares	Equity Shares	Preference Shares
Balance as at the beginning of the Year	73,95,424	ii <del>a</del>	73,95,424	9
Balance as at the end of the Year / Period	73,95,424		73,95,424	

14.3 Details of Shares held by the Shareholders holding more than 5% shares in the Company (< in lakh)

Name of the shareholders	As at 31st	As at 31st March, 2023		March, 2022
	No of Shares held	% of Shares	No of Shares held	% of Shares
Equity Shares of Rs. 10/- each				
Lyka Labs Limited	53,83,636	72.80%	53,83,636	72.80%
Enai Trading & Investment Pvt. Ltd.	3,85,600	5.21%	3,85,600	5.21%
M.J.Desai	8.22	0.00%	4,36,800	5.91%
P.C.Shah	1,000	0.01%	4,36,800	5.91%
Kunal N. Gandhi	4,63,440	6.27%	27,140	0.37%
Nehal N. Gandhi	4,45,900	6.03%	9,600	0.13%
10/2000 (AVESTON AVEST	270,000000	10930000	0.3000000	

Other Equity (代 in lakh) **Particulars** As at 31st As at 31st March, March, 2023 2022 Retained Earning (1,353.11)(1,336.37)Securities Premium Account 1,063.67 1,063.67 Items of Other Comprehensive Income 2.39 0.11 (287.05)Total (273)

## Lyka Exports Limited Notes to the Financial Statements for the Yea

19

Particulars	As at 31st March, 2023	As at 31st March, 2022
Secured Loan: Finance Lease Obligations	38.59	85.86
Total	38.59	85.86

Other Non-current Financial Liabilities		(₹ in lakh)
Particulars	As at 31st March, 2023	As at 31st March, 2022
Security Deposit	 21.00	51.00
Total	21.00	51.00

Non Current Provisions		(代 in lakh)
Particulars	As at 31st March, 2023	As at 31st March, 2022
Employee Benefits: Provision for Leave Encashment	3.51	1.99
Provision for Gratuity	2.85	1.60
Provision for Taxation	-	65.72
Total	6.36	69.32

Deferred Tax Liabilty (net)		₹ in lakh)
Particulars		at 31st ch, 2022
Deferred Tax Assets Less: Deferred Tax Liabilities	0.33 (15.63)	0.33 (32.32)
Total	(15.30)	(31.99)

Deferred Tax Assets / (Liabilities)	FY 2022-23			FY 2021-22		
in relation to:	Opening Balance	Recognised in Profit or Loss	Ciosing Balance	Opening Balance	Recognised in Profit or Loss	Closing Balance
ECL Provisions Property, Plant and Equipment	0.33 (32.32)	16.69	0.33 (15.63)	0.33 (3.67)	(28.64)	0.33 (32.32)
Total	(31.99)	16.69	(15.30)	(3.34)	(28.64)	(31.99)





20 Current Borrowings (₹ in lakh)

Particulars	As at 31st March, 2023	As at 31st March, 2022
From Others Finance Lease Obligations	27.74	36.25
Total	27.74	36.25

21 Trade Payables (₹ in lakh)

Particulars	As at 31st March, 2023	As at 31st March, 2022
(i) Total outstanding dues of Micro Enterprises and Small Enterprises		**
(ii) Total outstanding dues of Creditors other than Micro Enterprises and Small Enterprises		**
Total		-

22 Other Current Financial Liabilities (₹ in lakh)

The second secon		7.30 to 1.100 to 10.00 to
Particulars	As at 31st March, 2023	As at 31st March, 2022
Employee dues	2.67	3.12
Creditors for :		
Expenses	3.83	2.54
Other Outstanding Liabilities	24.33	2.00
Total	30.83	7.66

23 Other Current Liabilities (₹ in lakh)

Other Current Clabilities		CVIIII IGIKII.
Particulars	1000	at 31st ch, 2022
Other Payables : Statutory dues	2.79	4.49
Total	2.79	4.49

24 Current Provisions (₹ in lakh)

Particulars	As at 31st March, 2023	As at 31st March, 2022
Employee Benefits :	Transaction (Contraction Contraction Contr	
Provision for Gratuity	0.26	0.00
Provision for Leave Encashment	0.44	0.16
Total	0.69	0.16





## Lyka Exports Limited

## Notes to the Financial Statements for the Year Ended 31st March, 2023

5	Revenue From Operations		(₹ in lakh)
	Particulars	For the Year Ended 31st March, 2023	For the Year Ended 31st March, 2022
	Sale of products	423.21	1,723.09
	Total	423.21	1,723.09

Other Operating Revenue Particulars	For the Year Ended 31st March, 2023	(₹ in lakh For the Year Ended 31st March, 2022
Commission Received	100.90	142.92
Total	100.90	142.92

Particulars	For the Year Ended 31st March, 2023	For the Year Ended 31st March, 2022
Interest from Banks on Deposits	8.12	3.73
Other Interest	20.06	2.00
Miscellaneous Income	-	0.67
Total	28.18	6.40



28 Employee Benefit Expenses

(₹ in lakh)

Particulars	For the Year Ended 31st March, 2023	For the Year Ended 31st March, 2022
Salaries and Wages	37.18	37.31
Contribution to Provident and Other Funds :		
Provident / ESI Fund	0.42	0.15
Provision for Gratuity	0.69	0.50
Provision for Leave Encashment	1.80	0.80
Staff Welfare Expenses		1.76
Total	40.08	40.53

29 Finance Costs

(₹ in lakh)

Particulars	For the Year Ended 31st March, 2023	For the Year Ended 31st March, 2022
Interest Expenses on :		
Borrowings From Banks :		
Working Capital	6.19	0.91
Borrowing Others:	100000	75.7745)
Bank Charges	0.02	0.00
Interest Expenses	8.58	10.21
Others	6.26	0.22
Total	21.15	11.33

30 Other Expenses

(₹ in lakh)

Particulars	For the Year Ended 31st March, 2023	For the Year Ended 31st March, 2022
Rent including Lease Rentals	4.59	4.91
Repairs and Maintenance - Buildings	4.34	4.06
Insurance	4.47	2.19
Rates and Taxes	0.28	0.22
Travelling and Conveyance	3.03	3.08
Advertisement and Sales Promotion	0.26	0.46
Legal and Professional Charges	2.92	4.88
Payments to Auditors	1.25	2.00
Miscellaneous Expenses	2.90	4.53
Directors Fees	0.45	-
Total	24.50	26.33

31 Exceptional Items

(₹ in lakh)

Particulars	For the Year Ended 31st March, 2023	For the Year Ended 31st March, 2022
Sales tax Paid	12.22	,
Other Balance Writen Off	(13.85)	
Loss on Sale of Car	16.78	3.00
Compounding Charges	22.30	
Total	37.46	+





#### 32. Contingent Liability:

Estimated amount of contracts remaining to be executed on capital account and not provided for amounts to Rs. -- Nil -- (Previous period Rs. -- Nil --) net of advances.

In the opinion of the Management, Current Assets and Loans & Advances have values at least equal to the amount shown in the Balance Sheet, if realized in the ordinary course of business. The provisions for depreciation and all the known liabilities are not in excess of the amount reasonably considered to be necessary.

#### 33. As per Ind AS 24, the disclosure of transactions with the related parties as defined in the Accounting Standard are given below:

#### a. List of related parties and their relationship:

Name of Related Party	Relationship
Lyka Labs Ltd.	Holding Company
Lyka BDR International Ltd.	Fellow Subsidiary
Lyka Generics Ltd. (Formerly known as Lyka Animal Healthcare Ltd.)	KMP have Significant Control
Kunal N. Gandhi	Key Management Personnel (KMP)
Nehal N. Gandhi	Relative of KMP
Alisha K. Gandhi	Relative of KMP
Enai Trading and Investment Private Limited	Entities owned by/over which KMP is able to exercise control

b. Related partyTransactions:

(\* in lakh)

Related Party	Nature of Transactions	FY 2022-23	FY 2021-22
Lyka Labs Ltd.	Rent expenses reimbursed	3.30	3.30
	Purchase of goods	-	1.12
	Amount received (Net)	72	33.33
Lyka Generics Ltd.	Reimbursement of expenses	-	1.71
	Amount received (Net)	0.20	2
Lyka BDR International Ltd.	Loan given	490	73.34
	Loan repayment	490	111
	Interest received	18.61	2.36
Alisha K. Gandhi	Salary	30.93	29.47
Alisha K. Gandhi	Reimbursement of Exp.	3	3





### c. Balance Outstanding of related parties:

(₹ in lakh)

Financial Head	Related Party	FY 2022-23	FY 2021-22
Financials Assets	Lyka Labs Ltd.	1	72
Financials Assets	Lyka Generics Ltd.		0.20
Trade Payables	Alisha K. Gandhi	0.25	1.50

#### 34. Earnings Per Share (EPS):

Particulars	For the Year Ended 31st March, 2023	For the Year Ended 31st March, 2022
Profit for the Year (') (A) (₹ in lakh)	(16.74)	64.82
Weighted Average Number of Equity Shares (B)	73,95,424	73,95,424
Face Value Per Equity Shares (*) (C)	10	10
Basic & Diluted EPS Per Share	(2.26)	0.88

#### 35. Segment Information for primary segment reporting (By geographical segments)

Based on the guiding principles given in Ind AS 108 on Operating Segments, primary segment of the company is geographical segment, which comprises of Domestic sales. The company operates in only one business segment- pharmaceutical products. There is no secondary segment.

### 36. Payment to Auditors

(₹ in lakh)

Sr. No.	Particulars	For the Year Ended 31st March, 2023	For the Year Ended 31st March, 2022
(i)	Audit Fees	1.25	1.25
(ii)	Tax Audit Fees		0.75

#### 37. Ratio Analysis

Sr. No.	Ratio	As at 31 March, 2023	As at 31 March, 2022	% Change	Reason for Variance
1)	Current Ratio (Current Assets / Current Liabilities)	5.32	4.67	14.04%	
2)	Debt Equity Ratio (Borrowings / Shareholders' Equity)	0.15	0.26	-43.94%	Due to loan repayment and decrease in operating margin for the year.
3)	Debt Service Coverage Ratio (Earnings for Debt Service/ Debt Service)	0.73	4.07	-81.96%	Due to repayment of borrowings in the current financial year
4)	Return on Equity (%)	-3.64%	14.91%	-124.41%	Due to reduction in net profit





	(NPAT/Avg. Shareholders' Equity)		- C.1/19/5	Superior Superior	
5)	Trade Receivable Turnover (Net Credit Soles/ Avg. Trade Receivables)	23.34	53	-55.96%	Payment received from the Debtors
6)	Net Capital Turnover (Net Soles / Avg. Working Capital)	1.95	9.68	-79.81%	Due to increase in working capital
7)	Net Profit Ratio (%) (NPAT/Net Sales)	-3.19%	3.76%	-184.89%	Due to reduction in net profit
8)	Return on Capital Employed (%) (EBIT / Capital Employed)	-3.22%	24.47%	-113.14%	Due to decrease in EBIT

#### 38. Other Statutory Information

- The Company does not have any Benami property, where any proceeding has been initiated or pending against the Company for holding any Benami property.
- ii) The Company does not have any transactions with companies struck off.
- The Company does not have any charges or satisfaction which is yet to be registered with ROC beyond the statutory period.
- iv) The Company has not traded or invested in Crypto currency or Virtual Currency during the financial year.
- The Company has not advanced or loaned or invested funds to any other person(s) or entity(ies), including foreign entities (Intermediaries) with the understanding that the Intermediary shall:
  - a) directly or indirectly lend or invest in other persons or entities identified in any manner whatsoever by or on behalf of the Company (Ultimate Beneficiaries) or
  - b) provide any guarantee, security or the like to or on behalf of the Ultimate Beneficiaries.
- vi) The Company has not received any fund from any person(s) or entity(ies), including foreign entities (Funding Party) with the understanding (whether recorded in writing or otherwise) that the Company shall:
  - a) directly or indirectly lend or invest in other persons or entities identified in any manner whatsoever by or on behalf of the Funding Party (Ultimate Beneficiaries) or
  - b) provide any guarantee, security or the like on behalf of the Ultimate Beneficiaries,
- vii) The Company does not have any transaction which is not recorded in the books of accounts that has been surrendered or disclosed as income during the year in the tax assessments under the Income Tax Act, 1961 (such as, search or survey or any other relevant provisions of the Income Tax Act, 1961).
- viii) The Company has not been declared as a Willful Defaulter by any bank or financial institution or government or any government authority.
- ix) The Company has complied with the number of layers prescribed under clause (87) of section 2 of the Act read with the Companies (Restriction on number of Layers) Rules, 2017.



39. Previous year's figures have been re-classified/re-grouped, wherever necessary.

As per our attached report of even date

For D. Kothary & Co. Chartered Accountants

FRN :105835V

Mehul N. Patel

(Partner)

Membership No: 132650

For and on behalf of the Board

Yogesh B. Shah

(Director)

DIN: 06396150

Narendra C. Rathod

(Director) DIN: 09719860

(Ameya T. Masurkar) (Company Secretary)

Mumbai

Date: 18th May, 2023

Notes  3 3 4 4 5	As at 30th June, 2023  As at 30th June, 2023  4,646.30 1,593.91	(₹ in lakh) As at 31st March, 2023
3 3 4 4	4,646.30	
3 4 4 5		
3 4 4 5		
3 4 4 5		
4 4 5	1,593.91	4,730.50
5		1,510,37
5	1,607.21	1,822.05
	112.28	112.28
	3,240.30	3,240.30
	1,637.62	1,626.34
7 8	130.29	103.17
	504.52	511.09
1 h	13,472.42	13,656.10
0	920.09	693.96
2	619.06	093.90
	0.54	0.84
100		1.715.97
4110.00	100000000000000000000000000000000000000	869.57
100000		561.44
1.000000	200000000000000000000000000000000000000	192.79
19000	-775777	195.03
		4,229.60
	17,499.25	17,885.70
1 1		
15	3,369.00	3,069.00
16	6,669.45	4,573.63
	9,978.45	7,642.63
1 [		
1 1		
1 1		
17	3,845.26	6,340.26
	208.06	208.06
18	109.63	86.64
19	202.87	212.59
20	379.09	398.88
	4,744.91	7,246.43
1	0,0,000	
I I		
21	100000000000000000000000000000000000000	763.89
1 1	63.07	84.45
		0.112
	438.05	449.12
22	(010000000)	
22	680.51	
22 23	729.54	1,068.07
22 23 24	729.54 132.24	1,068.07 140.13
22 23	729.54 132.24 120.76	1,068.07 140.13 117.16
22 23 24	729.54 132.24	373.82 1,068.07 140.13 117.16 2,996.64
22 23 24	729.54 132.24 120.76	1,068.07 140.13 117.16
	16 17 18 19	5 0.84 10 2,049.99 11 505.95 12 233.57 13 106.56 14 300.84 4,026.83  17,499.25  15 3,369.00 16 5,669.45 9,978.45  17 3,845.25 208.06 18 109.63 19 202.87 20 379.09 4,744.91

# Lyka Labs Limited Provisional Statement of Profit and Loss for the quarter Ended 30th June, 2023

			(₹ in lakh
Particulars	Notes	For the Quarter Ended 30th June, 2023	For the Year Ended 31st March, 2023
INCOME	_		
Income from Operations	26	2,057.14	7,631.07
Other Operating Income	27	66.56	428.19
	1	2,123.70	8,059.26
Other Income	28	42,83	345.16
Total Income		2,166.53	8,404.41
EXPENSES			19.3
Cost of Materials Consumed	29	609.42	2,307.57
Purchases of Stock-in-Trade	1997	360.19	719.42
Changes in Inventories of Finished Goods, Work in	30	(112.31)	(120.73)
Progress and Stock in Trade	1000	7202/02	0.0010020
Employee Benefits Expense	31	566.57	1,748.30
Finance Costs	32	134.94	1,157.00
Depreciation and Amortization Expense	3 & 4	333.54	1,351.64
Other Expenses Total Expenses	33	2,336.43	1,844.63 9,007.84
1999	1	2,000.10	2,001.01
Profit / (Loss) before Exceptional items	1	(169.90)	(603.43)
Exceptional items	34	-	717.41
Profit / (Loss) before tax		(169.90)	(1,320.84)
Tax Expense:		12.00	-2000
Current Tax	1	23.50	20.70
Deferred Tax	1	(19.79)	(12.88)
Profit / (Loss) for the period	1	(173.61)	(1,328.66)
Other Comprehensive Income			
Items that will not be reclassified to profit or loss			7,7002-07
Remeasurement of defined benefit plans (net of tax)	3	(1.57)	(6.28)
Total Other Comprehensive Income (Net of Tax) - Net		(1.57)	(6.28)
Credit / (Charge) Total Comprehensive Income for the period		(175.18)	(1,334.94)
[ - 1 - 1 - 1 - 1 - 1 - 1 - 1 - 1 - 1 -		(1/5.18)	(1,334.94)
Earnings per share (of ₹ 10 /- each): Basic / Diluted		(0.54)	(4.65)

(See accompanying notes to the standalone financial statements)

For and on behalf of the Board of Directors of Lyka Labs Limited

(Kuhal, N. Gandhi)

Managing Director & Chief Executive Officer

DIN: 01516156

Place : Mumbai

Date: 23rd May, 2023

(Y. B. Shah)

(Kishore P. Shah)

Executive Director & Company Secretary

Chief Financial Officer

DIN: 06396150

Lyka Labs Limited Statement of Changes in Equity for the Quarter Ended 30th June, 2023

<ul> <li>A. Equity Share Capital (Refer Note No. 15)</li> </ul>				(Kin lakh)			
Particulars	As at 30th	As at 30th June, 2023	As at 31st March, 2023	arch, 2023			
	No. of Shares	Amount	No. of Shares	Amount			
Balance at the beginning of the reporting period Changes in equity share capital during the period	3,06,90,000	3,069.00	2,86,90,000	2,869.00			
Balance at the end of reporting period	3,30,90,000	3,309.00	3,06,90,000	3,069.00			
B. Other Equity (Refer Note No. 16)							(K in lakh)
Particulars		Reserves and surplus	urplus		Items of Other Comprehensive	Money received against share	Total
	Retained Earnings	Securities Premium Account	Capital Reserve	General	(Remeasurement of the defined benefit plan)	(Refer Note No.	
Balance at 31st march 2023 Profit/(Loss) for the period Retained INDAS-Lease Liability Retained INDAS-Others	(10,137.87)	12,333.97	50.68	625.30	(42.19)	1,743.75	4,573.63
Add/(Less) : On Issue / Sale of Equity Shares / Warrants		3,108.00	•	25	80	(837.00)	2,271.00
Other Comprehensive Income for the period (net of tax)	#E	**	200	23	(1.57)	t)	(1.57)
Balance at 30th June, 2023	(10,311.47)	15,441.97	50.68	625.30	(43.76)	906.75	6,669.45
0000 00	T Section 1		Ma	For and on be Directors of Monal naging Director	For and on behalf of the Board of Directors of Lyka Labs Limited  (Konal. N. Gandhi)  Managing Director & Chief Executive Officer  DIN: 01516156	ther Blak.	
0 Place : Mumbai Date : 23rd May, 2023		Executive Direct	( Y. B. Shah ) Executive Director & Chief Financial Officer	cial Officer		('Kishore P. Shah) Company Secretary	
		ā	DIN: 05396150				

Lyka Labs Limited

3 Property Plant and Equipment

Notes to the Provisional Standalone Financial Statements for the Quarter Ended 30th June, 2023

 Carrying amounts of :
 As at 30th June, 2023
 As at 31st March, 2023

 Particulars
 As at 30th June, 2023
 As at 31st March, 2023

 Land
 1,507.29
 1,513.36

 Buildings
 1,686.02
 1,682.52

 Plant and Machinery
 1,069.61
 1,099.01

 Computers
 12.02
 12.14

 Vehicles
 6.75
 7.04

 Furnitures and Fixtures
 6.75
 7.04

 Office Equipments
 9.22
 9.58

 Right To Use Property
 275.11
 294.77

Particulars	Land	Buildings	Plant and Machinery	Computers	Vehicles	Furnitures and Fixtures	Office	Right To Use Property	Total
Gross Block (Cost or Deemed Cost): Balance at 31st March, 2023 Additions Deletion / Adjustment	1,751.99	2,936.88	3,922.87 30.29	1.34	9.62	272.45	18.27 0.32	576.63	9,536.38
Balance at 30th June, 2023	1,751.99	2,936.88	3,953.16	49.01	9.62	274.99	18.59	576.63	9,570.87
Accumulated Depreciation and Impairment: Balance at 31st March, 2023 Depreciation for the period	238.63	1,254.35	2,823.86	35.53	5.58	160.36	8.69	281.87	4,805.88
Deletion Disposals / Written Off /		0000	23.03	1,40		0	, ,		77.811
Adjustment Balance at 30th June, 2023	244.70	1,280.86	2,883.54	36 99	2.87	164.24	9.37	301.52	4 924 09
Carrying amounts of : Balance at 31st March, 2023	1,513.36	1,682.52	10.99.01	12.14	7.04	112.09	9.58	294.77	4,730.50
Balance at 30th June, 2023	1,507.29	1,656.02	1,069.61	12.02	6.75	110.75	9.22	275.11	4,646.78

Se Se Line

Notes to the Provisional Standalone Financial Statements for the Quarter Ended 30th June, 2023 Lyka Labs Limited

3.1 Details of Tangible Capital Work in Progress:	rk in Progress:	(Kin lakh)
Particulars	As at 30th June, 2023	As at 31st March, 2023
Opening balance Capitalised Additions during the period Disposals / Written Off / Adjustment	1,510.37	1,623.49 (306.43) 193.31
Closing Balance	1,593.91	1,510.37



### 4 Intangible Assets

Carrying amounts of :		(₹ in lakh)
Particulars	As at 30th June,	As at 31st March,
	2023	2023
Internally Developed Intangible Assets	(34,53,941)	474
Computer Software	(13,037)	
Intangible Assets (Trade Mark/Brand)	(1,55,75,666)	1,012
Intangible Assets (Goodwill)	(53,486)	22
Technical and Marketing Knowhow	(23,86,017)	306

						(₹ in lakh)
Particulars	Internally Developed Intangible Assets (Research and development expenditure)	Computer Software	Intangible Assets (Trade Mark / Brand)	Intangible Assets (Goodwill)	Technical and Marketing Knowhow	Total
Gross Block (Cost or Deemed Cost)	SCHOOL SAMPOR					
	10/00/56/2	-10-0-0	00000	1000	0000	5001420
Balance at 31st March, 2023	1,290	149	3,752	23	610	5,823
Additions					•	
Deletion	8.		81	- 1	**	*
Disposals / Written Off /	1 1					
Adjustment	5		5		- 8	
Balance at 30th June, 2023	1,290	149	3,752	23	610	5,823
Accumulated Amortisation and Impairment: Balance at 31st March, 2023 Amortisation for the period Deletion Disposals / Written Off / Adjustment	816 34,54,415 -	140 13,045 -	2,741 1,55,76,678 -	1 53,508	304 23,86,323	4,001 2,14,83,969
Balance at 30th June, 2023	34,55,231	13,186	1,55,79,418	53,509	23,86,625	2,14,87,970
Carrying amounts of : Balance at 31st March, 2023	474	8	1,012	22	306	1,822
Balance at 30th June, 2023	(34,53,941)	(13,037)	(1,55,75,666)	(53,486)	(23,86,017)	(2,14,82,147)

Particulars	As at 30th June,	As at 31st March,
	2023	2023
Opening balance	112	151
Capitalised		(47)
Additions during the period		300
Disposals / Written Off / Adjustment	-	8
Closing Balance	112	112



## Lyka Labs Limited

## Notes to the Provisional Standalone Financial Statements for the Quarter Ended 30th June, 2023

Particulars	As at 30th	June, 2023	As at 31st March, 2023	
	No of Shares/units	Amount	No of Shares/units	Amount
Investments :				
Investments in Equity Shares of Subsidiaries (Unquoted)				
(At cost):				
(i) Equity Shares of ₹ 10 each fully paid up in Lyka BDR	1,46,74,995	1,469.05	1,46,74,995	1,469
International Ltd				
(ii) Equity Shares of ₹ 10 each fully paid up in Lyka Exports	53,83,636	1,771.25	53,83,636	1,771
Ltd	100000000000000000000000000000000000000	104944 (0459 (01)	35450049300001	
Total		3,240.30		3,240.30

Particulars	As at 30th	As at 31st March, 2023		
	No of Shares/units	Amount	No of Shares/units	Amount
Investments at FVTPL :				
Investments in Mutual Fund :	1 1			
Debt Mutual Fund	1 1			
Birla Sun Life Plus Collection	12.664	0.05	0.000	0
HDFC Liquid Fund Post IPO Collection	18.154	0.80	0.000	1
Total		0.84		0.84



Total

	Other Financial Assets		[₹ in takt
	Particulars	As at 30th June,	As at 31st March
	(Unsecured, considered good)	2023	2023
	Security Deposit	605.16	593.85
	Others - Deposit with Drug Price Equalisation Account	1,032.45	1,037.49
	Total	1,637.61	1,626.34
	Other Non - Current Assets		(¶ in lakt
	Particulars	As at 30th June,	As at 31st March
	(Unsecured, considered good)	2023	2023
	Capital Advances	35.76	8.83
	Balance with Government Authorities	94.53	94.3
	Total	130.29	103.17
80	Non - Current Tax Assets		(f in lak)
	Particulars	As at 30th June,	As at 31st March
		2023	2023
	Advence Tax and Tax deducted at source	504.51	511.09
	Total	504.51	511.08
		307.32	23.400
9	Inventories Particulars	As at 30th June,	(4 in lak) As at 31st March.
	Fa ULUMS	2023	2023
	activation of the second control of the seco	2000	0222
	Raw Materials (Refer Note No. 40) Packing Material (Refer Note No. 40)	247.86 262.85	228.84 259.06
	Work-in-Progress	104.40	70.81
	Finished Goods	213.97	135.25
	Total	829.08	693.96
	Trade Receivables		(Kin lak)
100	Particulars	As at 30th June,	As at 31st March,
	6 testini resul	2023	2023
	(Unsecured) Considered Good	2,049.98	1,715.97
	Considered Doubtful	35.90	34.50
	Less: Provision for Expected Credit Loss	(35.90)	(34.50
	Total	2,049.98	1,715.97
	Cash and Cash Equivalents		(Kin lakh
	Particulars	As at 30th June,	As at 31st March,
1	(A) Cash and Cash Equivalents	2023	2023
	Balances with Banks	28.18	50.39
	Cash on hand	15.43	7.39
	(B) Bank Balances other than Cash and Cash Equivalents Deposits with Banks (Lien against GD) (Nefer Note No. 21)	462.34	811.79
	Total	505.95	869.57
		1 30000	1.0830
1	Current Loans Particulars	As at 30th June.	As at 31st March.
	2017(5)(200)	2023	2023
	(Unsecured, considered good) Loan to Employees	7.57	7.44
	Loan to Subsidiaries	226.00	554.00
	Total	233.57	561.44
	TOCH TO THE TOTAL THE TOTAL TO	423.27	302.44
1	Other Current Financial Assets Particulars	As at 30th June,	As at 31st March.
	rarikulas	2023	2023
	(Unsecured, considered good)		12.2
1	Deposits Others	22.83 83.72	21.94 170.85
١	500480	10000	100.00
A	Total	106.55	192.79
	Other Current Assets	As at 10th June,	As at 11st March
	Particulars	As at 10th June, 2023	2023
		F (	
	Trade Advances Prepaid Expenses	34.21 62.79	12.98 51.19
J		- 00-72	1000000

300.83

15 Share Capital (₹ in lakh)

Particulars	As at 30th	June, 2023	As at 31st M	arch, 2023
	Number of shares	Amount (₹)	Number of shares	Amount (₹)
Authorised	1000000			
Equity Shares of ₹ 10/- each	4,80,00,000	4,800.00	4,80,00,000	4,800.00
Redeemable Preference Shares of ₹ 100/- each	2,00,000	200.00	2,00,000	200.00
	4,82,00,000	5,000.00	4,82,00,000	5,000.00
Issued, Subscribed and Fully Paid	0.0000000000000000000000000000000000000	(2-7*0*) 2-5	- 2003/4/2009	
Equity Shares of ₹ 10/- each	3,30,90,000	3,309.00	3,06,90,000	3,069.00
Redeemable Preference Shares of ₹ 100/- each	1,08,570	108.57	1,08,570	108.57
Total	3,31,98,570	3,417.57	3,07,98,570	3,177.57

#### 15.1 Rights, preferences and restriction attached to equity shares:

The Company has only one class of equity shares having par value of ₹ 10 per share. Each holder of equity share is entitled to one vote per share.

In the event of liquidation of the Company, the holders of the equity shares will be entitled to receive remaining assets of the Company after distribution of all preferential amounts. The distribution will be in the proportion to the number of equity shares held by the shareholders.

During the period ended 30th June 2023, Company has allotted 24,00,000 Equity shares to IPCA Laboratories Ltd at a price of Rs. 139.50 (including premium), hence our equity capital and securities premium shall stand increased.

15.2 Reconciliation of number of shares outstanding as at the beginning and end of the period

Particulars	As at 30	th June, 2023	As at 31st March, 2023		
	Equity Shares	Preference Shares	Equity Shares	Preference Shares	
Balance as at the beginning of the period Add : Issued during the period	3,06,90,000 24,00,000	1,08,570	2,86,90,000 20,00,000	1,08,570	
Balance as at the end of the period	3,30,90,000	1,08,570	3,06,90,000	1,08,570	

15.3 Details of Shares held by the shareholders holding more than 5% shares in the Company

Name of the shareholders	As at 30th	June, 2023	As at 31st March, 2023	
\$45.009.000000000000000000000000000000000	No of Shares held	% of Shares	No of Shares held	% of Shares
Equity Shares of ₹ 10/- each	1 1			
Ipca Laboratories Limited	1,20,24,923	36.34%	96,24,923	31.36%
Nehal Narendra Gandhi	22,65,082	6.85%	22,65,082	7.38%
10% Cumulative Redeemable Preference Shares Dr. D. B. Parikh	1,08,570	100.00%	1,08,570	100.00%



15.4 Details of shares held by promoter / promoter group

Name of the promoter /	Annual Control of the	1000 - 100 -	As at 30th June,	2023	Secret Secret
promoter group	No. of shares at the beginning of the period	Change during the period	No. of shares at the end of the period	% of Total shares	% Change during the period
Equity Shares of ₹ 10/- each					
Kunal Narendra Gandhi	10,69,152		10,69,152	3.23%	0.009
Nehal Narendra Gandhi	22,65,082	-	22,65,082	6.85%	0.009
Narendra Ishwarlal Gandhi		1 8	A 1 1 2 1 1 1 1 1 1 1 1 1 1 1 1 1 1 1 1	0.00%	0.009
Narendra Ishwarlal Gandhi HUF	13,50,000	-	13,50,000	4.08%	0.009
Enai Trading & Investment Pvt. Ltd.	9,93,827	-	9,93,827	3.00%	0.009
Bhawna Godha	6,000	-	6,000	0.02%	0.009
Neetu Godha	10,000	-	10,000	0.03%	0.009
Usha Premchand Godha	10,686		10,686	0.03%	0.009
Premchand Godha	10,900		10,900	0.03%	0.00%
Pranay Godha	3,00,000	-	3,00,000	0.91%	0.009
Lyka Generics Limited	12,100		12,100	0.04%	0.009
Ipca Laboratories Limited	96,24,923	24,00,000	1,20,24,923	36.34%	24.94%

Name of the promoter /			As at 31st March,	2023	
promoter group	No. of shares at the beginning of the period	Change during the period	No. of shares at the end of the period	% of Total shares	% Change during the period
Equity Shares of ₹ 10/- each					
Kunal Narendra Gandhi	10,18,376		10,18,376	3.32%	0.00%
Nehal Narendra Gandhi	11,57,453	-	11,57,453	3.77%	0.00%
Narendra Ishwarlal Gandhi	11,67,629	-	11,67,629	3.80%	0.00%
Narendra Ishwarlal Gandhi HUF	14,00,776	-	14,00,776	4.56%	0.00%
Enai Trading & Investment Pvt. Ltd.	9,93,827		9,93,827	3.24%	0.00%
Bhawna Godha	6,000	-	6,000	0.02%	100.00%
Neetu Godha	10,000	4	10,000	0.03%	100.00%
Usha Premchand Godha	10,686	-	10,686	0.03%	100.00%
Premchand Godha	10,900	1	10,900	0.04%	100.00%
Pranay Godha Lyka Generics Limited (formerly	3,00,000	-	3,00,000	0.98%	100.00%
known as Lyka Animal Healthcare Limited) Ipca Laboratories Limited-Buyback	12,100		12,100	0.04%	100.00%
Account Operated by Ms Arihant Capital Markets Ltd	76,24,463		76,24,463	24.84%	100.00%



16 Other Equity (₹ in lakh)

Particulars	As at 30th June, As at 31st 2023 202		
Capital Reserve	50.68	50.68	
Securities Premium Account	15,441.97	12,333.97	
General Reserve	625.30	625.30	
Retained Earning	(10,355.24)	(10,180.07	
Money Received against Share Warrants	906.75	1,743.75	
Total	6,669.46	4,573.64	

#### 16.1 Nature of Reserves:

#### Capital Reserves

The Capital reserve is created from the of forfeiture of equity warrants and receipts of subsidy for setting up the factories in backward areas for performing research on critical medicines for the betterment of the society.

#### Securities Premium

Securities Premium account comprises of the premium on issue of shares. The reserve is utilised in accordance with the specific provision of the Companies Act, 2013.

#### **General Reserves**

The General reserve is used from time to time to transfer profits from retained earnings for appropriation purposes. As the General reserve is created by a transfer from one component of equity to another and is not an item of other comprehensive income, items included in the General reserve will not be reclassified subsequently to the statement of profit and loss.



Non Current Borrowings Particulars	As at 30th June,	(* in lakh) As at 31st March,
T to security	2023	2023
Unsecured Loan:		
10% Redeemable Preference Shares of ₹ 100/- each	107.76	107.76
Loans and Advances from related parties	3,737.50	6,232.50
Total	3,845.26	6,340.26

Other Non-current Financial Liabilities (₹		(₹ in lakh)
Particulars	As at 30th June, 2023	As at 31st March, 2023
Security Deposit Interest Accured but not due on Borrowings	108.83 0.81	85.83 0.81
Total	109.64	86.64

Lease Liabilities		(₹ in lakh)
Particulars	As at 30th June, 2023	As at 31st March, 2023
Lease Liabilities - Non Current Lease Liabilities - Current	208.06 63.07	208.06 84.45
Total	271.12	292.51

Non Current Provisions		(₹ in lakh)
Particulars	As at 30th June, 2023	As at 31st March, 2023
Employee Benefits: Provision for Leave Encashment Provision for Gratuity	55.28 147.59	54.61 157.98
Total	202.87	212.59

Deferred Tax Liabilities (net)		(* in lakh)
Particulars	As at 30th June, 2023	As at 31st March, 2023
Deferred Tax Liabilities	379.09	398.88
Total	379.09	398.88



		What is not the second
21	Current	Borrowings
	SCHOOL STATE	DOLLO MILITED

(₹ in lakh)

Particulars	As at 30th June, 2023	As at 31st March, 2023
Secured Loans:	1	)
From Bank	1 1	
Loans repayable on demand (Secured Against Fixed Deposits with	164.22	321.39
AU Small Finance Bank) (Refer Note No. 11)		
From Others		
Current Maturities of Long-Term Borrowings		
Unsecured:	171,000,000	
Loans and Advances from related parties	447.50	442.50
Total	611.72	763.89

22 Trade Payables

(₹ in lakh)

Particulars	As at 30th June, 2023	As at 31st March, 2023
(i) Total outstanding dues of Micro Enterprises and Small Enterprises (ii) Total outstanding dues of Creditors other than Micro Enterprises and Small Enterprises	438.05 680.52	449.12 373.82
Total	1,118.57	822.94



23	Other (	Current	<b>Financial</b>	Liabilities

(₹ in lakh)

Particulars	As at 30th June, 2023	As at 31st March, 2023
Current Maturities of Long-Term Debt :	393594766	-20.0000
Debentures - Privately Placed Non Convertible	13.00	13.00
Fixed Deposits	33.53	34.23
Interest Accrued and due	26.36	248.17
Employee dues	179.27	171.51
Payable Against Acquisition		86.23
Creditors for:		
Expenses	167.20	167.61
Capital Expenditure	2.31	8.47
Trade Acceptances		5000
Other Outstanding Liabilities	307.89	338.85
Total	729.55	1,068.07

24 Other Current Liabilities

(₹ in lakh)

Other current babilities		(x in takn)
Particulars	As at 30th June, 2023	As at 31st March, 2023
Other Payables:		
Statutory dues	84.91	68.48
Advance from Customers	47.34	71.65
Advance Received for Sale of Assets	-	
Total	132.25	140.13

Current Provisions		(3 in lakh)
Particulars	As at 30th June, 2023	As at 31st March, 2023
Employee Benefits:		
Provision for Bonus	33.41	28.24
Provision for Gratuity	62.86	64.43
Provision for Leave Encashment	24.49	24.49
Provision for Superannuation		
Total	120.76	117.16



Revenue from Operations (₹		(₹ in lakh)
Particulars	For the Quarter Ended 30th June, 2023	For the Year Ended 31st March, 2023
Sale of Products	2,057.14	7,631.07
Total	2,057.14	7,631.07

27 Other Operating Revenue (飞 in lakh) **Particulars** For the Quarter For the Year Ended Ended 30th June, 31st March, 2023 2023 Processing Charges Received 44.62 226.85 Export Incentives 10.74 36.70 Royalty 64.22 11.20 Commission Income 61.54 Other Operating Income 38.88 Total 66.56 428.19

Other Income (₹ in lakh) **Particulars** For the Quarter For the Year Ended Ended 30th June, 31st March, 2023 2023 Interest from Banks on Deposits 11.68 88.98 Other Interest 18.25 132.27 2.69 14.92 Rent Received 35.95 Foreign Exchange Fluctuation 8.95 Miscellaneous Income 1.26 73.04 ECL Provision Income Total 42.83 345.16

29 Cost of Material Consumed (₹ in lakh) **Particulars** For the Quarter For the Year Ended Ended 30th June, 31st March, 2023 2023 487.91 Opening stock of raw material and packing material 733.09 Add: Purchases 632.22 2,062.39 Less: Closing stock of raw material and packing material (510.71)(487.91)2,307.57 Total 609.42



trade(a)-(b)

#### 30 Changes in Inventories of Finished Goods, Work-in-Progress and Stock-in-Trade (₹ in lakh) For the Quarter **Particulars** For the Year Ended Ended 30th June, 31st March, 2023 2023 As at the beginning of the period: Finished Goods 135.25 46.56 Work-in-Progress 70.81 38.79 Total Opening Stock (a) 206.05 85.33 As at the end of the period: Finished Goods 213.97 135.25 70.81 Work-in-Progress 104.40 Total Closing Stock (b) 318.37 206.06 Net decrease in Finished Goods, work-in-progress and stock in (112.31)(120.73)

Employee Benefit Expenses		(₹ in lakh
Particulars	For the Quarter Ended 30th June, 2023	For the Year Ended 31st March, 2023
Salaries and Wages Contribution to Provident and Other Funds	508.59	1,522.72
Provident / ESI Fund	23.65	79.38
Provision for Gratuity	6.68	33.99
Provision for Leave Encashment	5.25	17.29
Staff Welfare Expenses	22.40	94.92
Total	566.57	1,748.30

Particulars	For the Quarter Ended 30th June, 2023	For the Year Ended 31st March, 2023
Interest Expenses on:		
Borrowings From Banks:		
Working Capital	6.74	29.82
Borrowing Others:		
Bill Discounting charges	8	2.33
Bank Charges	2.40	10.44
Term Loans	- 1	38.44
Others	125.80	1,075.98
Total	134.94	1,157.00



33 Other Expenses (₹ in lakh)

Other Expenses	20 20 20 20 20 20 20 20 20 20 20 20 20 2	(₹ in laki
Particulars	For the Quarter	For the Year Ended
	Ended 30th June,	31st March, 2023
	2023	DAMES TO THAT IS COME FOR THE
Consumption of Stores and Spare Parts	6.24	31.36
Power and Fuel	92.01	356.95
Processing Charges	77377	34.24
Rent Including Lease Rentals	40.48	144.64
Repairs and Maintenance - Buildings	0.99	25.69
Repairs and Maintenance - Machinery	20.56	103.43
Repairs and Maintenance - Others	8.13	35.71
Insurance	6.41	29.73
Rates and Taxes	4.26	24.36
Commission & Discount	26.25	21.47
Communication Expenses	1.94	7.33
Travelling and Conveyance	62.40	169.08
Advertisement and Sales Promotion	12.83	22.48
Legal and Professional Charges	32.68	191.08
Payments to Auditors (Refer Note No.52)	4.87	19.50
Factory Expenses	12.95	50.41
Fees & Subscription	7.25	63.20
Security Service Expenses	10.67	33.12
Laboratory Chemicals & Expenses	24.22	222.71
Printing & Stationery	10.17	17.16
Miscellaneous Expenses	23.97	76.86
ECL Provision Expenses	1.39	12.13
Directors Fees	3.20	11.90
Freight & Forwarding	30.19	140.12
Total	444.07	1,844.63

34	Exceptional Items (*		(代 in lakh)
	Particulars	For the Quarter Ended 30th June, 2023	For the Year Ended 31st March, 2023
	Sales Tax Paid		10.11
	Other Balance / Claims Written Off / Written Back	0.00	12.61
	Loss on Sale of Office Premises / Land		683.61
	Lance of Sale of Manage Sale		2.20

 Loss on Sale of Motor Car
 3.26

 CWIP Written Off - Intangible

 Fixed Assets Discarded
 7.83

 Total
 0.00
 717.41





## D. KOTHARY & CO. Chartered Accountants

Independent Auditor's Review Report on the Quarterly Unaudited Standalone Financial Results of the Company Pursuant to the Regulation 33 of the SEBI (Listing Obligations and Disclosure Requirements) Regulations, 2015, as amended

Review Report to The Board of Directors Lyka Exports Limited

- We have reviewed the accompanying statement of unaudited standalone financial results of Lyka Exports Limited (the "Company") for the quarter ended June 30, 2023 (the "Statement") attached berewith, being submitted by the Company pursuant to the requirements of Regulation 33 of the SEBI (Listing Obligations and Disclosure Requirements) Regulations, 2015, as amended (the "Listing Regulations").
- The preparation of the Statement in accordance with the recognition and measurement principles laid down in Indian Accounting Standard 34, (Ind AS 34) "Interim Financial Reporting" prescribed under Section 133 of the Companies Act, 2013, as amended, read with relevant rules issued thereunder and other accounting principles generally accepted in India, read with the Circular is the responsibility of the Company's management and has been approved by the Board of Directors of the Company. Our responsibility is to express a conclusion on the Statement based on our review.
- We conducted our review of the Statement in accordance with the Standard on Review Engagements (SRE) 2410, "Review of Interim Financial Information Performed by the Independent Auditor of the Entity" issued by the Institute of Chartered Accountants of India. This standard requires that we plan and perform the review to obtain moderate assurance as to whether the Statement is free of material misstatement. A review is limited primarily to inquiries of company personnel and analytical procedures applied to financial data and thus provide less assurance than an audit. A review is substantially less in scope than an audit conducted in accordance with Standards of Auditing and consequently does not enable us to obtain assurance that we would become aware of all significant matters that might be identified in audit. Accordingly, we do not express an audit opinion.
- 4. Based on our review conducted as above, nothing has come to our attention that causes us to believe that the accompanying Statement, prepared in accordance with the recognition and measurement principles laid down in the applicable Indian Accounting Standards (Ind AS') specified under Section 133 of the Companies Act, 2013 as amended, read with relevant rules issued thereunder and other recognized accounting practices and policies has not disclosed the information required to be disclosed in terms of the Listing Regulations, read with the Circular, including the manner in which it is to be disclosed, or that it contains any material misstatement.

For D. Kothary & Co.

Chartered Accountants Firm Redistration No. 105335V

Mehul N. Patel

Partner

Membership No. 132650

UDIN: 23132650BGPYCE3033

Place: Mumbai Date: 14th July, 2023

## Lyka Exports Limited Balance Sheet as at 30th June, 2023

(Amount In ₹) Notes As at 30th June, 2023 As at 31st March, 2023 **Particulars** ASSETS Non-Current Assets (a) Property, Plant and Equipment 3 1,21,27,350 1.26,00,474 (b) Intangible assets 4 1,21,62,148 1,29,44,317 (c) Financial Assets (i)Investments 5 3,98,794 3,98,794 (iii) Other Financial Assets 6 45,000 45,000 (f) Other Non Current Assets 7 (g) Non Current Tax Assets 8 7.15,490 5,65,490 2,54,48,782 2,65,54,075 **Current Assets** (a) Financial Assets (ii) Trade Receivables 9 16,20,000 10,80,000 (iii) Cash and Cash Equivalents 2,98,92,404 10 28,93,798 (iv) Loans 11 2,95,23,401 4,68,479 (c) Other Current Assets 12 1,84,763 35,164 (d) Current tax Assets 13 20,74,033 15,51,024 3,62,95,995 3,30,27,070 Total Assets 6,17,44,778 5,95,81,146 **EQUITY AND LIABILITIES** Equity (a) Equity Share capital 14 7,39,54,240 7,39,54,2:10 (b) Other Equity 15 (2,72,87,356)(2.87,04,980)4,66,66,884 4,52,49,260 LIABILITIES Non-Current Liabilities (a) Financial Liabilities (i) Borrowings 16 8.09,506 38,59,320 (ii) Other Financial Liabilities 21.00.000 17 21,00,000 6,36,276 (b) Provisions 18 6,36,276 (C) Deferred tax Liabilities(net) 19 27,22,945 15,29,832 62,68,727 81,25,428 **Current Liabilities** (a) Financial Liabilities (i) Borrowings 20 51,55,071 27,74,456 21 (ii) Trade Payable (iii) Other Financial Liabilities 22 32,23,425 30,83,083 (b) Other Current Liabilities 23 3,05,011 2,79,495 (c) Provisions 24 1,25,660 69,425 88,09,167 62,06,459 **Total Equity and Liabilities** 6,17,44,778 5,95,81,146

> For and on behalf of the Board of Directors of Lyka Exports Limited

Yogesh B. Shah

MUMBAI

Narendra C. Rathod

Chairman

Director

Date: 14th July,2023

Place : Mumbal

DIN: 06396150

DIN: 09719860

# Lyka Exports Limited Standalone Statement of Profit and Loss for the Quarter Ended 30th June 2023

The state of the s			(Amount in ₹)
Particulars	Notes	Quarter Ended 30th June, 2023	For the Year Ended 31st March, 2023
INCOME			
Income from Operations	28		4,23,21,216
Other Operating Income	29	45,00,000	1,00,90,088
		45,00,000	5,24,11,304
Other Income	30	7,88,737	28,17,651
Total Income	0.000	52,88,737	5,52,28,955
EXPENSES			
Cost of Materials Consumed	31		(*)
Purchases of Stock-in-Trade			4,03,05,056
Changes in Inventories of Finished Goods, Work in	32		549504004010
Progress and Stock in Trade	32		
Employee Benefits Expense	31	8,98,884	40,08,582
Finance Costs	32	1,68,180	21,14,926
Depreciation and Amortization Expense	3 & 4	12,55,293	59,72,113
Other Expenses	33	3,55,642	24,49,544
Total Expenses		26,77,999	5,48,50,021
(Loss) before Exceptional items		26,10,738	3,78,934
Exceptional items	34	-	37,46,048
(Loss) before tax		26,10,738	(33,67,114)
Prior Period Adjustments (Net)			
Tax Expense: Deferred Tax		3,89,134	(16,68,696)
Current /Earlier Year Tax	1	8,03,980	(10,08,090)
Profit / (Loss) for the year		14,17,624	(16,98,418)
Other Comprehensive Income		14,17,024	(10,30,410)
Items that will not be reclassified to profit or loss			
Remeasurement of defined benefit plans (net of tax)			(80,947)
Fair Value Changes of Investments in Equity Shares		2	3,09,434
Total Other Comprehensive Income		-	2,28,487
Total Comprehensive Income for the year		14,17,624	(14,69,930)
Earnings per share (of Rs. 10 /- each):	1	= 45,0451	1-3
Basic / Diluted	0	0.19	(0.23)

Place: Mumbai

Date: 14th July,2023

For and on behalf of the Board of Directors Lyka Exports Limited

> Yogesh B, Shah Chairman

DIN: 06396150

Narendra C. Rathod Director

DIN: 09719860

## Notes to the Consolidated Financial Statements for the Quarter Ended June, 2023

### 3 Property Plant and Equipment

Carrying amounts of :		(Amount In ₹)	
Particulars	As at 30th June, 2023	As at 31st March, 2023	
Buildings	85,779	86,412	
Plant and Machinery Vehicles	1,20,41,571	1,25,14,062	

				(Amount In ₹)
Particulars	Buildings	Plant and Machinery	Vehicles	Total
Gross Block (Cost or Deemed Cost): Balance at 31st March, 2023 Disposals	1,60,050	1,59,188	1,59,26,350	1,62,45,588
Balance at 30th June, 2023	1,60,050	1,59,188	1,59,26,350	1,62,45,588
Accumulated Depreciation and Impairment : Balance at 31st March, 2023 Depreciation for the year Disposals	73,638 633	1,59,188	34,12,288 4,72,491	36,45,114 4,73,124
Balance at 30th June, 2023	74,271	1,59,188	38,84,779	41,18,238
Carrying amounts of : Balance at 31st March, 2023	86,412		1,25,14,062	1,26,00,474
Balance at 30th June, 2023	85,779		1,20,41,571	1,21,27,350

# Lyka Exports Limited Notes to the Consolidated Financial Statements for the Quarter Ended June, 2023

#### 4 Intangible Assets

Carrying amounts of : Balance at 31st March, 2023

Balance at 30th June, 2023

Carrying amounts of :		(Amount In ₹)
Particulars	As at 30th June, 2023	As at 31st March, 2023
Intangible Assets (Trade Mark/Brand)	1,21,62,148	1,60,72,993
g v		(Amount In ₹)
Particulars	Intangible Assets (Trade Mark/Brand)	Total
Gross Block (Cost or Deemed Cost) : Balance at 31st March, 2023	2,38,50,000	2,38,50,000
Balance at 30th June, 2023	2,38,50,000	2,38,50,000
Accumulated Amortisation and Impairment : Balance at 31st March, 2023 Amortisation for the year	1,09,05,683 7,82,169	1,09,05,683 7,82,169
Balance at 30th June, 2023	1.16.87.852	1.16.87.852

1,60,72,993

1,21,62,148

1,60,72,993

1,21,52,148

## Notes to the Financial Statements for the quarter ended 30th June, 2023

Particulars	As at 30th Ju	As at 30th June, 2023		As at 31st March, 2023	
	No of Shares / units	Amount	No of Shares / units	Amount	
Investments: (a) Investments in Equity Shares (Unquoted) (At cost): (i) Equity Shares of Rs. 100 each fully paid up in Janata Sahakari Bank Ltd	10	1,000	10	1,000	
(b) Other Investments (Quoted) - FVTPL: Equity Shares of Rs. 10 each fully paid up in Paramount Printpackaging Ltd	10,000	8,200	10,000	8,200	
Equity Shares of Rs. 10 each fully paid up in Themis Medicare Ltd	334	3,89,594	334	3,89,594	
	10.344	3.98.794	10.344	3.98.794	



Non- current Loans		(Amount In ₹)
Particulars	As at 30th June, 2023	As at 31st March, 2023
Loans and Advances to Others	*	
Total		

Other Non- current Financial Assets			(Amount In ₹)
	Particulars	As at 30th June, 2023	As at 31st March, 2023
(Unsecured, considered good Security Deposit Others - Deposit with Drug Pr	W 40 W 90 W	45,000	45,000
Total		45,000	45,000

Other Non-Current Assets			(Amount in ₹)
	Particulars	As at 30th June, 2023	As at 31st March, 2023
(Unsecured, considered good) Capital Advances		-	
Total			

Non-Current Tax Assets			(Amount In ₹)
	Particulars	As at 30th June, 2023	As at 31st March, 2023
Advance Tax and Tax ded	lucted at source	7,15,490	5,65,490
Total		7,15,490	5,65,490

Deferred Tax Assets /		FY 2023-24			FY 2022-23		
(Liabilities) in relation to:	Opening Balance	Recognised in Profit or Loss	Closing Balance	Opening Balance	Recognised in Profit or Loss	Closing Balance	
ECL Provisions Property, Plant and	32,999 (32,31,527)	16,68,696	32,999 (15,62,831)	32,999 (3,67,195)	- (28,64,332)	32,999 (32,31,527)	
Equipment Total	(31,98,528)	16,68,696	(15,29,832)	(3,34,196)	(28,64,332)	(31,98,528)	

Part	culars	As at 30th June, 2023	As at 31st March 2023
Raw Materials Packing Material Work-in-Progress Finished Goods	4º ORTS		:
Total	( INGMU!!)		

0.20	200				
47	Trad	m E	Sac.	diam'r.	Inc
10	117290	100	CECH	IVAD	100

Particulars	As at 30th June, 2023	As at 31st March, 2023
(Unsecured) Considered Good	16,20,000	10,80,000
Total	16,20,000	10,80,000

13 Cash and Cash Equivalents

	(Amount In ₹)
ie,	As at 31st March, 2023
11 87	2,13,82,017 387

Particulars	As at 30th June, 2023	As at 31st March, 2023
(A) Cash and Cash Equivalents		1000 AND 3000
Balances with Banks	28,83,411	2,13,82,017
Cash on hand	387	387
(B) Bank Balances other than Cash and Cash Equivalents		
Deposits with Banks held as margin money including interest accrued	10,000	85,10,000
Total	28,93,798	2,98,92,404

F #	mou		- 30
1.64	ALC: FOR IT	10.50	un «ci

Current Loans		(Amount In <
Particulars	As at 30th June, 2023	As at 31st March, 2023
(Unsecured, considered good) Loan to Employees Loan to Related Party	74,124 2,94,49,277	74,124 3,94,355
Total	2,95,23,401	4,68,479

15 Other Current Financial Assets

- 4				Wash	-
- 1	-Car	m ma	int	III D	<b>30</b> 1
٠,					~ /

Particulars	As at 30th June, 2023	As at 31st March, 2023
(Unsecured, considered good) Others		
Total		

42.0					
LA	mai	tim?	1m	*1	

Other Current Assets		(Amount In ₹)
Particulars	As at 30th June, 2023	As at 31st March, 2023
Trade Advances Prepaid Expenses	1,84,763	35,164
Total	1,84,763	35,164

17 Current Tax Assets

Transport in 21	3	n.K	nt I	Amou	3
-----------------	---	-----	------	------	---

Particulars	As at 30th June, 2023	As at 31st March, 2023
Advance Tax Paid TDS and TCS Receivable	3,70,000 17,04,033	3,70,000 11,81,024
Total	20,74,033	15,51,024

#### Notes to the financial statement for the quarter ended 30th June'2023

18 Share Capital (Amount In ₹)

Particulars	As at 30th	As at 30th June, 2023		As at 31st March, 2023	
	Number of shares	Amount (₹)	Number of shares	Amount (९)	
Authorised	Account visitor		3.300.000.00000141	20242000000000000000000000000000000000	
Equity Shares of Rs. 10/- each	90,00,000	9,00,00,000	90,00,000	9,00,00,000	
	90,00,000	9,00,00,000	90,00,000	9,00,00,000	
Issued, Subscribed and Fully Paid	30000000	10-VIVE 100-VIV	Z 1722720232		
Equity Shares of Rs. 10/- each	73,95,424	7,39,54,240	73,95,424	7,39,54,240	
Total	73,95,424	7,39,54,240	73,95,424	7,39,54,240	

#### 18.1 Rights, preferences and restriction attached to equity shares :

The Company has only one class of equity shares having par value of Rs. 10 per share. Each holder of equity share is entitled to one vote per share.

In the event of liquidation of the Company, the holders of the equity shares will be entitled to receive remaining assets of the Company after distribution of all preferential amounts. The distribution will be in the proportion to the number of equity shares held by the shareholders.

18.2 Reconciliation of number of shares outstanding as at the beginning and end of the year (Amount In ₹)

Particulars	As at 30th June, 2023		As at 31st March, 2023	
	Equity Shares	Preference Shares	Equity Shares	Preference Shares
Balance as at the beginning of the Year	73,95,424		73,95,424	
Balance as at the end of the Year / Period	73,95,424		73,95,424	-

18.3 Details of Shares held by the Shareholders holding more than 5% shares in the Company (Amount In ₹)

Name of the shareholders	As at 30th	June, 2023	As at 31st N	March, 2023
	No of Shares held	% of Shares	No of Shares held	% of Shares
Equity Shares of Rs. 10/- each				
Lyka Labs Limited	53,83,636	72.80%	53,83,636	72.80%
Enai Trading & Investment Pvt. Ltd.	3,85,600	5.21%	3,85,600	5.21%
M.J.Desai		0.00%	4,36,800	5.91%
P.C.Shah	1,000	0.01%	4,36,800	5.91%
Kunal N. Gandhi	4,63,440	6.27%	27,140	0.37%
Nehal N. Gandhi	4,45,900	6.03%	9,600	0.13%

Particulars	As at 30th June, 2023	As at 31st March, 2023
Retained Earning	(2,72,87,356)	(13,36,36,981)
Securities Premium Account		10,63,66,660
Items of Other Comprehensive Income	(20)	
Total	(2.72.87.356)	(2.72.70.321)

## Notes to the financial statement for the quarter ended 30th June'2023

Non Current Borrowings		(Amount In ₹)
Particulars	As at 30th June, 2023	As at 31st March, 2023
Secured Loan: Finance Lease Obligations	8,09,506	38,59,320
Total	8,09,506	38,59,320

#### 21 Other Non-current Financial Liabilities

Particulars	As at 30th June, 2023	As at 31st March, 2023
Security Deposit	21,00,000	21,00,000
Total	21,00,000	21,00,000

### 22 Non Current Provisions

Particulars	As at 30th June, 2023	As at 31st March, 2023
Employee Benefits:		
Provision for Leave Encashment	3,51,341	3,51,341
Provision for Gratuity	2,84,935	2,84,935
Provision for Taxation		1.00
Total	6,36,276	6,36,276

23 Current Borrowings

Particulars	As at 30th June, 2023	As at 31st March, 2023
From Others Finance Lease Obligations	51,55,071	27,74,456
fotal	51,55,071	27,74,456

24 Trade Payables

Particulars	As at 30th June, 2023	As at 31st March, 2023
(i) Total outstanding dues of Micro Enterprises and Small Enterprises (ii) Total outstanding dues of Creditors other than Micro Enterprises and Small		:
Enterprises		
Total		

25 Other Current Financial Liabilities

Particulars	As at 30th June, 2023	As at 31st March, 2023
Employee dues	2,04,399	2,66,701
Creditors for: Expenses	6,48,567	3,83,421
Other Outstanding Liabilities	23,70,459	24,32,961
Total ORTS	32,23,425	30,83,083

26 Other Current Liabilities

Particulars	As at 30th June, 2023	As at 31st March, 2023
Other Payables : Statutory dues	3,05,011	2,79,495
Total	3,05,011	2,79,495

27 Current Provisions

Particulars	As at 30th June, 2023	As at 31st March, 2023
Employee Benefits : Provision for Gratuity Provision for Leave Encashment	48,236 77,424	25,736 43,689
Total	1,25,660	69,425

Notes to the Financial Statements for the quaeter ended 30th June, 2023

Revenue From Operations		(Amount In ₹)
Particulars	For the quarter ended 30th June, 2023	For the Year Ended 31st March, 2023
Sale of products		4,23,21,216
Total		4,23,21,216

Particulars	For the quarter ended 30th June, 2023	For the Year Ended 31st March, 2023	
Commission Received	45,00,000	1,00,90,088	
Total	45,00,000	1,00,90,088	

30 Other Income

Particulars	For the quarter ended 30th June, 2023	For the Year Ended 31st March, 2023	
Interest from Banks on Deposits Other Interest Miscellaneous Income	65,677 7,23,060	8,11,687 20,05,964	
Total	7,88,737	28,17,651	

31 Employee Benefit Expenses

Particulars	For the quarter ended 30th June, 2023	For the Year Ended 31st March, 2023
Salaries and Wages	8,36,808	37,18,263
Contribution to Provident and Other Funds :		
Provident / ESI Fund	5,841	41,551
Provision for Gratuity	22,500	68,929
Provision for Leave Encashment	33,735	1,79,639
Staff Welfare Expenses		
Total	8,98,884	40,08,382

32 Finance Costs

Particulars	For the quarter ended 30th June, 2023	For the Year Ended 31st March, 2023
Interest Expenses on :		V = - = = = = = =
Borrowings From Banks :		
Working Capital	15,839	6,18,944
Borrowing Others :	THE RESIDENCE	STORES
Bank Charges	59	1,732
Interest Expenses	1,52,282	8,68,043
Others		6,26,207
Total	1,68,180	21,14,926

33 Other Expenses

Particulars	For the quarter ended 30th June, 2023	For the Year Ended 31st March, 2023
Rent including Lease Rentals	82,500	4,58,852
Repairs and Maintenance - Buildings		4,34,492
Insurance	63,947	4,47,287
Rates and Taxes	2,500	27,745
Travelling and Conveyance	75,000	3,03,253
Advertisement and Sales Promotion	19,760	26,400
Legal and Professional Charges	13,850	2,91,511
Payments to Auditors (Refer Note No.52)	49,998	1,25,000
Miscellaneous Expenses	33,087	2,90,004
Directors Fees	15,000	45,000
Total	3,55,642	24,49,544

Particulars  Sales tax Paid Other Balance Writen Off Loss on Sale of Car Compounding Charges		For the quarter ended 30th June, 2023	12,22,452 (13,84,637) 16,77,771 22,30,461	
Total	W/ IIII		37,46,048	

	Consolidated Balanc	e Sheet a	s at 31st December, 20	22
				(₹ in laki
			Pre merger	Post Merger
Part	ticulars	Notes	As at 31st December,	As at 31st December,
		100.00	2022	2022
455	ETS	1		
Nor	-Current Assets	1 1		
(a)	Property, Plant and Equipment	3	4,708.44	4,708.44
(b)	Capital Work-In-Progress	3	1,456.01	1,456.0
(c)	Intangible Assets	4	1,849.06	1,849.0
	Intangible Assets Under Development	4	104.04	104.0
(e)	Financial Assets	1 1		
	(i) Investments	5	4.61	4.6
	(iii) Other Financial Assets	5 6 7	1,537.23	1,537.2
(f)	Other Non Current Assets		123.38	123.3
(g)	Non Current Tax Assets	8	632.03	632.03
			10,414.81	10,414.83
37.	rent Assets	20	AT OUT IVOID	
	Inventories	9	688.49	688.4
(b)	Financial Assets			•
	(() Investments	5	0.83	0.83
	(ii) Trade Receivables	10	1,863.93	1,863.9
	(iii) Cash and Cash Equivalents	11	1,644.58	1,644.5
	(iv) Loans	12	6.94	6.9
	(v) Other Financial Assets	13	293.66	293.60
	Other Current Assets	14	495.05	495.0
(d)	Assets Held for Sale	1 1	525.00	525.00
		1	5,518.47	5,518.47
Tota	al Assets		15,933.28	15,933.28
EQL	JITY AND LIABILITIES			
Equ	ity	1 1		
(a)	Equity Share Capital	15	2,869.00	2,915.27
(b)	Other Equity	16	(2,506.94)	(2,426.79
Equ	ity attributable to owners of the company		362.06	488.52
(c)	Non - Controlling Interest	16	21.04	(105.42
		1 [	383.10	383.10
Liab	pilities	1 1		
Nor	- Current Liabilities	1 1	- 1	
(a)	Financial Liabilities	1 - 1		
	(I) Borrowings	17	10,886.47	10,886.47
	(ii) Other Financial Liabilities	18	70.83	70.83
(b)	Provisions	19	333.96	333.96
(c)	Deferred Tax Liabilities (net)	20	366.47	366.47
		1	11,657.73	11,657.73
770	rent Liabilities	1 1		
(a)	Financial Liabilities	22	2.20200	550000
	(i) Borrowings	21	1,347.93	1,347.93
	(ii) Lease Liabilities	1 1		*
	(iii) Trade Payables due to :		400.00	400.00
	- Micro and Small Enterprise	22	409.35	409.35 389.80
	- Other than Micro and Small Enterprise	22	389.80	170000000
rus.	(iv) Other Financial Liabilities	23	861.79	861.79 790.51
(b)	Other Current Liabilities	24	790.51	737575
(c)	Provisions	25	93.08	93.08
		1 1	3,892.45	3,892.45
-	al Equity and Liabilities	1	15,933.28	15,933.28

This is an abridged prospectus containing the information pertaining to the unlisted company, Lyka Exports Limited ("LEL"), involved in the Scheme of Amalgamation of Lyka Exports Limited (the "Transferor Company" or the "Company") with Lyka Labs Limited (the "Transferee Company" or "LLL") and their respective shareholders ("Scheme of Amalgamation"), in the format specified for abridged prospectus as provided in SEBI Circular No. SEBI/HO/CFD/SSEP/CIR/P/2022/14 dated February 4, 2022 in accordance with SEBI Master Circular No. SEBI/HO/CFD/POD- 2/P/CIR/2023/93 dated June 20, 2023. This abridged prospectus should be read together with the Scheme of Amalgamation.

## THIS ABRIDGED PROSPECTUS CONTAINS 08 PAGES. PLEASE ENSURE THAT YOU HAVE RECEIVED ALL THE PAGES.

You may download the Scheme of Amalgamation from the website of Lyka Labs Limited and the stock exchanges where the equity shares of Lyka Labs Limited are listed i.e. www.nseindia.com and www.bseindia.com.

(Capitalised terms not defined herein shall have the meanings ascribed to them under the Scheme of Amalgamation)

#### LYKA EXPORTS LIMITED

CIN: U51100GJ1992PLC023975, Date of Incorporation: December 04, 1992

Registered Office	Corporate Office	Contact person	E-mail and Telephone	Website
Plot No C/4/10/B/2nd Floor		•	companysecretary@lykalabs.com	N.A.
Adarsh Industrial Complex Opp: S B I Ankleshwaer,	_	Chairman	Telephone: 022 -6611 2200	
Bharuch 393 002.				

#### NAME OF PROMOTERS OF TRANSFEROR COMPANY

- 1. Mr. Kunal Narendra Gandhi (Promoter)
- 2. Mrs. Nehal Narendra Gandhi (Promoter)
- 3. Late Mr. Narendra Ishwarlal Gandhi (Promoter)
- 4. Lyka Labs Limited (Promoter Group)
- 5. Enai Trading & Investment Pvt. Ltd. (Promoter Group)

DETAILS OF OFFER TO PUBLIC							
(Fresh/ OFS/	Size (by no.	(by no. of	Total Issue Size (by no. of	Under	Sha	re Reserva	ntion
,	by amount		shares or by amount in Rs.)	6(1)/6(2)	QIB	NII	RII
Not applicable							

OFS: Offer for Sale

#### DETAILS OF THE SCHEME OF AMALGAMATION AND LISTING

#### **DETAILS OF THE SCHEME OF AMALGAMATION**

Scheme of Amalgamation of Lyka Exports Limited (the "Transferor Company") with Lyka Labs Limited (the "Transferee Company") and their respective shareholders under Sections 230 to 232 and other applicable provisions of the Companies Act, 2013 (the "Act") (hereinafter referred to as the "Scheme" / "Scheme of Amalgamation") is proposed.

The Scheme provides for (i) amalgamation of the Transferor Company with the Transferee Company; (ii) cancellation of equity shares of Transferor Company to the extent held by Transferee Company; and (iii) allotment of equity shares of the Transferee Company to the shareholders of the Transferor Company in the proportion of equity shares held by them in the Transferor Company.

The Appointed Date of the Scheme means April 01, 2022, or such other date as may be approved by the Hon'ble NCLT. The Effective Date of the Scheme means the last of the dates on which the certified or authenticated copies of the orders of the National Company Law Tribunal sanctioning the Scheme are filed with the respective Registrar of Company by the Transferor Company and by the Transferoe Company.

The Scheme shall be effective from the Appointed Date but shall be operative from the Effective Date.

#### Rationale for the Scheme:

The Transferee Company is holding stake directly in the Transferor Company and as the Transferor Company and Transferee Company's business activities are similar and complement each other, and to achieve *inter-alia* economies of scale and efficiency, the amalgamation of the Transferor Company is being undertaken. The amalgamation of the Transferor Company with the Transferee Company would *inter alia* have the following benefits:

- (a) Greater integration and greater financial strength and flexibility for the amalgamated entity, which would result in maximising overall shareholder value, and will improve the competitive position of the combined entity.
- (b) Greater efficiency in cash management of the amalgamated entity, and unfettered access to cash flow generated by the combined business which can be deployed more efficiently to fund organic and inorganic growth opportunities, to maximize shareholder value.
- (c) Improved organizational capability and leadership, arising from the pooling of human capital who have the diverse skills, talent and vast experience to compete successfully in an increasingly competitive industry.
- (d) Greater access by the amalgamated company to different market segments in the conduct of its business.
- (e) Cost savings are expected to flow from more focused operational efforts, rationalization, standardisation and simplification of business processes, and the elimination of duplication, and rationalization of administrative expenses.
- (f) Achieving economies of scale.

Consideration for the amalgamation of the Transferor Company under the Scheme:

In consideration for the amalgamation of the Transferor Company, the Transferee Company shall issue and allot its equity shares on proportionate basis to shareholders of the Transferor Company as on the Effective Date, in the manner given below:

"23 (Twenty Three) equity shares of the Transferee Company of the face value of Rs.10 (Rupees Ten Only) each fully paid up for every 100 (Hundred) equity shares of the Transferor Company of the face value of Rs.10/- (Rupees Ten Only) each fully paid up to the registered equity shareholders of the Transferor Company."

Further, upon the Scheme of Amalgamation becoming effective, all equity shares held by the Transferee Company in the share capital of the Transferor Company (held either directly or through its nominees) shall stand cancelled.

#### **LISTING**

The equity shares of the Transferor Company are not listed on any recognised stock exchanges. The equity shares of the Transferee Company are listed on BSE Limited ("BSE") and National Stock Exchange of India Limited ("NSE").

The equity shares of the Transferee Company, issued as consideration to the shareholders of the Transferor Company, are proposed to be listed on BSE and NSE.

Details of OFS by Promoter(s)/ Promoter Group/ Other Selling Shareholders (upto a maximum of 10 selling shareholders)								
Name	Туре	No of Shares offered/ Amount in ₹	₹ per	Name	Туре	No. of Shares offered/ Amount in ₹	WACA in ₹ per Equity	
	Not applicable							

P: Promoter; PG: Promoter Group; OSS: Other Selling shareholder; WACA: Weighted Average Cost of Acquisition shall be calculated on fully diluted basis

PRICE BAND, MINIMUM BID LOT & INDICATIVE TIMELINES					
Price Band*					
Minimum Bid Lot Size					
Bid/Offer Open On					
Bid/Closes Open On	Not applies blo				
Finalisation of Basis of Allotment	Not applicable				
Initiation of Refunds					
Credit of Equity Shares to Demat accounts of Allottees					
Commencement of trading of Equity Shares					

<sup>\*</sup>For details of *price band and basis of offer price*, please refer to price band advertisement and page xx of RHP- **Not applicable** 

принешене							
Details of WACA of all shares transacted over the trailing eighteen months from the date of RHP- Not							
	applicable						
Period	Cost of Acquisition		Range of acquisition price Lowest Price- Highest Price (in ₹)				
Trailing Eighteen Month from the date of RHP		Not applicable					

WACA: Weighted Average Cost of Acquisition shall be calculated on fully diluted basis for the trailing eighteen months from the date of RHP

RISKS IN RELATION TO THE FIRST OFFER
Not applicable

#### **GENERAL RISKS**

Investment in equity & equity-related securities involve a degree of risk and investors should not invest any funds in this Issue unless they can afford to take the risk of losing their investment. Investors are advised to read the risk factors carefully before taking an investment decision in this Issue. For taking an investment decision, investors must rely on their own examination of the Issuer and this Issue, including the risks involved. The Equity Shares have not been recommended or approved by the Securities and Exchange Board of India ("SEBI"), nor does, SEBI guarantee the accuracy or adequacy of the contents of the Scheme of Amalgamation or Abridged Prospectus.

**Transferor Company would be amalgamated with and into the Transferee Company.** Specified attention of the investors is invited to the section titled "Internal Risk Factors" on page 08 of this Abridged Prospectus.

#### **PROCEDURE**

The procedure with respect to public issue/ offer would not be applicable as this issue is only to the shareholders of the Transferor Company, pursuant to the Scheme of Amalgamation, without any cash consideration. Hence, the procedure with respect to a General Information Document is not applicable.

PRICE INFORMATION OF BRLM's*							
Issue Name	Name of   +/- % change in closing   +/- % change in closing   +/- % change in closing						
	Merchant	price, (+/- % change in	price, (+/- % change in	price, (+/- % change in			
	Banker closing benchmark)- closing benchmark)- closing benchmark)						
	30th calendar days 90th calendar days from 180t						
from listing Listing from listing							
Not applicable							

Name of Merchant Banker and contact details (telephone and email id) of each BRLM/ Merchant Banker	Kunvarji Finstock Private Limited SEBI Registration Number: INM000012564 Address: Kunvarji, B-Wing, Siddhivinayak Towers, Nr. D.A.V. School, Off. S. G. Road, Makarba, Ahmedabad-380051, Gujarat. Telephone Number: +91 7966669000 Email Id: info@kunvarji.com Website: www.kunvarji.com Contact Person: Mr. Atul Chokshi
	CIN: U65910GJ1986PTC008979
Name of Syndicate Members	Not applicable

In case of issues by Small and Medium Enterprises under Chapter IX, details of the market maker to be included - Not applicable

Name of Statutory Auditor	M/s. D. Kothary & Co. Address: 102 Ameya House, Near Azadnagar Metro Station, Adjacent to Standard Chartered Bank, Andheri (West), Mumbai – 400058, Maharashtra. Telephone Number: +91 22 6865 1155 Email Id: info@dkothary.com Website: www.dkothary.com Contact Person: CA Mehul Patel Membership No: 132650 Firm Registration No. 105335W
Name of Registrar to the Issue and contact details (telephone and email id)  Name of Credit Rating Agency and the rating or grading obtained, if any  Name of Debenture trustee, if any  Self-Certified Syndicate Banks  Non Syndicate Registered Brokers  Details regarding website address(es)/ link(s) from which the investor can obtain list of registrar to issue and share transfer agents, depository participants and stock brokers who can accept application from investor (as applicable)	Not applicable

	PROMOTERS OF THE ISSUER COMPANY				
Sr.	Sr. Name Individual/ Experience & Educational Qualification				
No.		Corporate			
1.	Mr. Kunal Narendra	Individual	Master of Science (Lancaster University, Lancaster, U.K.)		
	Gandhi Director of Company since 7th July 2014, and contributed to the				
			overseas business of the Company		

2.	Mrs. Nehal Narendra Gandhi	Individual	B.A., having experience of 25 years in Business Management, previously held Directorship in this Company and several other Companies.
3.	Late Mr. Nsarendra Ishwarlal Gandhi	Individual	B. Com, Industrialist, A well-known personality in the Pharma Industry, Winner of Udyog Ratna Award and "Girnar 'Award, Managing Director of the Company during the period from 1964 to 2019.
4.	Lyka Labs Limited (Promoter Group)	Corporate	The Transferee Company is engaged in the business of manufacturing and marketing of pharmaceutical products. The Transferee Company's equity shares are listed on BSE Limited and National Stock Exchange of India Limited.
5.	Enai Trading & Investment Pvt. Ltd. (Promoter Group)	Corporate	Enai Trading and Investment Private Limited is a private company, limited by shares, incorporated on 23 <sup>rd</sup> November, 1993 under the Companies Act, 1956. It is primarily in the business of investment in securities.

Details of promoter/s should not exceed 500 words while explaining their experience and educational qualifications

#### **BUSINESS OVERVIEW AND STRATEGY**

**Company Overview:** The Transferor Company was incorporated on December 04, 1992, as a private company under the Companies Act, 1956. The Transferor Company was converted into a public company on November 23, 1994.

**Product/Service Offering:** Marketing and Distribution of Generic Pharmaceutical Formulations pan India & across various segments

Revenue segmentation by product/service offering: NA

**Geographies Served: NA** 

Revenue segmentation by geographies: NA

**Key Performance Indicators:** The Transferor Company does not publish any key performance indicators other than financial information as stated in its audited financial statements.

Client Profile or Industries Served: Pharmaceuticals Industry

Revenue segmentation in terms of top 5/10 clients or Industries: NA

Intellectual Property, if any: Trade Mark/Brand

**Market Share: NA** 

Manufacturing plant, if any: NIL Employee Strength: 3 Employees

#### Note:

- 1) The quantitative statements shall be substantiated with Key Performance Indicators (KPIs) and other quantitative factors.
- 2) No qualitative statements shall be made which cannot be substantiated with KPIs.
- 3) Information provided in the table should not exceed 1000 words.

	BOARD OF DIRECTORS					
Sr.	Sr. Name Designation Experience & Educational Other Directorships					
No.		(Independent/				
	Whole Time/					
		Executive/				
		Nominee)				
1.	Yogesh	Chairman	Commerce Graduate, having more	Lyka Labs Limited		
	Babulal Shah		than 41 years of experience in the			

	(DIN: 06396150)		field of Accounts, Finance and Taxation.	2. Hiralaxmi Business Finance Private Limited
2.	Narendra Chimanlal Rathod (DIN: 09719860)	Director	MBA in Finance, having more than 25 years of experience in the field of Accounts and Finance.	Lyka Generics Limited     Enai Trading And Investment     Private Limited     Hiralaxmi Business Finance     Private Limited
3.	Dhara Pratik Shah (DIN: 07530998)	Director	B. Com, LLB and CS, having a professional experience in Corporate Laws and Corporate Governance.	Lyka BDR International     Limited     Lyka Labs Limited

# OBJECTS OF THE ISSUE Not applicable

Details and reasons for non-deployment or delay in deployment of proceeds or changes in utilization of issue proceeds of past public issues / rights issue, if any, of the Transferor Company in the preceding 10 years - Not applicable

Name of monitoring agency, if any - Not applicable

Terms of Issuance of Convertible Security, if any

Convertible securities being offered by the Company	
Face Value / Issue Price per Convertible securities	
Issue Size	
Interest on Convertible Securities	Not applicable
Conversion Period of Convertible Securities	Not applicable
Conversion Price for Convertible Securities	
Conversion Date for Convertible Securities	
Details of Security created for CCD	

	SHAREHOLDING PATTERN						
Sr.	Sr. Particular Pre Issue number of shares % Holding of Pre issue						
No.							
1.	Promoter and Promoter Group	63,19,316	85.45				
2.	Public	10,76,108	14.55				
	Total	73,95,424	100				

Number/amount of equity shares proposed to be sold by selling shareholders, if any- Not applicable

RESTATED AUDITED FINANCIALS				
			(1	Rupees in Lakhs)
Particular	Latest Stub period 30.06.2023	For F.Y. ended 31.03.2023	For F.Y. ended 31.03.2022	For F.Y. ended 31.03.2021
Total Income from Operations (Net) <sup>1</sup>	45.00	524.11	1866.01	1266.50
Net Profit/(loss) Before Tax and Extraordinary Items <sup>2</sup>	26.11	(33.67)	93.47	48.94
Net Profit/(loss) After Tax and Extraordinary Items	14.18	(16.74)	64.82	73.06
Equity Share Capital	739.54	739.54	739.54	739.54
Reserves & Surplus	(272.87)	(287.05)	(272.60)	(337.23)
Net Worth	466.67	452.49	466.94	402.31

Basic earnings per Share <sup>3</sup> (Rs.)	0.19	(2.26)	0.88	0.99
Diluted earnings per Share <sup>3</sup> (Rs.)	0.19	(2.26)	0.88	0.99
Return on Net Worth <sup>4</sup> (%)	3.03	(3.70)	13.88	18.16
Net Assets Value Per Share <sup>5</sup> (Rs.)	0.631	0.612	0.631	0.544

Note A - Transferor Company is not required to prepare the consolidated financial statements for the year ended March 31, 2023. We have provided the information basis standalone financial statement for the year ended March 31, 2023 (approved by the Board of Directors of the Transferor Company but are yet to be adopted by the shareholders of the Transferor Company).

#### INTERNAL RISK FACTORS

- 1. The implementation of the Scheme is subject to receipt of various approvals, including approval from shareholders and creditors of the Transferor Company, regulatory authorities and the NCLT. In the event that these approvals are not received, the Transferor Company may not be able to effect the Scheme and commence business operations.
- 2. The Transferor Company's performance and growth are dependent on the performance of the Indian and global economy, which in turn, depends on various external factors. Any downturn in the macroeconomic environment in India could affect the business, prospects, financial condition, results of operations and cash flows of the Transferor Company.
- 3. Post-effectiveness of the Scheme, the Transferee Company intends to operate in the pharmaceutical and consumer healthcare sector which is intensely competitive with numerous major competing. Such competitors may succeed in developing products that are cheaper, popular or more efficient than the products of the Transferee Company, thus adversely affecting the profitability and business of the Transferee Company.

In past few years, the Government of India has made frequent changes in regulations covering drug pricing, trade margins and other laws which impact us. Any adverse changes in government policies with respect to pricing or trade margins with respect to our products may impact our performance.

#### SUMMARY OF OUTSTANDING LITIGATIONS, CLAIMS AND REGULATORY ACTION

A. Total number of outstanding litigations against the Transferor Company and amount involved

Name of Entity	Criminal Proceedings	Tax Proceedings	Statutory or Regulatory Proceedings	Disciplinary actions by the SEBI or Stock Exchanges against our Promoters		Aggregat e amount involved (Rs in crores)
Transferor Company						
By the Transferor Company	Summons Case SS/2480/2014 M/S. Lyka Export Ltd. Vs. Arvind Bansal	NIL	NIL	NIL	Arbpl/18683/ 2023 M/S. Lyka Export Ltd.	

<sup>&</sup>lt;sup>1</sup>Total income from operations (Net) excludes the amount of other income as mentioned in the financial statements of the Transferor Company.

<sup>&</sup>lt;sup>2</sup>Profit before tax and extraordinary items includes the amount of exceptional items.

<sup>&</sup>lt;sup>3</sup>Basic and Diluted earnings per share are calculated after considering the exceptional items.

<sup>&</sup>lt;sup>4</sup>Return on net worth % has been calculated by applying the following formula: Net Profit/ (Loss) after tax and extraordinary items divided by Net worth and multiplied by 100.

<sup>&</sup>lt;sup>5</sup>Net asset value per share has been calculated by applying the following formula: sum of the balance of Equity Share Capital & Reserves and Surplus divided by number of outstanding equity shares.

	(Amount Rs.				Vs.	
	1,32,610/-)				M/S. Cadiz	
					Life Science	
					(Amount	
					Claim Rs.	
					1,62,99,201/-)	
Against the	Nil	Nil	Nil	Nil	Nil	Nil
Transferor						
Company						
Directors						
By our	Nil	Nil	Nil	Nil	Nil	Nil
Directors						
Against the	Nil	Nil	Nil	Nil	Nil	Nil
Directors						
Promoters						
By Promoters	Nil	Nil	Nil	Nil	Nil	Nil
Against	Nil	Nil	Nil	Nil	Nil	Nil
Promoters						
Subsidiaries						
By	Nil	Nil	Nil	Nil	Nil	Nil
Subsidiaries						
Against	Nil	Nil	Nil	Nil	Nil	Nil
Subsidiaries						

- B. Brief details of top 5 material outstanding litigations against the Transferor Company and amount involved: NIL
- C. Regulatory Action, if any disciplinary action taken by SEBI or stock exchanges against the Promoters in last 5 financial years including outstanding action, if any (200 300 words limit in total): N.A.
- D. Brief details of outstanding criminal proceedings against Promoters (200 300-word limit in total): NIL

## ANY OTHER IMPORTANT INFORMATION AS PER ISSUER COMPANY NIL

#### DECLARATION BY THE TRANSFEROR COMPANY

We hereby declare that all relevant provisions of the Companies Act, 1956, the Companies Act, 2013 and the guidelines/regulations issued by the Government of India or the guidelines/regulations issued by the Securities and Exchange Board of India, established under Section 3 of the Securities and Exchange Board of India Act, 1992, as the case may be have been complied with and no statement made in the Abridged Prospectus is contrary to the provisions of the Companies Act, 1956, the Companies Act, 2013, the Securities and Exchange Board of India Act, 1992 or rules made or guidelines or regulation issued there under, as the case may be. We further certify that all statements in the Abridged Prospectus are true and correct.

#### For Lyka Exports Limited

Sd/-

Yogesh B. Shah Chairman

DIN: 06396150

Mumbai; 16<sup>th</sup> January 2024.